Transporter vans



Panel vans
Great for tools and cargo

Kombis
Take your crew, too

Chassis cabs
More versatility for your load



Whatever you need, there's a Transporter for you



THE TRANSPORTER is the perfect starting point for whatever your business requires. The spacious panel van is great for hauling heavy loads while the kombi lets you carry six people and cargo in comfort. If you need to carry more (or want a conversion) the Transporter chassis is available as a versatile single- or double-cab.

Volkswagen's range of advanced 2.0-litre TDI diesel engines – with the option of BlueMotion Technology for even greater efficiency - are incredibly economical, helping you to save money in the long run. And they have a great three-year warranty and support package.

You can also customise your van with cost-effective trimlines and an extensive range of factory-fit options. All you've got to do is decide what's right for you.







Transporter kombi



Transporter chassis: single-cab, double-cab and dropside











Contents

All your van-buying questions answered

What's it like to drive?



What engines are available?



Which model is right for me?



What trims and editions can I get? >P18



How much will my van cost?



What options can I add?

What support

can I expect?



What are the key facts and figures?





0800 717 131

www.volkswagen-vans.co.uk

Volkswagen Transporter 5

Transporter

Delivering the goods. It's what we've always done...

Today's much-loved Volkswagen vans are only the latest step in a 60-year journey that started with one clever idea

ack in 1947, Dutch importer Ben Pon spotted workers at Volkswagen's Wolfsburg factory using a strippeddown Beetle to move parts and machinery around. Inspired, he sketched the platform for a versatile commercial vehicle that could be adapted to a wealth of uses. From this, the Transporter was born, and the van world has never looked back.

Today, Volkswagen vans are more popular than ever, with a diverse model range – from the compact Caddy, through sturdy Crafter panel vans and dropsides to the Caravelle passenger carrier and the Amarok pick-up.

They're as versatile and dependable as Volkswagens have always been, but now they're more spacious, more comfortable, easier to drive and more fuel-efficient than ever. They're backed up by a Van Centre network that's ready to solve any problem you may have, too.

Getting the job done efficiently and reliably has been at Volkswagen's heart for the past 60 years. It's a reputation for rugged reliability that has endured over the decades. And that's why you can count on us to deliver a vehicle that works for you, today.





Everyday driving made effortless

Getting the Transporter from job to job is a breeze – especially with the addition of optional DSG and 4MOTION® four-wheel drive

he Transporter's powerful and efficient 2.0-litre TDI engines provide plenty of power for heavy loads, while compact, city-friendly dimensions give the Transporter the sort of car-like driving feel that makes delivering the goods easy. In fact, a short-wheelbase Transporter is only slightly longer than a family saloon, making it easy to park - especially when you add optional parking sensors.

Geared up for easy shifts

All Transporters come with either a five- or six-speed manual gearbox, with an easy-to-reach, dash-mounted gear lever. You can also opt for the convenience of our seven-speed automatic Direct Shift Gearbox (DSG).

Add some off-road ability

If you'll be driving off-road where more traction is required, consider choosing optional 4MOTION®. The system delivers true all-wheel-drive performance when needed, but - under normal conditions - it reverts to driving only the front wheels to ensure maximum fuel economy.

Safety comes as standard

The Transporter is packed with technology that helps keep you - and your goods - safe on the road. Volkswagen's advanced ESP (Electronic Stabilisation Programme) works with ABS (Anti-lock Braking System), EBD (Electronic Brakeforce Distribution) and TCS (Traction Control System) to improve safety and control, while Hill Hold Assist makes hill starts a doddle. All these features are fitted as standard on every Transporter and work without you having to lift a finger.



Driving on muddy building sites or where more traction is needed? Consider adding optional 4MOTION®





Direct Shift Gearbox (DSG)

Our seven-speed, Direct Shift Gearbox (DSG) is great for city driving. It can be used either as a fully automatic gearbox or as a quick-shift manual – just nudge the gear lever forwards or backwards to change gear up or down.

4 MOTION

4MOTION® is an all-wheel-drive system that helps you to maintain optimum grip, especially in slippery conditions. If one wheel loses traction, 4MOTION® reacts in milliseconds and sends more power to the wheels that have the most grip.

Comfortable and convenient

Spacious, versatile and packed with features, the Transporter's cab is a great place to keep your business working

hether you're doing motorway miles or door-to-door deliveries, you probably spend more time in your van than you do on your sofa, so it has to be comfortable. You also want to stay in touch with colleagues and customers to keep your business working. That's why we've designed the cab with both comfort and work in mind.

The perfect fit for you

Ergonomically designed seats give terrific support and have height, lumbar, reach and rake adjustment, while the steering column has height and rake adjustment to ensure your driving position is personalised. Remote central locking, and electric front windows and door mirrors also come as standard for added convenience.

Stay in touch on the move

Your clients want to be able to reach you all the time. That's why we offer optional Bluetooth® connectivity, allowing you to connect your phone and speak to people when you're on the move. A selection of high-quality audio and satellite-navigation systems will also keep you entertained and on the right road, wherever you are.



Electric front windows and electrically adjustable mirrors are fitted as standard

Iltra-clear dashboard

All the controls are easy to use, so you stay focused on the road. A gearshift indicator helps you change gear at the most economical moments.

Confy seats

Our ergonomically designed seats offer terrific support. Different seat packages let you choose a layout that's perfect for you and your passengers.



Cool and comfortable

Heat-reflective glass keeps things cool, even in the summer. Add Climatronic air-conditioning to give you even greater temperature control through the seasons.

Entertainment and sat-nav to suit you

Want to play MP3s, listen to DAB radio, watch a DVD when you're at rest, or add Europe-wide sat-nav? We've got the kit for you in our options section.

Three-spoke steering wheel

The three-spoke steering wheel is comfortable and easy to use at all times. An optional Bluetooth® kit and multi-function steering wheel let you control your phone and audio system with ease.



Plenty of places to store your stuff

WORKING VEHICLES don't just carry the load in the rear – their cabs also carry all the clutter that fills your working day. That means invoices, drinks, laptops and more. You'll find lots of clever storage spaces in every Transporter – a shelf in the roof, huge door pockets, a large area under the passenger seats and an optional fold-down tray on the passenger seat.







Intelligent power to drive you on

The Transporter's advanced 2.0-litre TDI engines are strong enough to get the job done, while keeping fuel bills to a minimum

uel is likely to be your van's biggest running cost nowadays, and a big burden on your business. That's why we've taken our years of experience developing advanced turbodiesel (TDI) technology and applied it to the Transporter's 2.0-litre TDI engine range. As a result, they now offer more power and use less fuel than ever before - up to 20% less, in fact.

Versatile engine choices

The Transporter's engine range starts with an 84PS 2.0-litre TDI that returns our best fuel efficiency, and goes all the way to the range-topping 180PS twin-turbo 2.0-litre BiTDI that has plenty of power and torque for heavy loads.

Go even greener

If you want to save even more fuel and cut emissions even further, you can always add BlueMotion Technology, or go for the ultra-efficient BlueMotion model. Turn the page to learn more about how BlueMotion Technology works.



Tips to save you even more fuel

Add a sat-nav

A sat-nav can plot shorter routes and prevent wrong turns – some can even help you navigate around traffic jams. It all helps to cut fuel consumption.

Driver training

Training can teach you to drive more economically and safely. Ask the Freight Transport Association (www.fta.co.uk) for details.

Check your tyre pressures

Up to 20% of fuel consumption comes from the tyres' rolling resistance. It's even more if your tyres are underinflated, so check them regularly.

Use your gearshift indicator

A gearshift indicator is fitted to all Transporters. It helps you change gear at the most efficient times.

10 Volkswagen Transporter Volkswagen Transporter 11

Engines

More miles, less impact

BlueMotion Technology reduces your van's fuel usage and CO₂ emissions. It's now available for most models in the Transporter range

f you want to take the fuel efficiency of your

Volkswagen Transporter to a whole new level – and
cut emissions even further – you can always add
BlueMotion Technology to your engine choice.

The power of technology

BlueMotion Technology is a combination of energy-saving solutions – start/stop, low-rolling-resistance tyres, energy recuperation and cruise control – that you can add to many vehicles in the Transporter range. Working together, they reduce ${\rm CO_2}$ emissions and improve fuel economy. Over the life of your van, that could lead to a significantly lower whole-life running cost, as well as lots of time saved at the pumps.



Another benefit of BlueMotion Technology is that the savings come without compromising the way you work. You can still add trimlines – such as the Trendline or Highline – to vans that have been fitted with BlueMotion Technology, as well as most factory-fit options. Your Van Centre will help you choose the best specification for your needs.





Cruise control

By keeping your
vehicle at a constant
speed, cruise control saves
fuel that would normally
be wasted when your
speed fluctuates. It's
especially useful when
you're driving for long
stretches, because it stops
your speed creeping
up unintentionally and
reduces driver stress.

Low-rollingresistance tyres

Fitting tyres with
low rolling resistance
means that the engine
doesn't have to work
as hard to get your
van moving – or
keep it moving.
It all helps to
save fuel
and reduce

carbon emissions.



How BlueMotion Technology works to lower your fuel bills and CO₂ emissions

BlueMotion Technology is available as an engine option on most Transporter panel vans and kombis, and is made up of four elements. Together, they make significant cuts in fuel consumption and CO_2 emissions, which keeps money in your pocket and reduces the impact on the world around us.



Start/stop

Start/stop allows you to save fuel at traffic lights. When you stop, put your van in neutral, release the clutch and the engine automatically switches off, saving fuel and reducing emissions. When you're ready to go, depress the clutch and the engine starts up again.

Regenerative braking

When braking, energy during deceleration is wasted. Our energy recuperation system uses some of that momentum to turn the alternator and charge the battery. If the battery is well-charged, the engine has to do less work turning the alternator to keep it topped up. This cuts fuel use and emissions.

Models

Pick your perfect van, add a trim or choose a special model

Transporter panel van

All the space you'll need

When shifting large loads, you'll need a van with a large cargo bay and easy access. In which case, the Transporter panel van is your perfect match

he Transporter panel van comes with lots of options to make delivering your cargo as easy and efficient as possible. A choice of two wheelbases lets you load items up to to 2.97m long, while optional roof packs can increase the load height to 1.94m and bring the load volume up to an impressive 9.3m³.

Easy to load

With a low floor height of 566mm, getting cargo in and out is a breeze. You can also secure your load with up to eight lashing rings. The panel van comes with a passenger-side sliding door fitted as standard, but adding an optional second sliding door lets you access your cargo on whichever side of the road you park. Panel vans come with unglazed rear doors as standard, but you can choose to add a variety of factory-fitted rear door options, including tailgates or doors with 250-degree hinges, which fold completely out of the way for easy loading and unloading.

Configured to your needs

We know that personalising your cargo bay helps you to get even more from your vehicle. So, whether you're after roof bars, towing attachments or plylining to keep your van's interior looking good, we've got a range of factory-fitted options that are designed to last.



Sizing your load

You can easily fit two
0.8m x 1.2m Euro pallets
into a short-wheelbase
Transporter. The longwheelbase model can take
three with room to spare



With a floor height of 566mm and a load length of 2.97m, getting cargo in and out of the Transporter panel van is easy

Transporter kombi

The best of both worlds

Want to carry your crew, while still shifting plenty of stuff? With three extra seats in the rear and loads of cargo space, the Transporter kombi can do both with ease

ometimes work isn't just about shifting cargo or tools. You may have to take crew to a job, too, and moving them in separate vehicles costs money. Enter the Transporter kombi – a truly versatile way to move up to six people and goods in one swift move.

Same great cargo versatility

The Transporter kombi comes in the same versatile configurations as the panel van. That means short and long wheelbases for loads up to 2.97m in length, with optional roof packs that can increase the interior height to 1.92m and bring the total load volume up to 9.3m³. You can also add a second sliding door to the standard passenger-side door, or a rear tailgate or twin rear doors with 250-degree hinges for ease of loading. In fact, you can customise the Transporter kombi in all the same ways as you can with a panel van.

Seating that works for you

All Transporter kombis come with a driver's seat, single passenger seat and three-seat rear bench as standard For extra versatility, the rear bench folds down, increasing the load area to almost that of a panel van. There are also optional seat packs - for example, swivelling front seats that let you and a passenger turn to face those in the rear.





Sizing your load

An average washing machine will occupy about 0.25m³ of your Transporter kombi's load volume and weighs about 70kg



hen what you need to carry won't fit in a panel van, or if you need to configure the load area to your specific needs, the Transporter chassis offers a range of options. It's available as either a single cab that seats up to three people or a double cab that seats up to six.

Dropsides that do the job

When it comes to creating your perfect heavy-duty Transporter, you've got two options. You could pick a Transporter chassis fitted with our off-the-shelf, rugged alloy dropside body. Or, if you're after something specific, your local Van Centre can point you in the direction of a Volkswagen Commercial Vehicles-approved converter, who can provide a solution that'll fit your requirements.

• To find out more about converting a Transporter chassis, visit www.volkswaaen-vans.co.uk/conversions.contact your local Van Centre, or call us on 0800 717131



dropside or a load area that can be customised to your specific needs

Trimlines

Even more features for your van, for one great price

More features, better value

Startline, Trendline and Highline: add options to your van in an easy, cost-effective way

rimlines combine our most popular factory-fit options in one easy-fit pack, for one value-added price. This means that choosing a trimline is more cost-effective than buying the same options separately. The result: a feature-packed van that delivers more for your business ever day, with better resale value in the long-term.

The range of Transporter trimlines begins with the already well-equipped Startline. You can add more comfort and convenience by upgrading to Trendline, while Highline is our most feature-packed trimline, offering excellent value for money at an affordable price.

You can add trimlines to any Transporter panel van or kombi and combine them with BlueMotion Technology to save even more with Volkswagen's most fuel-efficient engines yet. And, if you want to add more options, feel free. Your Van Centre can help you pick what's right for you.



bumpers, door handles and door mirrors,

a premium dashboard, comfort pack and driver's armrest increase the luxury feel.

Rear parking sensors help you get into tight spaces with ease, while an RCD 310 CD/radio with aux-in for external devices makes journeys even more enjoyable.

Bluetooth® phone connectivity means the road gets your undivided attention.

All the features of the Trendline and more. The Highline's 16" Colmar alloy wheels (17" Thunder on 180PS models) look the business, and Climatronic air-conditioning and a leather-covered steering wheel make the cab look, and feel, cool. Front fog lights show you the way ahead, while a Thatcham Category alarm and immobiliser give you peace o mind when you're away from your van.



18 Volkswagen Transporter Volkswagen Transporter 19

BlueMotion

Take fuel economy to a new level with our most efficient Transporter

Paint options

The Transporter BlueMotion is available in every paint colour in the Transporter range, as well as Olympian Blue (seen here).

Plenty of options

The Transporter BlueMotion has almost the same extensive range of options as the rest of the Transporter range, letting you customise your van. A few are limited because of the BlueMotion model's ultra-efficient design, but your Van Centre can help you pick the best solutions.

Same great load space

The Transporter BlueMotion is as user-friendly as any other Transporter. Its short wheelbase is great for city driving, yet it can still carry up to 871kg and loads as long as 2.57m.

Blue Motion technologies

The Transporter BlueMotion contains all our BlueMotion technologies: start/stop, energy recuperation, low-rolling-resistance tyres and cruise control.

Improved economy

The 2.0-litre TDI engine brings fuel economy of 48.7mpg (combined) and CO₂ emissions of 153g/km. Yet with 114PS, it still has plenty of power.



The Transporter BlueMotion is a unique model offering the very best fuel economy in the Transporter range

he Transporter BlueMotion panel van is a true hero of the Volkswagen Commercial Vehicle range. As well as using all BlueMotion

Technologies, every aspect of its specification has been optimised to reduce weight and improve aerodynamics.

That means you benefit from impressive fuel-efficiency figures of 48.7mpg (combined) – 11 mpg better than a standard Transporter – and CO₂ emissions of 153g/km.



Sportline

Mark yourself out from the pack with our most stylish Transporter

A sporty ride

18" Sportline five-spoke alloy wheels – available in silver or black – give the Sportline a dynamic look.

Up to the task

The Sportline retains all the practicality you'd expect in any Transporter – 6.7m³ of load space and a 1,259kg payload. The kombi version seats up to five people, and long- and short-wheelbase variants widen your choice further.

Powerful and efficient

The Sportline uses the Transporter's top-of-the-range 2.0-litre BiTDI twin-turbo diesel engine. With 180PS and 400Nm of torque, it has enough power for any job, while remaining refined and economical.

It's the business

Make a real impression with the top-of-the-range Transporter Sportline – it's stunning inside and out

he Transporter Sportline lifts Volkswagen's best-seller into a bold new business class. Available as a panel van or a kombi, the Sportline features all the versatility you'd expect, but its remarkable performance and sleek styling will turn heads and confirm to your customers that they're dealing with discerning tradespeople. We know, because What Van? picked the Sportline as 'Editor's Choice' in its 2012 awards.

The style is in the details

The Transporter Sportline can be a subtle promoter of your business. Sportline logos and chrome detailing highlight a sophisticated cab and front end, while darkened light clusters and polished-steel side bars create a striking appearance.



The Sportline's stylish cabin features two-tone leather upholstery, front floor mats with a Sportline logo, and leather covers for the steering wheel and gearknob. There's a driver's-seat armrest and air-conditioning, too.

Luxury office on the move



Entertained

and in-touch

The Sportline's Kenwood Multimedia

System has a 7" colour touch-screen and

full European satellite-navigation with

real-time traffic info. There are also

connections for Bluetooth® mobile

phones and other external devices.

Features

One simple path to your ideal Transporter

How to choose your perfect Transporter panel van

- p26 Pick a Startline model/engine
- p28 Add Trendline or Highline to get our top options at one value-added price
- p30 Add BlueMotion Technology for even greater fuel savings
- p31 Choose the BlueMotion model for the best fuel economy
- p32 Pick the exclusive Sportline model for the ultimate style
- p48 Choose any extra factory-fit options you want

Transporter panel van: Startline features



Startline

Exterior

80-litre lockable fuel tank

Black wheel centre cap

Door mirrors, electrically heated and adjustable

Galvanised steel body

Grey bumpers

Heat-reflective alass

180° unglazed rear wing doors

Steel wheels:

16" x 6.5J (84PS, 102PS, 114PS and 140PS models) 17" x 7J (180PS models)

205/65 R16 on 84PS, 102PS and 140PS models 215/65 R16 with low rolling resistance on BlueMotion and BlueMotion Technology models 235/55 R17 on 180PS models

215/60 R17 all-weather on T32 180PS models Full-size spare wheel

Tool kit and jack

Cab area:

12V socket

Electric front windows

Digital clock

Driver's seat with height, lumbar, reach

and rake adjustment

Dual passenger seat with storage box Interior light

Manually controlled heating system with dust and pollen filter, and air recirculation

Austin cloth upholstery

RCD 210 radio/single CD player with two speakers

Rev counter

Rubber floor covering

Lockable glove compartment

Storage net on lower dash passenger side Gear shift indicator

Cargo area:

Two door-activated interior lights (three with optional high roof)

Half-height load sidelining in hardboard

Interior entry step

Interior roof trim in painted hardboard (low roof only)

Load-lashing rings

(six for short-wheelbase, eight for long-wheelbase)

Rear-door interior release lever

Sheet steel flooring

Sliding passenger-side door

Thatcham Category 2 approved immobiliser

and two remote folding keys

Electronic Differential Lock (EDL)

Anti-lock Braking System (ABS)

Electronic Brakeforce Distribution (EBD)

Traction Control System (TCS)

afety and security

Driver and front passenger (with deactivation) airbags

Height-adjustable head restraints

Height- and rake-adjustable steering column

Remote central locking with interior locking

Electronic Stabilisation Programme (ESP)

Hill Hold Assist



Sliding passenger-side door

The Transporter panel van has a passenger-side sliding door fitted as standard. You can replace this with a driver-side door as a factory-fit option at no cost. Or, add a driver-side door so you can load the vehicle from either side.



RCD 210 radio/CD player

The RCD 210 includes an AM/FM radio and MP3 file-compatible CD player, and comes with two 20W speakers in the cab. You can choose to upgrade your audio – or add phone connectivity or a sat-nay – in our factory-fit options section.



In-cab storage solutions

Vans don't just carry load in the rear – the cab carries the clutter that fills your working day, too. Luckily, there are lots of clever storage solutions in the Transporter, including a large area under the dual passenger bench.



Rear wing doors

The Transporter panel van comes with unglazed rear wing doors fitted as standard. You can replace these with glazed wing doors, either a glazed or unglazed tailgate, or 250° butterfly doors that offer even greater access.



Electrically adjustable door mirrors and front windows

Every Transporter panel van comes fitted with electrically heated and adjustable door mirrors. as well as electric front windows.



Safety features: as standard

The Transporter comes with a driver and front passenger airbag, as well Electronic Stabilisation Programme (ESP), Anti-lock Braking System (ABS) and Electronic Brakeforce Distribution (EBD). Hill Hold Assist for easy hill starts is also fitted.



Cargo area

step and two door-activated interior lights.



The rear of the Transporter panel van is equipped

with features to make work easy. There's an entry half-height load sidelining, roof trim to protect your vehicle, and up to eight load-lashing rings.





Transporter panel van: Startline prices



		Basic	Total		cluding OTR*
Model	Engine/transmission	(ex VAT)	(inc VAT)	(ex VAT)	(inc VAT)
Transporte	r panel van				
Short wheel	base				
T26	2.0TDI 84PS	£17,400.00	£20,880.00	£18,260.00	£21,857.00
	2.0TDI 102PS***	£18,165.00	£21,798.00	£19,025.00	£22,775.00
	2.0TDI 114PS**	£18,805.00	£22,566.00	£19,665.00	£23,543.00
T28	2.0TDI 84PS	£17,770.00	£21,324.00	£18,630.00	£22,301.00
	2.0TDI 102PS***	£18,535.00	£22,242.00	£19,395.00	£23,219.00
	2.0TDI 114PS**	£19,175.00	£23,010.00	£20,035.00	£23,987.00
	2.0TDI 140PS	£20,150.00	£24,180.00	£21,010.00	£25,157.00
	2.0TDI 140PS DSG	£21,730.00	£26,076.00	£22,590.00	£27,053.00
	2.0TDI 140PS 4MOTION®	£22,380.00	£26,856.00	£23,240.00	£27,833.00
	2.0BiTDI 180PS	£21,850.00	£26,220.00	£22,710.00	£27,197.00
	2.0BiTDI 180PS DSG	£23,430.00	£28,116.00	£24,290.00	£29,093.00
	2.0BiTDI 180PS 4MOTION®	£24,080.00	£28,896.00	£24,940.00	£29,873.00
	2.0Bitdi 180PS DSG 4MOTION®	£25,660.00	£30,792.00	£26,520.00	£31,769.00
T30	2.0TDI 84PS	£18,140.00	£21,768.00	£19,000.00	£22,745.00
	2.0TDI 102PS***	£18,905.00	£22,686.00	£19,765.00	£23,663.00
	2.0TDI 114PS**	£19,545.00	£23,454.00	£20,405.00	£24,431.00
	2.0TDI 140PS	£20,520.00	£24,624.00	£21,380.00	£25,601.00
	2.0TDI 140PS DSG	£22,100.00	£26,520.00	£22,960.00	£27,497.00
	2.0TDI 140PS 4MOTION®	£22,750.00	£27,300.00	£23,610.00	£28,277.00
	2.0BiTDI 180PS	£22,220.00	£26,664.00	£23,080.00	£27,641.00
	2.0BiTDI 180PS DSG	£23,800.00	£28,560.00	£24,660.00	£29,537.00
	2.0BiTDI 180PS 4MOTION®	£24,450.00	£29,340.00	£25,310.00	£30,317.00
	2.0Bitdi 180PS DSG 4MOTION®	£26,030.00	£31,236.00	£26,890.00	£32,213.00
T32	2.0TDI 102PS***	£19,275.00	£23,130.00	£20,135.00	£24,107.00
	2.0TDI 114PS**	£19,915.00	£23,898.00	£20,775.00	£24,875.00
	2.0TDI 140PS	£20,890.00	£25,068.00	£21,750.00	£26,045.00
	2.0TDI 140PS DSG	£22,470.00	£26,964.00	£23,330.00	£27,941.00
	2.0TDI 140PS 4MOTION®	£23,120.00	£27,744.00	£23,980.00	£28,721.00
	2.0BiTDI 180PS	£22,590.00	£27,108.00	£23,450.00	£28,085.00
	2.0BiTDI 180PS DSG	£24,170.00	£29,004.00	£25,030.00	£29,981.00
	2.0BiTDI 180PS 4MOTION®	£24,820.00	£29,784.00	£25,680.00	£30,761.00
	2.0Bitdi 180PS DSG 4MOTION®	£26,400.00	£31,680.00	£27,260.00	£32,657.00

Model	Engine/transmission	Basic (ex VAT)	Total (inc VAT)	Total RRP ind (ex VAT)	luding OTR* (inc VAT)
Transporte	r panel van				
Long wheel	base				
T28	2.0TDI 84PS	£18,470.00	£22,164.00	£19,330.00	£23,141.00
	2.0TDI 102PS***	£19,235.00	£23,082.00	£20,095.00	£24,059.00
	2.0TDI 114PS**	£19,875.00	£23,850.00	£20,735.00	£24,827.00
	2.0TDI 140PS	£20,850.00	£25,020.00	£21,710.00	£25,997.00
	2.0TDI 140PS DSG	£22,430.00	£26,916.00	£23,290.00	£27,893.00
	2.0TDI 140PS 4MOTION®	£23,080.00	£27,696.00	£23,940.00	£28,673.00
	2.0BiTDI 180PS	£22,550.00	£27,060.00	£23,410.00	£28,037.00
	2.0BiTDI 180PS DSG	£24,130.00	£28,956.00	£24,990.00	£29,933.00
	2.0Bitdi 180PS 4MOTION®	£24,780.00	£29,736.00	£25,640.00	£30,713.00
	2.0Bitdl 180PS DSG 4MOTION®	£26,360.00	£31,632.00	£27,220.00	£32,609.00
T30	2.0TDI 84PS	£18,840.00	£22,608.00	£19,700.00	£23,585.00
	2.0TDI 102PS***	£19,605.00	£23,526.00	£20,465.00	£24,503.00
	2.0TDI 114PS**	£20,245.00	£24,294.00	£21,105.00	£25,271.00
	2.0TDI 140PS	£21,220.00	£25,464.00	£22,080.00	£26,441.00
	2.0TDI 140PS DSG	£22,800.00	£27,360.00	£23,660.00	£28,337.00
	2.0TDI 140PS 4MOTION®	£23,450.00	£28,140.00	£24,310.00	£29,117.00
	2.0BiTDI 180PS	£22,920.00	£27,504.00	£23,780.00	£28,481.00
	2.0BiTDI 180PS DSG	£24,500.00	£29,400.00	£25,360.00	£30,377.00
	2.0Bitdi 180PS 4MOTION®	£25,150.00	£30,180.00	£26,010.00	£31,157.00
	2.0Bitdi 180PS DSG 4MOTION®	£26,730.00	£32,076.00	£27,590.00	£33,053.00
T32	2.0TDI 102PS***	£19,975.00	£23,970.00	£20,835.00	£24,947.00
	2.0TDI 114PS**	£20,615.00	£24,738.00	£21,475.00	£25,715.00
	2.0TDI 140PS	£21,590.00	£25,908.00	£22,450.00	£26,885.00
	2.0TDI 140PS DSG	£23,170.00	£27,804.00	£24,030.00	£28,781.00
	2.0TDI 140PS 4MOTION®	£23,820.00	£28,584.00	£24,680.00	£29,561.00
	2.0BiTDI 180PS	£23,290.00	£27,948.00	£24,150.00	£28,925.00
	2.0BiTDI 180PS DSG	£24,870.00	£29,844.00	£25,730.00	£30,821.00
	2.0Bitdi 180PS 4MOTION®	£25,520.00	£30,624.00	£26,380.00	£31,601.00
	2.0Bitdi 180PS DSG 4MOTION®	£27,100.00	£32,520.00	£27,960.00	£33,497.00

^{*} For full details of VED (Vehicle Excise Duty) bands and other costs included in the On The Road package, please ask your Van Centre.

Finance that makes buying a Volkswagen even more affordable

Our extensive range of finance packages can make driving a Volkswagen Transporter a reality. Ask your Van Centre for a Business Finance brochure and speak to us today – you may be surprised at how much you can afford.

Every Transporter has an 'On The Road' package that covers basic vehicle costs

On The Road (OTR) package			
First registration fee	£55.00		
Delivery to Van Centre	£565.00		
VAT	£117.00		
Vehicle Excise Duty (1 year)	£220.00		
Number plates	£20.00		
Basic OTR (ex VAT)	£860.00		
Total OTR price	£977.00		

*** BlueMotion Technology can be added to any model in the Transporter range except for those with a 102PS engine

26 Volkswagen Transporter Volkswagen Transporter 27

^{**} Includes BlueMotion Technology as standard.

For a full description of BlueMotion Technology and additional prices, see p30



Transporter panel van: Trendline and Highline



A selection of our most popular factory-fit options that you can add to the Startline specification. They come in one easy-fit pack for one value-added price, so you'll save money over buying them individually. You can also add BlueMotion Technology for even greater savings on your fuel bills



Body-coloured bumpers. mirrors and door handles

A great way to add extra style to your Transporter. The Trendline also includes special wheel trims for that finishing touch.



RCD 310 radio/CD with aux-in

Adds two extra speakers (four in total), an MP3 compatible CD player, an aux-in for external





Cruise control

By keeping your van at a constant speed for long stretches of your journey, cruise control saves fuel that would normally be wasted when your speed fluctuates.

Rear parking sensors

You can see a lot using the Transporter's large wing mirrors, but city obstacles such as bollards are often hidden from view. Parking sensors will help alert you to these hazards.

Also included in the Trendline trim

Cab area

Premium dashboard (includes platinum-grey centre console surround, rubber storage compartment trays and air vent controls)

Bluetooth® mobile phone connection. Includes trip computer with multi-function display

Tasamo cloth upholstery

Comfort pack (includes grab handle on A-pillars, sunglasses holder, driver and front-passenger seat side storage compartments, sun visors with vanity mirrors, two-tone horn, reading lights, dimmable dashboard illumination and additional noise-suppression measures)

Cargo area

Full-height steel bulkhead

Armrests for driver's seat

Upgrade any Transporter panel van from Startline to Trendline (except BlueMotion or Sportline models)

Trendline price (panel van)		
Basic (ex vat)	£1,200.00	
Total RRP (inc vat)	£1,440.00	

The savings you make (ex vat)				
What it's worth	£1,890.00			
What you pay	£1,200.00			
What you save	£690.00			

Includes all the Trendline elements (see page left), but adds even more style and functionality to the base specification. As with the Trendline, buying the options in one pack gives you better value than buying them separately. You can still add BlueMotion Technology, too



16" Colmar alloys

Set of four 6.5J x 16 alloys with 215/65 R16 tyres. Not compatible with 180PS engines or T32 models.



17" Thunder alloys (on 180PS)

Set of four 7J x 17 alloys with 235/55 R17 tyres (all-weather tyres when used with BlueMotion Technology). Not compatible with T32 models.



Leather-covered steering wheel, gearknob and gaiter

Add a luxurious feel to the interior of your Transporter panel van.



Climatic air-conditioning

Make sure that you and your passengers are always at the right temperature - warm on winter days, and cool in the heat of summer.



Front fog lights with cornering function

Get an even better view of the road ahead. particularly in low-light conditions. Also adds style to your van's front-end.

Also included in the Highline trim

Thatcham Category 1 approved alarm and immobiliser with tow-away, perimeter and interior cab protection

> Upgrade any Transporter panel van from Startline to Highline (except BlueMotion or Sportline models)

Highline price (panel van)	
Basic (ex vat)	£2,400.00
Total RRP (inc vat)	£2,880.00

e savings you make (ex v	vat)
at it's worth	£3,755.00
at you pay	£2,400.00
at you save	£1,355.00

28 Volkswagen Transporter Volkswagen Transporter 29



Transporter panel van: **BlueMotion Technology**



BlueMotion Technology

Technology that dramatically improves the fuel efficiency of your van and lowers its emissions, cutting your fuel bills and your impact on the environment. It can be added to any of the Transporter trimlines: Startline, Trendline and Highline



Start/stop

Start/stop helps you to save fuel in slow traffic and at traffic lights by cutting the engine.

When you're ready to get going again, the engine automatically restarts.



Low-rolling-resistance tyres

Tyres with low rolling resistance mean that the engine doesn't have to work as hard to get your van moving – or keep it moving. It all helps to save fuel and reduce your running costs and emissions.



Cruise control

By keeping your van at a constant speed for long stretches of road, cruise control saves fuel that would normally be wasted when your speed fluctuates.



Energy recuperation BlueMotion Technology badge

Energy recuperation uses momentum during
deceleration to turn the alternator and charge
the battery. That means the engine has to do
less work at other times.

By carrying the BlueMotion Technology badge,
you'll be showing that your business chooses
its vehicles to keep its impact on the environment
to a minimum.



Add the BlueMotion Technology price to the price of any Transporter panel van (except 102PS, BlueMotion or Sportline models)

BlueMotion Technology price		
Basic (ex VAT)	£335.00	
Total RRP (inc VAT)	£402.00	

Please note: The 114PS engine includes BlueMotion Technology as standard, and therefore incurs no additional charge.

Transporter BlueMotion panel van

A unique model with the best fuel economy in the Transporter range. It uses all the BlueMotion Technologies and a specification optimised to reduce weight and improve aerodynamics. The end result – a fuel efficiency of up to 48.7mpg (combined)



Model	Engine/transmission	Basic (ex VAT)	Total (inc VAT)	Total RRP incl (ex VAT)	uding OTR* (inc VAT)
Transporter	· BlueMotion panel van				
Short wheel	pase				
T27	2.0TDI 114PS BlueMotion	£19,245.00	£23,094.00	£20,105.00	£24,071.00

BLUEMOTION

BlueMotion panel van features

Everything on the Transporter panel van Startline and BlueMotion Technology, plus:

Tyre pressure monitor

Timo cloth upholstery

BlueMotion exterior badge



Tyre pressure monitor

A helpful feature that'll help you keep your tyres at the correct pressure – vital for safety, but also useful for ensuring improved fuel economy.



Timo cloth upholstery

Stylish, hard-wearing upholstery that ensures the interior will retain its good looks.



Transporter panel van: **Sportline**

Transporter Sportline panel van

The most stylish, feature-packed model in the Transporter range. The 180PS 2.0-litre TDI engine delivers plenty of power, while our most desirable and advanced factory-fit options – including some exclusive to this model – mark you and your van out from the pack



A dash of extra style

The exterior of the Transporter Sportline is packed with stylish highlights, including body-coloured bumpers, door handles and front and rear spoiler, as well as gloss black door mirrors, stainless-steel sidebars and chrome detailing.



Added interior comfort

Inside the cab, the Transporter Sportline adds even more style and comfort, courtesy of two-tone leather upholstery, front floor mats with a Sportline logo and a leather-covered steering wheel and gearknob.

There's a driver-seat armrest and advanced Climatic air-conditioning, too.



Exteri

18" Sportline five-spoke alloy wheels with 255/45 R18 103 tyres. Includes Tyre Mobility System. Available in Brilliant Silver or Bi-colour finish

Deep Black pearlescent or Reflex Silver metallic paint (Candy White with Gloss Black roof is available as an optional extra)

Body-coloured bumpers and door handles

Gloss black door mirror covers with Sportline logo

Front spoiler

Gloss black upper and lower front grille with chrome detailina

Headlights with interior chrome detailing

Darkened rear light clusters

Polished stainless-steel side bars

Tailgate without window

Rear roof spoiler

Sportline exterior badge

Interio

R18 103 Two-tone leather upholstery with Sportline logo illiant Front carpet floor mats with Sportline logo

Leather-covered steering wheel and gearknob

tallic paint
lable as an

Armrests on driver's seat

Climatic semi-automatic of

Climatic semi-automatic air-conditioning for cab

Kenwood DAB Multimedia System, with 7" colour touchscreen, full European Garmin satellite-navigation with real-time traffic information, built-in Bluetooth® phone connectivity. DAB radio and single CD with DVD playback. Full iPod or iPhone connectivity with an optional lead (please ask your Van Centre for full details)

Trip computer with multi-function display

Safety and security

Rear parking sensors

Front fog lights with cornering light function

Thatcham Category 1 – approved alarm and immobiliser with tow-away, perimeter and interior cab protection



Kenwood DAB Multimedia System

European sat-nav with integrated DAB radio, CD and DVD, as well as MP3 player and Bluetooth® phone connectivity – all controlled through the high-resolution 7" touch-screen.



18" Sportline alloys

18" Sportline five-spoke alloy wheels – available in Brilliant Silver (pictured left) or Bi-colour (above) – give the Transporter Sportline a dynamic look.

Model	Engine/transmission	Basic (ex VAT)	Total (inc VAT)	Total RRP ind (ex VAT)	cluding OTR*
	orter Sportline panel van				
Short w	heelbase				
T32	2.0BiTDI 180PS Sportline	£29,460.00	£35,352.00	£30,320.00	£36,329.00
	2.0BiTDI 180PS Sportline DSG	£31,040.00	£37,248.00	£31,900.00	£38,225.00
Long wl	heelbase				
T32	2.0BiTDI 180PS Sportline	£30,160.00	£36,192.00	£31,020.00	£37,169.00
	2.0BiTDI 180PS Sportline DSG	£31,740.00	£38,088.00	£32,600.00	£39,065.00



Transporter kombi: Startline features



Ext	

80-litre lockable fuel tank

Black wheel centre caps

Door mirrors, electrically heated and adjustable

Front and rear towing eyes

Grev bumpers

Heat-reflective glass

Steel wheels:

16" x 6.5J (84PS, 102PS, 114PS and 140PS models) 17" x 7J (180PS models)

215/65 R16 with low rolling resistance (BlueMotion

235/55 R17 (180PS models)

215/60 R17 all-weather (T32 180PS models)

Full-size spare wheel

Tailgate with heated rear window and wash/wipe

Tool kit and iack

Cab area:

Digital clock

Interior light

Electric front windows

and rake adjustment

Austin cloth upholstery

Rubber floor covering

Gear shift indicator

Interior entry step

Cargo area:

Lockable glove compartment

Two door-activated interior lights Three-seat bench in first row (dual seat right, single seat left)

Rear-door interior release lever Rubber floor covering

Slidina passenaer-side door

Solid rear side panels

Driver's seat with height, lumbar, reach

Manually controlled heating system with

dust and pollen filter, and air recirculation

Storage net on lower dash passenger side

RCD 210 radio/single CD player with two speakers

Electrically adjustable door mirrors and front windows

Single passenger seat with reach and rake adjustment

Sliding side windows in side door, and opposite door

12V socket

Galvanised full steel body

Tyres:

205/65 R16 (84PS, 102PS and 140PS models)

and BlueMotion Technology models)

Safety and security

Driver and front passenger (with deactivation) airbags

Driver seatbelt warning signal

Thatcham Category 2 approved immobiliser

Height-adjustable head restraints

Height and rake adjustable steering column

Remote central locking with interior locking

and two remote folding keys Electronic Stabilisation Programme (ESP)

Electronic Differential Lock (EDL)

Anti-lock Braking System (ABS)

Electronic Brakeforce Distribution (EBD)

Traction Control System (TCS)

Hill Hold Assist



Sliding passenger-side door

The Transporter kombi has a passenger-side sliding door fitted as standard. You can add a driver-side door as a factory-fit option to let you passengers access the vehicle from either side.



RCD 210 radio/CD player

The RCD 210 includes an AM/FM radio and MP3 file-compatible CD player, and comes with two 20W speakers in the cab. You can choose to upgrade your audio – or add phone connectivity or a sat-nav – in our factory-fit options section.



In-cab storage solutions

Kombis don't just carry passengers or loads in th rear - the cab also carries the clutter that fills your working day. Luckily, the Transporter kombi has lots of clever storage solutions.



Tailgate with heated rear window and wash/wipe

The Transporter kombi comes with a tailgate with heated window and wash/wipe as standard. You can replace this with an unglazed tailgate, glazed or unglazed wing doors, or 250° butterfly doors that offer even greater access.

perfect Transporter kombi

- p36 Pick a Startline model/engine
- top options at one value-added
- p40 Add BlueMotion Technology for even greater fuel savings

How to choose your

- p38 Add Trendline or Highline to get our
- p42 Pick the exclusive Sportline model for the ultimate style
- p48 Choose any extra factory-fit options you want



Electrically adjustable door mirrors and front windows

Every Transporter kombi comes fitted with electrically heated and adjustable door mirrors. as well as electric front windows.



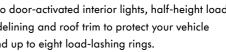
Safety features: as standard

The Transporter kombi comes with a driver and front passenger airbag, Electronic Stabilisation Programme (ESP), Anti-lock Braking System (ABS) and Electronic Brakeforce Distribution (EBD). Hill Hold Assist for easy hill starts is also fitted.



Cargo area

The rear of the Transporter kombi is packed with features to make work easy: an entry step and two door-activated interior lights, half-height load sidelining and roof trim to protect your vehicle and up to eight load-lashing rings.



34 Volkswagen Transporter Volkswagen Transporter 35



Transporter kombi: Startline prices



Startline

Model	Engine/transmission	Basic (ex VAT)	Total (inc VAT)	Total RRP ind (ex VAT)	cluding OTR *
Transporte		(*** ****)	((311 22 12)	(
Short whee					
T30	2.0TDI 84PS	£19,640.00	£23,568.00	£20,500.00	£24,545.00
	2.0TDI 102PS***	£20,405.00	£24,486.00	£21,265.00	£25,463.00
	2.0TDI 114PS**	£21,045.00	£25,254.00	£21,905.00	£26,231.00
	2.0TDI 140PS	£22,020.00	£26,424.00	£22,880.00	£27,401.00
	2.0TDI 140PS DSG	£23,600.00	£28,320.00	£24,460.00	£29,297.00
	2.0TDI 140PS 4MOTION®	£24,250.00	£29,100.00	£25,110.00	£30,077.00
	2.0BiTDI 180PS	£23,720.00	£28,464.00	£24,580.00	£29,441.00
	2.0Bitdi 180PS DSG	£25,300.00	£30,360.00	£26,160.00	£31,337.00
	2.0Bitdi 180PS 4MOTION®	£25,950.00	£31,140.00	£26,810.00	£32,117.00
	2.0Bitdi 180PS DSG 4MOTION®	£27,530.00	£33,036.00	£28,390.00	£34,013.00
T32	2.0TDI 102PS***	£20,775.00	£24,930.00	£21,635.00	£25,907.00
	2.0TDI 114PS**	£21,415.00	£25,698.00	£22,275.00	£26,675.00
	2.0TDI 140PS	£22,390.00	£26,868.00	£23,250.00	£27,845.00
	2.0TDI 140PS DSG	£23,970.00	£28,764.00	£24,830.00	£29,741.00
	2.0TDI 140PS 4MOTION®	£24,620.00	£29,544.00	£25,480.00	£30,521.00
	2.0BiTDI 180PS	£24,090.00	£28,908.00	£24,950.00	£29,885.00
	2.0BiTDI 180PS DSG	£25,670.00	£30,804.00	£26,530.00	£31,781.00
	2.0BiTDI 180PS 4MOTION®	£26,320.00	£31,584.00	£27,180.00	£32,561.00
	2.0Bitdi 180PS DSG 4MOTION®	£27,900.00	£33,480.00	£28,760.00	£34,457.00

		Basic	Total	Total RRP inc	ludina OTR *
Model	Engine/transmission	(ex VAT)	(inc VAT)	(ex VAT)	(inc VAT)
Transporte	r kombi				
Long wheell	pase				
T32	2.0TDI 102PS***	£21,475.00	£25,770.00	£22,335.00	£26,747.00
	2.0TDI 114PS**	£22,115.00	£26,538.00	£22,975.00	£27,515.00
	2.0TDI 140PS	£23,090.00	£27,708.00	£23,950.00	£28,685.00
	2.0TDI 140PS DSG	£24,670.00	£29,604.00	£25,530.00	£30,581.00
	2.0TDI 140PS 4MOTION®	£25,320.00	£30,384.00	£26,180.00	£31,361.00
	2.0BiTDI 180PS	£24,790.00	£29,748.00	£25,650.00	£30,725.00
	2.0BiTDI 180PS DSG	£26,370.00	£31,644.00	£27,230.00	£32,621.00
	2.0BiTDI 180PS 4MOTION®	£27,020.00	£32,424.00	£27,880.00	£33,401.00
	2.0BiTDI 180PS DSG 4MOTION®	£28,600.00	£34,320.00	£29,460.00	£35,297.00

		-
	*	6

Finance that makes buying a Volkswagen even more affordable

Our extensive range of finance packages can make driving a Transporter a reality.

Ask your Van Centre for a Business Finance brochure and speak to us today – you may be surprised at how much you can afford.

Every Transporter has an On The Road package that covers basic vehicle costs

On The Road (OTR) package				
First registration fee	£55.00			
Delivery to Van Centre	£565.00			
VAT	£117.00			
Vehicle Excise Duty (1 year)	£220.00			
Number plates	£20.00			
Basic OTR (ex VAT)	£860.00			
Total OTR price	£977.00			

^{*} For full details of VED (Vehicle Excise Duty) bands and other costs included in the On The Road package, please ask your Van Centre.

^{**} Includes BlueMotion Technology as standard.

^{***} BlueMotion Technology can be added to any model in the Transporter range except for those with a 102PS engine For a full description of BlueMotion Technology and additional prices, see p40



Transporter kombi: Trendline and Highline



Trendline

A selection of our most popular factory-fit options that you can add to the Startline specification. They come in one easy-fit pack for one value-added price, so you'll save money over buying them individually. You can also add BlueMotion Technology for even greater savings on your fuel bills



Body-coloured bumpers, mirrors and door handles

A great way to add extra style to your Transporter kombi. The Trendline also includes special wheel trims for that finishing touch.



RCD 310 radio/CD with aux-in

Adds two extra speakers (four in total), an MP3 compatible CD player, an aux-in for external devices and the ability to add Digital Audio Broadcast (DAB) radio as a factory-fit option.

Also included in the Trendline trim

Cab area

Premium dashboard (includes platinum-grey centre console surround, rubber storage compartment trays and air vent controls)

Bluetooth® mobile phone connection. Includes trip computer with multi-function display

Tasamo cloth upholstery

Armrests for driver's seat

Comfort pack (includes grab handle on A-pillars, sunglasses holder, driver and front-passenger seat side storage compartments, sun visors with vanity mirrors, two-tone horn, reading lights, dimmable dashboard illumination and additional noise-suppression measures)



Cruise control

By keeping your van at a constant speed for long stretches of your journey, cruise control saves fuel that would normally be wasted when your speed fluctuates.



Rear parking sensors

You can see a lot using the Transporter's large wing mirrors, but city obstacles such as bollards are often hidden from view. Parking sensors will help alert you to these hidden hazards.

Upgrade any Transporter kombi from Startline to Trendline (except Sportline)

Trendline price (kombi)				
Basic (ex vat)	£1,350.00			
Total RRP (inc vat)	£1,620.00			

The savings you make (ex vat)			
What it's worth	£2,100.00		
What you pay	£1,350.00		
What you save	£750.00		

Highline

Includes all the Trendline elements (see page left), but adds even more style and functionality to the base specification. As with the Trendline, buying the options in one pack gives you better value than buying them separately. You can still add BlueMotion Technology, too



16" Colmar alloys

Set of four 6.5J x 16 alloys with 215/65 R16 tyres. Not compatible with 180PS engines or T32 models.



17" Thunder alloys (on 180PS)

Set of four 7J x 17 alloys with 235/55 R17 tyres (all-weather tyres when used with BlueMotion Technology). Not compatible with T32 models.



Leather-covered steering wheel, gearknob and gaiter

Add an extra dose of luxurious feel to the interior of your Transporter panel van.



Climatic air-conditioning

Make sure that you and your fellow passengers in the front cab are always at the perfect temperature – warm on winter days, and cool in the heat of summer.



Front fog lights with cornering function

Get an even better view of the road ahead, particularly in low-light conditions. Also adds style to your van's front-end.

Also included in the Highline trim

Thatcham Category 1 approved alarm and immobiliser with tow-away, perimeter and interior cab protection

Upgrade any Transporter kombi from Startline to Highline (except Sportline)

110 110 . // 1.05

Highline price (kombi)	
Basic (ex vat)	£2,650.00
Total RRP (inc vat)	£3,180.00


ie savings you make (ex v	/at)
nat it's worth	£4,065.00
nat you pay	£2,650.00
nat you save	£1,415.00



Transporter kombi: **BlueMotion Technology**

BlueMotion Technology pack

Technology that dramatically improves the fuel efficiency of your van and lowers its emissions, cutting your fuel bills and your impact on the environment. It can be added to any Transporter kombi van trimline: Startline, Trendline or Highline





Start/stop

Start/stop helps you to save fuel in slow traffic and at traffic lights by cutting the engine. When you're ready to get going again, the engine automatically restarts.



Energy recuperation

Energy recuperation uses momentum during deceleration to turn the alternator and charge the battery. That means the engine has to do less work at other times.



Low-rolling-resistance tyres

Tyres with low rolling resistance mean that the engine doesn't have to work as hard to get your van moving – or keep it moving. It all helps to save fuel and reduce your running costs and emissions.



Cruise control

By keeping your van at a constant speed for long stretches of your journey, cruise control saves fuel that would normally be wasted when your speed fluctuates.



Add the BlueMotion Technology price to the price of any Transporter kombi (except 102PS and Sportline models. Standard on 114PS)

BlueMotion Technology pri	ce
Basic (ex VAT)	£335.00
Total RRP (inc VAT)	£402.00



BlueMotion Technology badge

you show that your business chooses its vehicles



By carrying the BlueMotion Technology badge, to keep its impact on the environment to a minimum.

Volkswagen Transporter 41



Transporter kombi: **Sportline**

Transporter Sportline kombi

The most stylish, feature-packed model in the Transporter range. The 180PS 2.0-litre TDI engine gives plenty of power, while our most desirable and advanced factory-fit options – including some exclusive to this model – mark you and your van out from the pack



A dash of extra style

The exterior of the Transporter Sportline is packed with stylish highlights, including body-coloured bumpers, door handles and front and rear spoiler, as well as gloss black door mirrors, stainless-steel sidebars and chrome detailing.



Added interior comfort

Inside the cab, the Transporter Sportline adds even more style and comfort, courtesy of two-tone leather upholstery, front floor mats with a Sportline logo and a leather-covered steering wheel and gearknob. There's a driver-seat armrest and advanced Climatic air-conditioning, too.



Exter

18" Sportline five-spoke alloy wheels with 255/45 R18 103 tyres. Includes Tyre Mobility System. Available in Brilliant Silver or Bi-colour finish

Deep Black pearlescent or Reflex Silver metallic paint (Candy White with Gloss Black roof is available as an optional extra)

Body-coloured bumpers and door handles

Gloss black door mirror covers with Sportline logo

Front spoiler

Gloss black upper and lower front grille with chrome detailing

Headlights with interior chrome detailing

Darkened rear light clusters

Polished stainless-steel side bars

Tailgate with window

Rear roof spoiler

Sportline exterior badge

Interio

Two-tone leather upholstery with Sportline logo
Front carpet floor mats with Sportline logo

Leather-covered steering wheel and gearknob

Armrests on drivers seat

Climatic semi-automatic air-conditioning for cab

Kenwood DAB Multimedia System – 7" colour touch-screen, full European Garmin satellite-navigation with real-time traffic information, built-in Bluetooth phone connectivity. DAB radio and single CD with DVD playback. Full iPod or iPhone connectivity with an optional lead (please ask your Van Centre for full details)

Trip computer with multi-function display

Safety and security

Rear parking sensors

Front fog lights with cornering light function

Thatcham Category 1 approved alarm and immobiliser, with tow-away, perimeter and interior cab protection



Kenwood DAB Multimedia System

European sat-nav with integrated DAB radio, CD and DVD, as well as MP3 player and Bluetooth® phone connectivity – all controlled through the high-resolution 7" touch-screen.



18" Sportline alloys

18" Sportline five-spoke alloy wheels – available in Brilliant Silver (pictured left) or Bi-colour (above) – give the Transporter Sportline a dynamic look.

Model	Engine/transmission	Basic (ex VAT)	Total (inc VAT)	Total RRP in (ex VAT)	cluding OTR * (inc VAT)		
Transp	orter Sportline kombi						
Short w	heelbase						
T32	2.0TDI 180PS Sportline	£31,365.00	£37,638.00	£32,225.00	£38,615.00		
	2.0TDI 180PS Sportline DSG	£32,945.00	£39,534.00	£33,805.00	£40,511.00		
Long wheelbase							
T32	2.0TDI 180PS Sportline	£32,065.00	£38,478.00	£32,925.00	£39,455.00		
	2.0TDI 180PS Sportline DSG	£33,645.00	£40,374.00	£34,505.00	£41,351.00		



Transporter chassis: **Standard features***



Exterior 80-litre lockable fuel tank Black wheel centre caps Door mirrors, electrically heated and adjustable Galvanised full steel body Grey bumpers Heat-reflective glass Ladder frame chassis at rear Steel wheels: 16" x 6.5J Tyres: 205/65 R16 (84PS, 102PS and 140PS models) 205/65 R16(140PS 4MOTION® double cab only) 215/65 R16 (140PS 4MOTION® chassis cab only) 215/65 R16 (140PS DSG engines) Full-size spare wheel

Tool kit and jack

Interior	
Single cab area:	
12V socket	
Electric front windows	
Digital clock	
Driver's seat with height, lumbar, reach and rake adjustme	ent
Dual passenger seat with storage box	
Interior light	
Manually controlled heating system with dust and pollen filter, and air recirculation	
Austin cloth upholstery	
RCD 210 radio/single CD player with two speakers	
Rev counter	
Rubber floor covering	
Lockable glove compartment	
Storage net on lower dash passenger side	
Gear shift indicator	
Double cab passenger area:	
Two side doors with fixed windows	
Three-seat bench with storage underneath	
Childlocks	
Interior entry steps	
Interior roof and side trim in grey painted hardboard	

	Driver and front passenger (with deactivation) airbags
	Thatcham Category 2 approved immobiliser
	Height-adjustable head restraints
	Height- and rake- adjustable steering column
ustment	Electronic Stabilisation Programme (ESP)
	Electronic Differential Lock (EDL)
	Anti-lock Braking System (ABS)
	Electronic Brakeforce Distribution (EBD)
	Traction Control System (TCS)
	Hill Hold Assist
	Remote central locking with interior locking switch and two remote folding keys



Single cab

The perfect Transporter chassis for keeping your load length to a maximum. Despite the rear's stripped-down nature – perfect for a dropside, or customising to your needs – the Transporter chassis still boasts a feature-packed cab.



Double cab

The ideal model if you want to carry your crew as well as a sizeable load. The three-seat bench in the rear provides extra storage space.



RCD 210 radio/CD player

The RCD 210 includes an AM/FM radio and MP3 file-compatible CD player, and comes with two 20W speakers in the cab. You can choose to upgrade your audio, or add phone connectivity or a sat-nay, in our factory-fit options section.



Safety features: as standard

The Transporter comes with a driver and front passenger airbag, as well Electronic Stabilisation Programme (ESP), Anti-lock Braking System (ABS) and Electronic Brakeforce Distribution (EBD). Hill Hold Assist for easy hill starts is also fitted.



In-cab storage solutions

Vans don't just carry load in the rear – the cab carries the clutter that fills your working day, too. Luckily, there are lots of clever storage solutions in the Transporter, including a large area under the dual passenger bench.



Electrically adjustable door mirrors and front windows

Every Transporter chassis comes fitted with electrically heated and adjustable door mirrors, as well as electric front windows.

How to choose your ideal Transporter chassis

p46 Pick a base model/engine

p48 Choose any extra factory-fit options you want

* Trimlines – such as Startline, Trendline, Highline and Sportline – and BlueMotion Technology are not available for the Transporter chassis single cab and double cab

Rubber floor covering

Sliding passenger-side door



Transporter chassis: Standard prices

Model	Engine/transmission	Basic (ex VAT)	Total (inc VAT)	Total RRP including OTR* (ex VAT) (inc VAT)				
Single cab								
Long wheel	pase							
T30	2.0TDI 84PS	£17,700.00	£21,240.00	£18,560.00	£22,217.00			
	2.0TDI 102PS	£18,465.00	£22,158.00	£19,325.00	£23,135.00			
	2.0TDI 140PS	£20,080.00	£24,096.00	£20,940.00	£25,073.00			
	2.0TDI 140PS DSG	£21,660.00	£25,992.00	£22,520.00	£26,969.00			
	2.0TDI 140PS 4MOTION®	£22,310.00	£26,772.00	£23,170.00	£27,749.00			
Double ca								
Long wheel	Long wheelbase							
Т30	2.0TDI 102PS	£19,785.00	£23,742.00	£20,645.00	£24,719.00			
	2.0TDI 140PS	£21,400.00	£25,680.00	£22,260.00	£26,657.00			
	2.0TDI 140PS 4MOTION®	£23,630.00	£28,356.00	£24,490.00	£29,333.00			

Every Transporter has an 'On The Road' package that covers basic vehicle costs

On The Road (OTR) package								
First registration fee	£55.00							
Delivery to Van Centre	£565.00							
VAT	£117.00							
Vehicle Excise Duty (1 year)	£220.00							
Number plates	£20.00							
Basic OTR (ex VAT)	£860.00							
Total OTR price	£977.00							

^{*} For full details of VED (Vehicle Excise Duty) bands and other costs included in the On The Road package, please ask your Van Centre.



Options

Get the best from your Transporter with our quality options

Paints

You want your van – and your business – to make an impression. The most striking way to do that is to opt for a distinctive paint finish

			Star	tline*	Tren	dline	Highline		Sportline	
			Basic (ex VAT)	Total RRP (inc VAT)						
Standard A great range of colours, available at no extra cost	Candy White B4B4 Pure Grey [†] J2J2 Sunny Yellow [‡] M9M9 India Blue [†] Ontario Green [†] Salsa Red 4Y4Y	Bright Orange [†] E3E3	0	0	0	0	0	0	-	-
Metallic paints Mark out your van and your business from the competition with a smart metallic paint finish	Toffee Brown [‡] 4Q4Q Reflex Silver 8E8E Natural Grey M4M4 Sand Beige [‡] P8P8 Olympia Blue S6S6 Blackberry [‡] COCO	Night Blue 7272	£500.00	£600.00	£500.00	£600.00	£500.00	£600.00	-	-
Pearl effect paints Tiny flecks of material in the paint reflect light, giving your vehicle a unique look	Deep Black [‡] Dark Wood [‡] 2T2T P3P3		£500.00	£600.00	£500.00	£600.00	£500.00	£600.00	-	-

		Startline*		Trendline		Highline		Sportline	
		Basic (ex VAT)	Total RRP (inc VAT)						
Transporter Sportline Two of the most popular metallic paints for the Transporter come as standard at no extra cost	Reflex Silver Deep Black 8E8E 2T2T	-	-	-	-	-	-	0	0
Exclusive paint option for the Transporter Sportline Candy White with Gloss Black roof	Candy White, Gloss Black roof BBB	-	-	-	-	-	-	£450.00	£540.00

[†] Paint not available on Trendline and Highline ‡ Paint not available with medium and high roof

^{*} Trimlines – such as Startline, Trendline, Highline and Sportline – are not available for the Transporter chassis cab and double cab

Options: Alloy wheels and tyres

50 Volkswagen Transporter

Complete your van's sleek, sharp look with a set of stylish alloy wheels

		Star	tline*	Trer	ndline	Hig	hline	Spo	ortline
		Basic (ex VAT)	Total RRP (inc VAT)	Basic (ex VAT)	Total RRP (inc VAT)	Basic (ex VAT)	Total RRP (inc VAT)	Basic (ex VAT)	Total RRP (inc VAT)
16" Colmar Set of four 6.5J x 16 alloys with 215/65 R16 tyres. Not available on 180PS, T32 or BlueMotion models	Panel van/kombi Chassis cab/double cab	£620.00 £620.00	£744.00 £744.00	£620.00 –	£744.00 –	\$ -	S -	- -	- -
16" Miyato Set of four 6.5J x 16 alloys with 215/65 R16 tyres. Not available on 180PS, T32 or BlueMotion models	Panel van/kombi Chassis cab/double cab	£520.00 £520.00	£624.00 £624.00	£520.00 -	£624.00 _	£100.00 -	£120.00 _	- -	
17" Thunder Set of four 7J x17 alloys with 235/55 R17 tyres. Not compatible with all-weather tyres.	Panel van/kombi Chassis cab/double cab Panel van/kombi 180PS	£980.00 £980.00 £980.00	£1,176.00 £1,176.00 £1,176.00	£980.00 - £980.00	£1,176.00 - £1,176.00	£460.00 - S	£552.00 - S	- - -	- - -
17" Timaru Only with all-weather or low-rolling resistance tyres	Panel van/kombi Chassis cab/double cab Panel van/kombi 180PS	£1,080.00 - £1,080.00	£1,296.00 - £1,296.00	£1,080.00 - £1,080.00	£1,296.00 - £1,296.00	£560.00 - £100.00	£672.00 - £120.00	- - -	- - -
17" Cascavel (Silver) Set of four 7J x17 alloys with tyre repair kit and 235/55 R17 tyres. Not on 84PS, 114PS, 180PS engines or T32 models	Panel van/kombi Chassis cab/double cab Panel van/kombi 180PS	£1,080.00 £1,080.00 £1,080.00	£1,296.00 £1,296.00 £1,296.00	£1,080.00 - £1,080.00	£1,296.00 - £1,296.00	£560.00 - £100.00	£672.00 - £120.00	- - -	- - -
18" Canberra Set of four 8J x18 alloys with 255/45 R18 tyres. All-weather tyres on Blue/Motion Technology models. Only in combination with tyre repair kit in lieu of spare wheel and tool kit. Not compatible with T32 models	Panel van/kombi Chassis cab/double cab Panel van/kombi 180PS	£1,980.00 - £1,980.00	£2,376.00 - £2,376.00	£1,980.00 - £1,980.00	£2,376.00 - £2,376.00	£1,460.00 - £1,100.00	£1,752.00 - £1,320.00	- - -	- - -

		Star	tline*	Trend	dline	High	nline	Spor	tline
		Basic (ex VAT)	Total RRP (inc VAT)	Basic (ex VAT)	Total RRP (inc VAT)	Basic (ex VAT)	Total RRP (inc VAT)	Basic (ex VAT)	Total RRP (inc VAT)
8" Sportline ransporter Sportline only) et of four 8J x 18 alloys with 255/45 18 tyres. Available in Brilliant Silver ight) orBi-colour (far right)	Panel van/kombi Chassis cab/double cab	- -	- -	- -	- -		- -	\$ -	s -
7" steel wheel J×17"	Panel van/kombi Chassis cab/double cab	£595.00 £595.00	£714.00 £714.00	£595.00 –	£714.00 -	£595.00 -	£714.00 -	- -	- -
Tyres									
All-weather tyres et of four (215/65 R16 C 106/104T) Not with alloy wheels on 140PS chassis	Panel van/kombi Chassis cab/double cab	£205.00 £205.00	£246.00 £246.00	£205.00 -	£246.00 -	£205.00 -	£246.00 -	- -	- -
All-weather tyres et of four (215/60 R17 C 109/107)	Panel van/kombi Chassis cab/double cab	£205.00	£246.00 -	£205.00	£246.00 -	£205.00	£246.00 -	- -	- -
All-weather tyres et of four (235/55 R17 C 103H XL)	Panel van/kombi Chassis cab/double cab	£105.00	£126.00 -	£105.00	£126.00 -	£105.00	£126.00 -	- -	-
Vinter tyres et of four (215/60 R17 C 104/102H) Only with 7J x17" steel wheels on chassis	Panel van/kombi Chassis cab/double cab	£105.00 £95.00	£126.00 £114.00	£105.00	£126.00 -	£105.00	£126.00 -	- -	- -
Vinter tyres et of four (215/65 R16 C 106/104T)	Panel van/kombi Chassis cab/double cab	£205.00	£246.00 -	£205.00	£246.00 -	£205.00	£246.00 -	- -	- -
Spares and tool kits									
leavy-duty tool kit	Panel van/kombi Chassis cab/double cab	£30.00 -	£36.00 -	£30.00 -	£36.00 -	£30.00 -	£36.00 -	- -	- -
pare alloy wheel	Panel van/kombi Chassis cab/double cab	£175.00 -	£210.00 -	£175.00 -	£210.00 -	£175.00 -	£210.00 -	-	-
yre repair kit	Panel van/kombi Chassis cab/double cab	O -	O -	O -	O -	O -	O -	- -	- -
ool kit	Panel van/kombi Chassis cab/double cab	O -	O -	O -	O -	O -	O -	- -	-

* Trimlines – such as Startline, Trendline, Highline and Sportline – are not available for the Transporter chassis cab and double cab – not available S standard O no-cost option

Options: Audio, phone and satellite-navigation

Choose from a range of entertainment systems for great music on the go, or opt for one of our touch-screen satellite-navigation systems

				Sta	rtline*	Trer	ndline	Hig	hline	Spo	rtline
				Basic (ex VAT)	Total RRP (inc VAT)	Basic (ex VAT)	Total RRP (inc VAT)	Basic (ex VAT)	Total RRP (inc VAT)	Basic (ex VAT)	Total RRP (inc VAT)
Audio											
RCD 210	A great basic system for music on the go. Listen to the AM/FM radio or play your own music on the CD player	✓ Two speakers ✓ FM/AM radio ✓ Single CD player	Panel van/kombi Chassis cab/double cab	s s	S S	- -	- -	- -	- -	- -	- -
RCD 310	This radio includes two extra speakers, an aux-in for external devices and the option of Digital Audio Broadcast (DAB) radio (below)	Four speakers FM/AM radio Single CD player MP3-file compatible Aux-in for external devices	Panel van/kombi Chassis cab/double cab	£80.00 £80.00	£96.00 £96.00	\$ _	s -	\$ -	\$ -	- -	-
RCD 310 with DAB+	DAB (Digital Audio Broadcasting) offers more stations, clearer signal and song information		Panel van/kombi Chassis cab/double cab	£245.00 £245.00	£294.00 £294.00	£165.00	£198.00 -	£165.00 -	£198.00 -	- -	
Bluetooth connectivity * N.B. Premium Bluetooth® requires radio upgrade and multi-function steering wheel	Go hands-free with compatible devices. This system includes a multi-function display		RCD 210/RCD 310 RNS 315 Premium *	£235.00 £235.00 £425.00	£282.00 £282.00 £510.00	\$ \$ £125.00	\$ \$ £150.00	\$ \$ £125.00	\$ \$ £150.00	- - -	- - -
MEDIA-IN (USB/aux-in) For RCD 310 and above	MEDIA-IN multimedia socket with USB adapter and aux-in for external audio devices		Panel van/kombi Chassis cab/double cab	£127.50 £135.00	£153.00 £162.00	£127.50 –	£153.00 -	£127.50 –	£153.00 -	- -	
MEDIA-IN (iPod/iPhone)	Includes iPod/iPhone adapter		Panel van/kombi Chassis cab/double cab	£157.50 –	£189.00 -	£157.50 –	£189.00 -	£157.50 -	£189.00 -	- -	<u>-</u> -

				Stai	rtline*	Tren	dline	Hig	hline	Spo	rtline
				Basic (ex VAT)	Total RRP (inc VAT)	Basic (ex VAT)	Total RRP (inc VAT)	Basic (ex VAT)	Total RRP (inc VAT)	Basic (ex VAT)	Total RRP (inc VAT)
Satellite-navigation											
RNS 315	A great sat-nav to help you get where you're going efficiently. It includes RDS (Radio Data System) for live traffic updates. (Requires RCD310 upgrade)	5" colour touch-screen 6GB flash memory Two speakers FM/AM radio with RDS Single CD player Aux-in and SD card slot Western Europe map data	Panel van/kombi Chassis cab/double cab	£565.00 £565.00	£678.00 £678.00	£485.00 –	£582.00 -	£485.00 –	£582.00 -	- -	<u>-</u> -
RNS 510	This sat-nav system has voice control and a 6.5" colour touch-screen for easy use as well as the option of Digital Audio Broadcast (DAB) radio (below)	Voice control Voice control 30GB hard drive Four speakers FM/AM radio with RDS Single DVD drive Aux-in and SD card slot Western Europe map data	Panel van/kombi Chassis cab/double cab	£1,865.00 £1,865.00	£2,238.00 £2,238.00	£1,785.00	£2,142.00	£1,785.00 -	£2,142.00 -	<u>-</u> -	-
RNS 510 with DAB+	DAB (Digital Audio Broadcasting) offers more stations, clearer signal and more information		Panel van/kombi Chassis cab/double cab	£1,920.00 £1,920.00	£2,304.00 £2,304.00	£1,840.00	£2,208.00 -	£1,840.00 -	£2,208.00 -	- -	-
Kenwood Multimedia	Perfect for sat-nav, phone calls, music or watching DVDs. Link to your phone via Bluetooth®. It can also handle text messages from selected devices	✓ 7" colour touch-screen ✓ Built-in Garmin sat-nav ✓ DAB radio ✓ Single CD/DVD player ✓ iPod/iPhone connection with optional lead ✓ Bluetooth® connectivity ✓ Full Europe map data	Panel van/kombi Chassis cab/double cab	-	-	-	-	- -	-	s -	\$ -
TV reception	Requires RNS 510, and electric folding mirrors and single passenger seat to be fitted		Panel van/kombi Chassis cab/double cab	£1,010.00 -	£1,212.00 -	£1,010.00 -	£1,212.00 -	£1,010.00 -	£1,212.00 -	-	- -
DVD connection	For rear compartment. Only available with radio or sat-nav upgrade		Panel van/kombi Chassis cab/double cab	- £160.00	_ £192.00	-	-	-	-	-	<u>-</u>

* Trimlines – such as Startline, Trendline, Highline and Sportline – are not available for the Transporter chassis cab and double cab – not available S standard O no-cost option

Options: **Body, chassis and windows**

54 Volkswagen Transporter

Tailor your van to the specific demands of your job with our body and chassis options, including rear and side door packs, towbars and roof rails

		Startline*		Trendline		Highline		Sportline	
		Basic (ex VAT)	Total RRP (inc VAT)	Basic (ex VAT)	Total RRP (inc VAT)	Basic (ex VAT)	Total RRP (inc VAT)	Basic (ex VAT)	Total RRP (inc VAT)
Bumpers and door mirrors									
Body-coloured bumpers	Panel van/kombi Chassis cab/double cab	£440.00 £295.00	£528.00 £354.00	\$ -	S -	\$ -	\$ -	\$ -	S -
Body-coloured mirrors and handles Only with body-coloured bumpers	Panel van/kombi Chassis cab/double cab	£45.00 -	£54.00 -	\$ -	\$ -	\$ -	\$ -	_ _	
Reinforced bumpers	Panel van/kombi Chassis cab/double cab	_ £40.00	_ £48.00	_ _				_ _	
Roof options									
Medium roof (white) [‡] Not with interior alarm, roof load-rack preparation, sunroof or on BlueMotion model	Panel van/kombi Chassis cab/double cab	£445.00 –	£534.00 -	£445.00 -	£534.00 -	£445.00 –	£534.00 -	- -	- -
Medium roof (body-coloured) † ‡ Not with interior alarm, roof load-rack preparation, sunroof or on BlueMotion model	Panel van/kombi Chassis cab/double cab	£545.00 -	£654.00 -	£545.00 -	£654.00 -	£545.00 -	£654.00 -		- -
High roof (Candy white) [‡] Includes high wing doors without windows. Requires wing doors without windows to be fitted on kombi	Panel van/kombi Chassis cab/double cab	£760.00	£912.00 -	£760.00	£912.00 -	£760.00	£912.00	- - -	- - -
High roof (white) [‡] Includes high wing doors with heated windows. Removes wash/wipe on kombi. For panel van, add tailgate with heated window and wash/wipe if you want wash/wipe	Panel van Kombi Chassis cab/double cab	£760.00 £870.00	£912.00 £1,044.00	£760.00 £870.00	£912.00 £1,044.00	£760.00 £870.00	£912.00 £1,044.00	- - -	- - -
High roof (body-coloured) † ‡ Includes high wing doors with heated rear windows. Note: This option removes wash/wipe on kombi. For kombi, please order rear wash/wipe separately	Panel van Kombi Chassis cab/double cab	£880.00 £1,070.00	£1,056.00 £1,284.00	£880.00 £1,070.00	£1,056.00 £1,284.00	£880.00 £1,070.00	£1,056.00 £1,284.00	- - -	- - -
High roof (body-coloured) † ‡ Includes high wing doors with heated rear windows. Note: This option removes wash/wipe on kombi. For kombi, please order rear wash/wipe separately	Panel van Kombi Chassis cab/double cab	£980.00 £1,015.00	£1,176.00 £1,218.00	£980.00 £1,015.00	£1,176.00 £1,218.00	£980.00 £1,015.00	£1,176.00 £1,218.00	- - -	- - -



Check your roof height

Roof packs are great for adding load height and volume, but make sure they suit where you work. Height restrictions in city-centre car parks could be as low as 1.8m. To check the height of your van, see the data section, starting on page 70.

† Please confirm colour availability of
body-coloured options with your Van Centre
‡ Not compatible with certain other options,
including alarms, roof load-rack preparation,
sunroofs, alternative side door options and
some gearbox/drivetrain options. Please
consult your Van Centre

		Stai	rtline*	Trer	ndline	Hig	hline	Spc	rtline
		Basic (ex VAT)	Total RRP (inc VAT)						
Rear doors									
Rear wing doors with 250° hinges Available on long-wheelbase models only	Panel van/kombi Chassis cab/double cab	£270.00 -	£324.00 -	£270.00 -	£324.00 -	£270.00 -	£324.00 -	- -	- -
Rear wing doors with windows	Panel van Kombi Chassis cab/double cab	O £160.00	O £192.00 -	O £160.00	O £192.00 -	O £160.00	O £192.00 -	- - -	- - -
Rear wing doors without windows	Panel van Kombi Chassis cab/double cab	\$ £55.00 -	\$ £66.00 -	\$ £55.00 -	\$ £66.00 -	\$ £55.00 -	\$ £66.00 -	1 1 1	- - -
Tailgate with heated rear window and wash/wipe Not compatible with high-roof	Panel van Kombi Chassis cab/double cab	£105.00 S -	£126.00 S -	£105.00 S -	£126.00 S -	£105.00 S -	£126.00 S -	£105.00 S -	£126.00 S -
Tailgate without window Not compatible with high-roof	Panel van Kombi Chassis cab/double cab	0 0 -	0 0 -	0 0 -	0 0 -	0 0 -	0 0 -	\$ - -	S - -
Power latching for tailgate Only with tailgate and wooden or rubber flooring	Panel van/kombi Chassis cab/double cab	£95.00	£114.00 -	£95.00 -	£114.00 -	£95.00 -	£114.00 -	-	- -
Side doors									
Driver-side sliding door Replaces standard-fit passenger-side sliding door. Not compatible with BlueMotion models or sunroof	Panel van/kombi Chassis cab/double cab	O -	O -	O -	O -	0 -	0 -	- -	- -
Passenger and driver-side sliding doors Not with BlueMotion models or high-roof packs	Panel van/kombi Chassis cab/double cab	£445.00 -	£534.00 -	£445.00 -	£534.00 -	£445.00 -	£534.00 -	£445.00 –	£534.00 -
Passenger-side electric sliding door Only with air-conditioning. On panel van, requires sliding window (centre) left and right. On kombi, requires wing doors without windows	Panel van/kombi Chassis cab/double cab	£335.00 -	£402.00	£335.00 -	£402.00	£335.00 -	£402.00	-	
Passenger and driver-side electric sliding doors Only with air conditioning. On panel van, requires sliding window (centre) left and right. On kombi, requires wing doors without windows	Panel van/kombi Chassis cab/double cab	£1,115.00 –	£1,338.00 -	£1,115.00 –	£1,338.00 -	£1,115.00 –	£1,338.00 -		- -



Choose your rear doors

Transporter panel vans come with unglazed rear wing doors, while the kombi is fitted with a tailgate with a heated window and wash/wipe. You can choose what doors your van has, though, including wing doors with 250° hinges for even easier access.



Fit an extra side door

Transporter panel vans come with a sliding door on the passenger side as standard. Fitting a side door on the driver side lets you access your load from the pavement, no matter what side you have to park on.

* Trimlines – such as Startline, Trendline, Highline and Sportline – are not available for the Transporter chassis cab and double cab

- not available S standard O no-cost option

Options: Body, chassis and windows (cont.)

		Sta	rtline*	Trendline		Highline		Spo	rtline
		Basic (ex VAT)	Total RRP (inc VAT)	Basic (ex VAT)	Total RRP (inc VAT)	Basic (ex VAT)	Total RRP (inc VAT)	Basic (ex VAT)	Total RRP (inc VAT)
Side doors (cont.)									
Power latching — driver-side sliding door Only with air conditioning and windows in side-sliding door and opposite	Panel van/kombi Chassis cab/double cab	£335.00 -	£402.00 -	£335.00 -	£402.00 -	£335.00 -	£402.00 -	- -	- -
Power latching – passenger-side sliding door	Panel van/kombi Chassis cab/double cab	£90.00 -	£108.00	£90.00 -	£108.00	£90.00 -	£108.00	- -	- -
Power latching – passenger and driver-side sliding doors	Panel van/kombi Chassis cab/double cab	£625.00 -	£750.00	£625.00 -	£750.00 -	£625.00 -	£750.00 -	- -	- -
Windows									
Fixed window (centre) left Without rear window	Panel van/kombi Chassis cab/double cab	£140.00 -	£168.00 -	£140.00 -	£168.00	£140.00	£168.00 -	- -	- -
Fixed window (centre) right Without rear window	Panel van/kombi Chassis cab/double cab	£140.00 -	£168.00 -	£140.00 -	£168.00 -	£140.00	£168.00 -	-	-
Sliding window (centre) left Without rear window	Panel van Kombi Chassis cab/double cab	£285.00 S -	£342.00 S -	£285.00 S -	£342.00 S -	£285.00 S -	£342.00 S -	- - -	- - -
Sliding window (centre) right Without rear window	Panel van Kombi Chassis cab/double cab	£285.00 S -	£342.00 S -	£285.00 S -	£342.00 S -	£285.00 S -	£342.00 S -	- - -	- - -
Privacy glass For rear passenger windows	Panel van/kombi Chassis cab/double cab	£250.00 -	£300.00	£250.00	£300.00	£250.00	£300.00	- -	- -
Heated rear cab window For rear passenger windows	Panel van/kombi Chassis cab/double cab	- £20.00	- £24.00	- -	_ _	_ _	_ _	<u>-</u>	- -
Towing									
Towbar preparation	Panel van/kombi Chassis cab/double cab	£165.00 £165.00	£198.00 £198.00	£165.00 -	£198.00 -	£165.00	£198.00 -	- -	- -
Fixed ball with 13-pin socket An adapter is available from Van Centres to allow connection to twin 7-pin sockets	Panel van/kombi Chassis cab/double cab	£380.00 £380.00	£456.00 £456.00	£380.00 -	£456.00 -	£380.00 -	£456.00 -		- -
Removable ball with 13-pin socket An adapter is available from Van Centres to allow connection to twin 7-pin sockets	Panel van/kombi Chassis cab/double cab	£475.00 –	£570.00 -	£475.00 –	£570.00	£475.00 -	£570.00 -	£475.00 -	£570.00



Useful towing tips 1. Watch your weight

Make sure your trailer doesn't exceed your vehicle's maximum towing limit or its gross train weight. You'll find these in your handbook

2. Load well, stay stable

For stability, put heavy items low down over the trailer axle. Ensure the trailer has a slightly nose-down attitude, but that it doesn't exceed the van's or trailer's nose weight limit.

3. Check your tyres

Your van's tyres may need to be inflated to a greater pressure to cope with the extra load. Check your vehicle's handbook.

		Sta	rtline*	Tren	dline	Hig	hline	Spo	ortline	
		Basic (ex VAT)	Total RRP (inc VAT)	Basic (ex VAT)	Total RRP (inc VAT)	Basic (ex VAT)	Total RRP (inc VAT)	Basic (ex VAT)	Total RRP (inc VAT)	
Dropside										
Dropside body (alloy)	Panel van/kombi Chassis cab/double cab	_ £755.00	- £906.00	- -	- -	- -	- -	- -	- -	4
Retaining cables for tailgate Only for chassis models with factory-fitted dropside	Panel van/kombi Chassis cab/double cab	_ £45.00	£54.00	_ _	_ _	_ _	_ _	- -		Check your mirrors. Always remember to readjust of
Side drive-under protection Only for chassis models with factory-fitted dropside	Panel van/kombi Chassis cab/double cab	- £110.00	- £132.00				_ _	- -	- -	of your rear-view mirrors wher you load or unload your vehicl
Suspension										because the angle they face w
Uprated anti-roll bars	Panel van/kombi Chassis cab/double cab	- £300.00	- £360.00	_ _	_ _	- -	_ _	- -		have changed.
Shock absorption (rough-road)	Panel van/kombi Chassis cab/double cab	- £300.00	- £360.00	- -	- -	- -		-	-	
Reinforced rear suspension	Panel van/kombi Chassis cab/double cab	£120.00	£144.00 -	£120.00	£144.00 -	£120.00	£144.00 -	- -		
Other body and chassis options										
Roof load-rack preparation Not with medium or high roof, or BlueMotion model	Panel van/kombi Chassis cab/double cab	£80.00	£96.00	£80.00	£96.00 -	£80.00 -	£96.00	- -		
Mud flaps — front and rear Not compatible with BlueMotion model. Only with chassis cab with factory-fitted dropside	Panel van/kombi Chassis cab/double cab	£100.00 £100.00	£120.00 £120.00	£100.00	£120.00	£100.00	£120.00	£100.00	£120.00	
Differential lock Only available on 4MOTION® models	Panel van/kombi Chassis cab/double cab	£465.00 £465.00	£558.00 £558.00	£465.00	£558.00 -	£465.00 -	£558.00 -	- -		Add Ons Accessories to help keep your vehicle 100% V
Extended wing mirrors Convex wing mirrors on a large brace	Panel van/kombi Chassis cab/double cab	- £15.00	- £18.00	- -	- -	- -	- -	- -		If you want even more choice for body and chassis upgrade
Drive-under protection For engine/transmission. Flat aluminium sheet metal	Panel van/kombi Chassis cab/double cab	£735.00	£882.00 -	£735.00	£882.00 -	£735.00	£882.00 -			including lots of towing and roof-rack solutions, check out
Yellow rotating emergency light	Panel van/kombi Chassis cab/double cab	£445.00 £455.00	£534.00 £546.00	£445.00 –	£534.00 –	£445.00 –	£534.00 -	- -		Add Ons accessories range. A your Van Centre for a brochu 0800 717131 or download a





If you want even more choice for body and chassis upgrades, including lots of towing and roof-rack solutions, check out our Add Ons accessories range. Ask your Van Centre for a brochure, call 0800 717131 or download a copy at www.volkswagen-vans.co.uk

* Trimlines – such as Startline, Trendline, Highline and Sportline – are not available for the Transporter chassis cab and double cab

- not available S standard O no-cost option

Options: Cargo area

58 Volkswagen Transporter

A range of floor coverings, bulkheads and load-lashing rails to make light work of your most challenging cargo requirements

		Sta	rtline*	Trendline		Highline		Sportline	
		Basic (ex VAT)	Total RRP (inc VAT)						
Bulkheads									
High bulkhead without window	Panel van	£170.00	£204.00	\$	S	\$	\$	£170.00	£204.00
Includes two additional 'C' pillar load lashing rings.	Kombi	-	-	-	-	-	-	-	-
Not with sunroof	Chassis cab/double cab	-	-	-	-	-	-	-	-
High bulkhead with window	Panel van	£200.00	£240.00	£35.00	£42.00	£35.00	£42.00	£200.00	£240.00
Includes two additional 'C' pillar load lashing rings.	Kombi	-	-	-	-	-	-	-	-
Not with sunroof	Chassis cab/double cab	-	-	-	-	-	-	-	-
High bulkhead with sliding window Includes two additional 'C' pillar load lashing rings. Not with sunroof	Panel van	£240.00	£288.00	£80.00	£96.00	£80.00	£96.00	-	-
	Kombi	-	-	-	-	-	-	-	-
	Chassis cab/double cab	-	-	-	-	-	-	-	-
Load sidelining									
Full height hardboard sidelining For short wheelbase vehicles. Not compatible with load-lashing rails	Panel van	£215.00	£258.00	£215.00	£258.00	£215.00	£258.00	-	-
	Kombi	-	-	-	-	-	-	-	-
	Chassis cab/double cab	-	-	-	-	-	-	-	-
Full height hardboard sidelining For long-wheelbase vehicles. Not compatible with load-lashing rails	Panel van	£245.00	£294.00	£245.00	£294.00	£245.00	£294.00	-	-
	Kombi	-	-	-	-	-	-	-	-
	Chassis cab/double cab	-	-	-	-	-	-	-	-
Load-floor covering									
Rubber load-floor covering For short-wheelbase vehicles. Includes step light	Panel van	£130.00	£156.00	£130.00	£156.00	£130.00	£156.00	£130.00	£156.00
	Kombi	-	-	-	-	-	-	-	-
	Chassis cab/double cab	-	-	-	-	-	-	-	-
Rubber load-floor covering For long-wheelbase vehicles. Includes step light	Panel van	£150.00	£180.00	£150.00	£180.00	£150.00	£180.00	£150.00	£180.00
	Kombi	-	-	-	-	-	-	-	-
	Chassis cab/double cab	-	-	-	-	-	-	-	-
Wood load-floor covering For short-wheelbase vehicles	Panel van	£200.00	£240.00	£200.00	£240.00	£200.00	£240.00	-	-
	Kombi	-	-	-	-	-	-	-	-
	Chassis cab/double cab	-	-	-	-	-	-	-	-
Wood load-floor covering For long-wheelbase vehicles	Panel van	£230.00	£276.00	£230.00	£276.00	£230.00	£276.00	-	-
	Kombi	-	-	-	-	-	-	-	-
	Chassis cab/double cab	-	-	-	-	-	-	-	-



Choose a bulkhead

Bulkheads separate the load space from the cab, giving you greater protection from shifting loads, less noise from the cargo bay and a warmer cab in winter.

		Sta	rtline*	Trendline		Highline		Sportline	
		Basic (ex VAT)	Total RRP (inc VAT)	Basic (ex VAT)	Total RRP (inc VAT)	Basic (ex VAT)	Total RRP (inc VAT)	Basic (ex VAT)	Total RRP (inc VAT)
Load-lashing rails and rings									
Load-lashing rails For short-wheelbase vehicles	Panel van Kombi Chassis cab/double cab	£335.00 - -	£402.00 - -	£335.00 - -	£402.00 - -	£335.00 - -	£402.00 - -	- - -	- - -
Load-lashing rails For long-wheelbase vehicles	Panel van Kombi Chassis cab/double cab	£405.00 - -	£486.00 - -	£405.00 - -	£486.00 - -	£405.00 - -	£486.00 - -	- - -	- - -
Two additional lashing rings for load restraint	Panel van Kombi Chassis cab/double cab	£15.00 £15.00	£18.00 £18.00	£15.00 £15.00	£18.00 £18.00	£15.00 £15.00	£18.00 £18.00 -	- - -	- - -
Lashing rings for load restraint Only available for chassis cab with factory-fitted dropside body	Panel van Kombi Chassis cab/double cab	- £15.00	- £18.00	- - -	- - -	- - -	- - -	- - -	- - -
Lashing rings for tough floor covering with fixing set	Panel van Kombi Chassis cab/double cab	£15.00 £15.00	£18.00 £18.00	£15.00 £15.00	£18.00 £18.00	£15.00 £15.00	£18.00 £18.00	- - -	- - -
Other cargo options				'					
Half-height partition	Panel van Kombi Chassis cab/double cab	£75.00 £75.00 -	£90.00 £90.00	0 0 -	0 0 -	0 0 -	0 0 -	- - -	- - -
Three keys instead of two keys (rigid) for locking system	Panel van Kombi Chassis cab/double cab	£15.00 £15.00	£18.00 £18.00	£15.00 £15.00	£18.00 £18.00	£15.00 £15.00	£18.00 £18.00	- - -	- - -
Roof turn signal (rear left and right) Vehicle heights approx: - Normal roof +76mm - Medium roof +75mm - High roof +88mm	Panel van Kombi Chassis cab/double cab	£150.00 £150.00	£180.00 £180.00	£150.00 £150.00	£180.00 £180.00	£150.00 £150.00	£180.00 £180.00	- - -	- - -



Get the right cover

A rubber load-floor covering helps items to bed in, preventing them from shifting around.



If you want even more choice for cargo bay storage and protection check out our Add Ons accessories range, which includes plylining, boot-liners and load nets. Ask your Van Centre for a brochure, call 0800 717131 or download a copy at www.volkswagen-vans.co.uk

* Trimlines – such as Startline, Trendline, Highline and Sportline – are not available for the Transporter chassis cab and double cab

- not available S standard O no-cost option

Options: Comfort and convenience

From cruise control to a multi-function steering wheel, a range of features to make driving even more comfortable

		Stai	tline*	Trendline		Highline		Spo	rtline
		Basic (ex VAT)	Total RRP (inc VAT)	Basic (ex VAT)	Total RRP (inc VAT)	Basic (ex VAT)	Total RRP (inc VAT)	Basic (ex VAT)	Total RRP (inc VAT)
Electric door mirrors									
Electrically heated, adjustable and folding door mirrors	Panel van/kombi Chassis cab/double cab	£110.00 -	£132.00 -	£110.00 -	£132.00 -	£110.00 -	£132.00 -	- -	- -
Electrically heated, adjustable and folding mirrors (body-coloured)	Panel van/kombi Chassis cab/double cab	£220.00 -	£264.00 -	- -	- -	- -	- -	\$ -	\$ -
Headlights and washers									
Xenon headlights With LED daytime running lights. Includes headlamp washer system with heated front washer jets and washer fluid level indicator. Not with exterior package	Panel van/kombi Chassis cab/double cab	£1,060.00 -	£1,272.00 -	£1,060.00 -	£1,272.00 -	£1,060.00 -	£1,272.00 –	£1,060.00 -	£1,272.00 -
Headlight washer system Includes fluid level indicator and heated washer jets	Panel van/kombi Chassis cab/double cab	£180.00 £180.00	£216.00 £216.00	£180.00 -	£216.00 -	£180.00 -	£216.00 -	- -	- -
Rain sensor and automatic dimming rear-view mirror Includes 'leaving/coming home' function	Panel van/kombi Chassis cab/double cab	£195.00 £195.00	£234.00 £234.00	£195.00	£234.00	£195.00	£234.00		
Heated windscreen washer nozzles	Panel van/kombi Chassis cab/double cab	£25.00 £25.00	£30.00 £30.00	£25.00 -	£30.00	£25.00 -	£30.00		
Heated windscreen washer nozzles with fluid-level indicator	Panel van/kombi Chassis cab/double cab	£40.00 £40.00	£48.00 £48.00	£40.00 -	£48.00 -	£40.00 -	£48.00 -	- -	
Exterior packages									
Exterior package Black mirror housings and door handles, fog lights with cornering function and clear glass halogen headlights. Only with tailgate. Not with Xenon headlights	Panel van/kombi Chassis cab/double cab	£325.00 -	£390.00 -	£325.00 -	£390.00 -	£65.00 -	£78.00 -	- -	- -
Exterior package + Body-coloured bumpers, chrome package, clear glass halogen headlights with double reflector, fog lights with front cornering lights, and grille with chrome mouldings and chrome clamp. Only with Xenon headlights	Panel van/kombi Chassis cab/double cab	£805.00 -	£966.00	£390.00 -	£468.00 -	£390.00 -	£468.00 -		
Exterior package for vehicles with rear wing doors Does not include black mirror housings and door handles. Only with rear wing doors with windows	Panel van/kombi Chassis cab/double cab	£265.00 -	£318.00 -	£265.00	£318.00 -	£265.00	£318.00 -		<u>-</u>



Choose cruise control

Cruise control can help reduce the fatigue and stress of sticking to speed limits on long journeys. It also helps reduce the amount of fuel you use by cutting out the acceleration and braking used to maintain a steady road speed.

		Sta	rtline*	Trendline		Highline		Sportline	
		Basic (ex VAT)	Total RRP (inc VAT)	Basic (ex VAT)	Total RRP (inc VAT)	Basic (ex VAT)	Total RRP (inc VAT)	Basic (ex VAT)	Total RRP (inc VAT)
Interior									
Cruise control	Panel van/kombi Chassis cab/double cab	£180.00 £180.00	£216.00 £216.00	S -	S -	S -	\$ -	£180.00 -	£216.00 -
Servotronic speed-dependent power-assisted steering	Panel van/kombi Chassis cab/double cab	£355.00 £355.00	£426.00 £426.00	£355.00	£426.00 -	£355.00 -	£426.00 -	- -	- -
Leather-covered steering wheel, gearknob and gaiter	Panel van/kombi Chassis cab/double cab	£130.00 £130.00	£156.00 £156.00	£130.00	£156.00 -	£130.00 -	£156.00 -	\$ -	\$ -
Multi-function leather-covered steering wheel, gearknob and gaiter With multi-function display and radio/phone controls. Only with trip computer	Panel van/kombi Chassis cab/double cab	£295.00 £300.00	£354.00 £360.00	£170.00 -	£204.00 -	£170.00 -	£204.00 -	- -	
Cab comfort pack Includes: carpet in the cab, storage compartments in the outer sides of the driver/passenger seats, vanity mirrors, sunglasses holder, interior light delay, two reading lights, instrument dimmer, grab handles on A-pillar, two-tone horn and additional noise suppression measures	Panel van/kombi Chassis cab Double cab	£160.00 £160.00 £200.00	£192.00 £192.00 £240.00	\$ - -	\$ - -	\$ - -	S - -	£160.00 - -	£192.00 - -
Smoking pack Includes ashtray, cigarette lighter and cup holder	Panel van/kombi Chassis cab/double cab	£20.00 £20.00	£24.00 £24.00	£20.00	£24.00 -	£20.00	£24.00 –	- -	- -
Sunroof — glass, electric, front Not available on BlueMotion model. Not compatible with roof ventilation/extraction, medium or high roof, bulkhead, or right-hand sliding door. On Trendline and Highline, lashing rings for tough floor covering will be removed	Panel van/kombi Chassis cab/double cab	£490.00 -	£588.00 -	£490.00 -	£588.00 -	£490.00 -	£588.00 -	- -	- -
Waste bin For door pockets in cab	Panel van/kombi Chassis cab/double cab	- £20.00	- £24.00	£20.00	£24.00 -	£20.00	£24.00 –	- -	- -
Storage nets On rear doors	Panel van/kombi Chassis cab/double cab	- -	- -	£40.00 -	£48.00 -	£40.00	£48.00 -	- -	- -
Console on dash Without 12V socket. Requires cab comfort pack	Panel van/kombi Chassis cab/double cab	- £35.00	- £42.00	-		- -	-	- -	



If you want even more choice for cab comfort and convenience, check out our Add Ons accessories range. Ask your Van Centre for a brochure, call 0800 717131 or download yourself a copy at www.volkswagen-vans.co.uk

* Trimlines – such as Startline, Trendline, Highline and Sportline – are not available for the Transporter chassis cab and double cab – not available S standard O no-cost option

Options: **Heating and ventilation**

62 Volkswagen Transporter

Keep control of the temperature in your van with our heating and air-conditioning options

		Star	tline*	Trendline		Highline		Sportline	
		Basic (ex VAT)	Total RRP (inc VAT)	Basic (ex VAT)	Total RRP (inc VAT)	Basic (ex VAT)	Total RRP (inc VAT)	Basic (ex VAT)	Total RRP (inc VAT)
Air-conditioning									
'Climatic' — cab only	Panel van/kombi Chassis cab/double cab	£790.00 £790.00	£948.00 £948.00	£790.00 -	£948.00 -	S -	S -	S -	\$ -
'Climatic' – front only, with rear heater	Panel van/kombi Chassis cab/double cab	£945.00 -	£1,134.00 -	£945.00	£1,134.00 -	£940.00 -	£1,128.00 -	- -	
'Climatic' — front and rear	Panel van/kombi Chassis cab/double cab	£1,210.00 -	£1,452.00 –	£1,210.00 -	£1,452.00 –	£1,200.00 -	£1,440.00 -	- -	
Ventilation accessories									
Charcoal canister For ventilation system	Panel van/kombi Chassis cab/double cab	£20.00 £20.00	£24.00 £24.00	£20.00 -	£24.00 -	£15.00 -	£18.00 -	- -	-
Air cleaner For use in dusty regions. Includes saturation indicator	Panel van/kombi Chassis cab/double cab	£90.00 £95.00	£108.00 £114.00	£90.00	£108.00 -	£90.00	£108.00 -		
Roof ventilation									
Roof ventilation/extraction Not compatible with interior alarm, sunroof or tyre pressure warning light. Vehicle height increased by 11cm (standard roof) or 13cm (medium/high roof)	Panel van/kombi Chassis cab/double cab	£335.00 -	£402.00 -	£335.00 -	£402.00 -	- -	- -	- -	- -
Heaters									
Rear heater Not with Climatic air conditioning – cab only	Panel van/kombi Chassis cab/double cab	£170.00 -	£198.00 -	£170.00 -	£198.00 -	- -	- -	- -	- -
Auxiliary heater Supports the engine to heat the passenger area	Panel van/kombi Chassis cab/double cab	- £270.00	- £324.00			- -		- -	
Auxiliary heater in passenger load compartment Double-cab only	Panel van/kombi Chassis cab/double cab	_ £135.00	- £162.00	- -	- -	- -	- -	- -	

Get an air-con recharge

You may be able to get your air-conditioning system recharged or your pollen filter replaced at your nearest Van Centre to keep them working as they should. Ask your Van Centre for details.

		Star	tline*	Trendline		Highline		Sportline	
		Basic (ex VAT)	Total RRP (inc VAT)	Basic (ex VAT)	Total RRP (inc VAT)	Basic (ex VAT)	Total RRP (inc VAT)	Basic (ex VAT)	Total RRP (inc VAT)
Programmable heaters									
Auxiliary coolant heater with timer Water-based supplementary heater operating as an auxiliary heater. Controlled via the roof-mounted operating display (switch-on time, day of week, temperature). Heat is guided into the vehicle via the heating/air conditioning vents. Heat output depends on coolant temperature – full output is only available when the engine is at operating temperature. Includes second battery with cut-off relay	Panel van/kombi Chassis cab/double cab	£945.00 £940.00	£1,134.00 £1,128.00	£945.00 –	£1,134.00 -	£945.00 -	£1,134.00 -	- -	<u>-</u> -
Auxiliary coolant heater with timer and remote control As above, but adds radio remote control (on/off)	Panel van/kombi Chassis cab/double cab	- £1,160.00	- £1,392.00	£1,160.00	£1,392.00	£1,160.00 -	£1,392.00		<u>-</u>
Programmable parking heater with auxiliary heater Auxiliary heater Auxiliary heater combined with supplementary air heater, which enables the vehicle air to be fully heated when parked and supports the engine to heat the vehicle in cold conditions when driving. Controlled via the roof-mounted operating display (switch-on time, day of week, temperature). Heat is guided into the vehicle via separate vents in the B-pillars. Includes second battery with cut-off relay	Panel van/kombi Chassis cab/double cab	£1,775.00 £1,760.00	£2,130.00 £2,112.00	£1,775.00	£2,130.00	£1,775.00	£2,130.00		-
Programmable parking heater with auxiliary heater and remote control As above, but adds radio remote control (on/off)	Panel van/kombi Chassis cab/double cab	- £2,020.00	- £2,424.00	£2,000.00	£2,400.00 -	£2,000.00 -	£2,400.00 -	_ _	_ _
Programmable parking heater Supplementary air heater which is able to fully heat the air in the vehicle with the ignition switched off. Controlled via the roof-mounted operating display (switch-on time, day of week, temperature). Heat is guided into the vehicle via separate vents in the B-pillars. Includes second battery with cut-off relay	Panel van/kombi Chassis cab/double cab	£1,710.00 £1,510.00	£2,052.00 £1,812.00	£1,770.00	£2,124.00	£1,770.00	£2,124.00 -	-	- -
Programmable parking heater with remote control As above, but adds radio remote control (on/off)	Panel van/kombi Chassis cab/double cab	£1,770.00 -	£2,124.00 -	£1,710.00 -	£2,052.00	£1,710.00 -	£2,052.00 -		- -

Volkswagen Transporter 63

* Trimlines – such as Startline, Trendline, Highline and Sportline – are not available for the Transporter chassis cab and double cab – not available S standard O no-cost option

Options: Seating, trim and upholstery

Improve the comfort and practicality of your Transporter with alternative seat options and a selection of upholstery finishes

		Star	tline*	Tren	dline	Highline		Sportline	
		Basic (ex VAT)	Total RRP (inc VAT)	Basic (ex VAT)	Total RRP (inc VAT)	Basic (ex VAT)	Total RRP (inc VAT)	Basic (ex VAT)	Total RRP (inc VAT)
Seating options									
Heated driver/front passenger seats Only with air-conditioning	Panel van/kombi Chassis cab/double cab	£230.00 £230.00	£276.00 £276.00	£230.00 -	£276.00 -	£230.00 -	£276.00 -	£230.00 -	£276.00 -
Single front passenger seat	Panel van only	0	0	0	0	0	0	-	_
Dual passenger seat	Kombi only	£190.00	£228.00	£190.00	£228.00	£190.00	£228.00	-	-
Dual passenger seat with fold-down tray in backrest Not compatible with armrests and lumbar support for single front passenger seat or heated seats	Panel van Kombi Chassis cab/double cab	£85.00 £260.00 £85.00	£102.00 £312.00 £102.00	£85.00 £260.00	£102.00 £312.00	£85.00 £260.00	£102.00 £312.00	- - -	- - -
Swivelling driver/single passenger seats without height adjustment Trimlines: add armrests for front seats, height/lumbar for driver/single passenger seat and single passenger seat	Panel van Kombi Chassis cab/double cab	£225.00 £330.00	£270.00 £396.00	£225.00 £330.00	£270.00 £396.00	£225.00 £330.00	£270.00 £396.00	- - -	- - -
Swivelling driver's seat Only available with single passenger seat	Panel van/kombi Chassis cab/double cab	- £35.00	- £42.00	- -		- -	-		
Swivelling single passenger seat	Panel van/kombi Chassis cab/double cab	- £165.00	- £198.00	- -		- -	- -	- -	- -
Three-seat rear bench deleted Double-cab only	Panel van/kombi Chassis cab/double cab	- 0	- 0	- -	- -	- -	- -	- -	- -
Armrests for driver's seat	Panel van/kombi Chassis cab/double cab	£55.00 £60.00	£66.00 £72.00	S -	S -	\$ -	S -	S -	\$ -
Armrests for front passenger seat Only available with swivelling seats	Panel van/kombi Chassis cab/double cab	- -	- -	£55.00 -	£66.00 -	£55.00 -	£66.00 -	- -	
Armrests for both front seats Only available with swivelling seats	Panel van/kombi Chassis cab/double cab	£115.00 -	£138.00 -	£115.00	£138.00	£115.00 –	£138.00 -		



Pick the right upholstery Fabric upholstery is terrifically hard-wearing, while leatherette upholstery is great for quicker

		Star	tline*	Tren	dline	Highline		Sportline	
		Basic (ex VAT)	Total RRP (inc VAT)	Basic (ex VAT)	Total RRP (inc VAT)	Basic (ex VAT)	Total RRP (inc VAT)	Basic (ex VAT)	Total RRP (inc VAT)
Seating options (cont.)									
Electric four-way lumbar support for driver's seat Not with single passenger seat or swivelling seats on kombi. Requires armrest for driver's seat to be fitted	Panel van/kombi Chassis cab/double cab	£125.00 £150.00	£150.00 £180.00	£125.00 -	£150.00 -	£125.00 -	£150.00 -	- -	- -
Electric four-way lumbar support for driver and single front passenger seat Requires armrests for driver/front passenger seat, and height adjustment/lumbar support for driver and single front passenger seat. Not with swivelling seats on kombi	Panel van/kombi Chassis cab/double cab	£215.00 £240.00	£258.00 £288.00	£215.00 -	£258.00 -	£215.00 -	£258.00 -	- -	_ _ _
Height adjustment/lumbar support for driver/single front passenger seat On panel van, requires single passenger seat	Panel van/kombi Chassis cab/double cab	£70.00 -	£84.00 -	£70.00 -	£84.00 -	£70.00 -	£84.00 -	- -	- -
Upholstery									
Austin upholstery	Panel van/kombi Chassis cab/double cab	S S	S S	- -	-	- -	- -	- -	- -
Leatherette upholstery	Panel van/kombi Chassis cab/double cab	£30.00 £30.00	£36.00 £36.00	- -	-	- -		- -	
Robust upholstery	Panel van/kombi Chassis cab/double cab	£90.00 £90.00	£108.00 £108.00	£90.00 -	£108.00 -	£90.00 -	£108.00 -	-	- -
'Tasamo' cloth upholstery	Panel van/kombi Chassis cab/double cab	£70.00 £70.00	£84.00 £84.00	S -	S -	\$ -	S -	- -	- -
Flooring									
Carpet flooring in cab Not on BlueMotion models	Panel van/kombi Chassis cab/double cab	£60.00 -	£72.00 -	£60.00 -	£72.00 -	£60.00 -	£72.00 -	- -	- -
No passenger floor covering Deletes step illumination on kombi	Panel van/kombi Chassis cab/double cab	0 -	0 -	0 -	0 -	0 -	0 -	- -	- -




If you want even more seating, trim and upholstery choices, check out our Add Ons accessories range, which includes leather seats and waterproof seat covers. Ask your Van Centre for a brochure, call 0800 717131 or download a copy at www.volkswagen-vans.co.uk

* Trimlines – such as Startline, Trendline, Highline and Sportline – are not available for the Transporter chassis cab and double cab – not available S standard O no-cost option

Options: Safety and security

Parking sensors, airbag packs and sophisticated alarms that enhance the safety of you, your van and its contents

		Sta	rtline*	Trendline		Highline		Sportline	
		Basic (ex VAT)	Total RRP (inc VAT)	Basic (ex VAT)	Total RRP (inc VAT)	Basic (ex VAT)	Total RRP (inc VAT)	Basic (ex VAT)	Total RRP (inc VAT)
Airbags									
Front passenger airbags deleted	Panel van/kombi Chassis cab/double cab	0 -	0 -	0 -	0 -	O -	0 -	- -	-
Side and front curtain airbags Only with single passenger seat	Panel van/kombi Chassis cab/double cab	£255.00 £255.00	£306.00 £306.00	£255.00 -	£306.00 -	£255.00 -	£306.00 -	- -	-
Alarms									
Perimeter alarm with back-up horn Includes second remote key	Panel van/kombi Chassis cab/double cab	£140.00 £140.00	£168.00 £168.00	£140.00 -	£168.00 -	- -	- -	- -	- -
Interior alarm (cab only) and tow-away protection Not compatible with medium or high-roof models, uprated battery/alternator or roof ventilation. Includes second remote key	Panel van/kombi Chassis cab/double cab	£165.00 £165.00	£198.00 £198.00	£165.00	£198.00 -	\$ -	\$ -	\$ -	\$ -
Anti-theft alarm system With backup horn	Panel van/kombi Chassis cab/double cab	£135.00 -	£162.00	£135.00	£162.00	£135.00 -	£162.00	-	
Anti-theft alarm system With passenger compartment control in cab, backup horn and towing protection	Panel van/kombi Chassis cab/double cab	£20.00	£24.00 -	£20.00	£24.00 -	\$ -	\$ -	- -	- -
Lights									
Front fog lights with cornering function	Panel van/kombi Chassis cab/double cab	£275.00 £275.00	£330.00 £330.00	£275.00 -	£330.00 -	S -	S -	S -	S -
Lane Change Assist									
Lane Change Assist Includes rain sensor, auto-dimming rear-view mirror, cruise control and trip computer. Only compatible with short-wheelbase models. Requires tailgate and electric door mirrors to be fitted	Panel van/kombi Chassis cab/double cab	£705.00 –	£846.00 -	£705.00 –	£846.00 -	£705.00 -	£846.00 -	- -	- -



Lane Change Assist

Lane Change Assist makes motorway driving safer by helping to prevent accidents when you want to change lanes. The system monitors your blind spots and warns you of a potentially hazardous situation by flashing warning lights in the exterior mirrors.

		Star	tline*	Trend	dline	Highline		Sportline	
		Basic (ex VAT)	Total RRP (inc VAT)						
Parking aids									
Parking sensors – rear only	Panel van/kombi Chassis cab/double cab	£200.00 -	£240.00 -	S -	S -	S -	S -	S -	\$ -
Parking sensors – front and rear	Panel van/kombi Chassis cab/double cab	£355.00 -	£426.00 -	£155.00 -	£186.00 -	£155.00 -	£186.00 -	£155.00 -	£186.00
Reversing camera Only available with rear tailgate and satellite-navigation	Panel van/kombi Chassis cab/double cab	£485.00 -	£582.00 -	£285.00 -	£342.00	£285.00 -	£342.00		_ _
Reversing camera with parking sensors – rear only Only available with rear tailgate and satellite-navigation	Panel van/kombi Chassis cab/double cab	£685.00 -	£822.00 -	£485.00 -	£582.00 -	£485.00 -	£582.00 -		- -
Reversing camera with parking sensors – front and rear Only available with rear tailgate and satellite-navigation	Panel van/kombi Chassis cab/double cab	£830.00 -	£996.00 -	£630.00 -	£756.00 -	£630.00 -	£756.00 -	- -	<u>-</u>
Warning and emergency lights									
Tyre pressure warning light Not compatible with roof ventilation/extraction or power latching for sliding doors in kombi models	Panel van/kombi Chassis cab/double cab	£55.00 £55.00	£66.00 £66.00	£55.00 -	£66.00 -	£55.00 -	£66.00 -	- -	<u>-</u> -
Other safety and security items									
First aid kit and warning triangle	Panel van/kombi Chassis cab/double cab	£20.00 £25.00	£24.00 £30.00	£20.00	£24.00 -	£20.00	£24.00 -	-	-



Useful security tips

1. Get an alarm

Alarm noise may be enough to scare a thief and prevent a costly break-in.

2. Lock your doors

Even if you're only away from your van for a minute, locked doors deter thieves looking for an easy target.

3. Keep it tidy

Seemingly trivial items can still be bait to thieves. Stow gadgets out of sight or take them with you. Thieves know to look in the glove box, too.

4. Load out of sight

Try and load your van in a secure location. Thieves can linger in public areas for an easy swipe-and-run.

5. Park for visibility

Use well-lit areas. Avoid parking near vehicles or foliage that a thief could use for cover. Parking right up against walls can stop a thief getting in through your van's doors, too.

Options: **Electrical**

Choose these electrical features to give your Transporter a functional and practical edge

		Star	tline*	Tren	dline	Highline		Sportline	
		Basic (ex VAT)	Total RRP (inc VAT)	Basic (ex VAT)	Total RRP (inc VAT)	Basic (ex VAT)	Total RRP (inc VAT)	Basic (ex VAT)	Total RRP (inc VAT)
Alternators and batteries									
Additional 12V socket on dash Included with cab comfort pack	Panel van/kombi Chassis cab/double cab	£35.00 £35.00	£42.00 £42.00	\$ -	\$ -	\$ -	S -	- -	_ _
Uprated battery 450A/95Ah battery. Not with alarms	Panel van/kombi Chassis cab/double cab	£40.00 -	£48.00 -	£40.00 -	£48.00 -	- -	- -	- -	- -
Uprated alternator 180A alternator. Not with air-conditioning	Panel van/kombi Chassis cab/double cab	£70.00 -	£84.00 -	£70.00 -	£84.00 -	-	- -	-	- -
Uprated battery/alternator 450A/95Ah battery/180A alternator. Not with air-conditioning or alarm with interior monitoring	Panel van/kombi Chassis cab/double cab	£105.00 -	£126.00 -	£105.00 -	£126.00	-		- -	- -
Second battery 72Ah	Panel van/kombi Chassis cab/double cab	£190.00 £190.00	£228.00 £228.00	£190.00 -	£228.00 -	£190.00 -	£228.00	-	
Other electrical options									
Digital tachograph Includes dash console. Not on BlueMotion model	Panel van/kombi Chassis cab/double cab	£465.00 £465.00	£558.00 £558.00	£465.00 –	£558.00 -	£465.00 -	£558.00 -	£465.00 -	£558.00 -
Trip computer Included with satellite-navigation	Panel van/kombi Chassis cab/double cab	£235.00 £235.00	£282.00 £282.00	\$ -	S -	\$ -	\$ -	- -	- -
Electrical interface	Panel van/kombi Chassis cab/double cab	£40.00 £40.00	£48.00 £48.00	£40.00 -	£48.00 -	£40.00 -	£48.00 -	- -	_ _



Choose your electrics

Some factory-fit options, such as heaters or air-conditioning, require an uprated battery or alternator to work. Your Van Centre can advise you on the best solution for you.

Want more? Pick an Add On...

The Transporter comes with a wide range of factory-fit options, but you may want something extra. That's where Add Ons comes in

dd Ons is the new name for our extensive range of Volkswagen-approved accessories, available to buy and be fitted at your Van Centre. Whether you want to add extra style to your van, get more out of your cargo bay, convert a work van into a weekend leisure vehicle or add extra audio, phone and sat-nav accessories to your cab, we've got the Add Ons for you.

Help keep it 100% Volkswagen

There are big advantages to purchasing your accessories from Volkswagen. Add Ons have all been designed with Volkswagen in mind, so they're a perfect match for fit and style, and have been designed and developed to be just as rugged, reliable and long-lasting as your vehicle.

Keep your Add Ons covered

Most Add Ons include a two-year warranty. However, if you order and fit them when you buy your a new van, we may be able to extend that to three years to match your vehicle's warranty. Pop into your Van Centre and ask our staff about how much Add Ons can add to your life.







Top five Transporter Add Ons



Kenwood DAB Multimedia system*

Our top-of-the range DAB radio and sat-nav system includes a DVD player and Bluetooth®. It comes as standard on the Transporter Sportline and is available as an Add On for all other models.

* Some functions only work when vehicle is at rest



Rear-bumper cover

Help protect your rear bumper from daily wear and tear and keep it looking good.



Waterproof seat covers

Protect your driver and front-passenger seats from wet and dirt. Not for vehicles with side airbags. (Available in standard, or with Sportline logos)



Polished stainless steel side rails

These rails not only look good, they also protect your van's sills from damage. They're available for short- and long-wheelbase vans, as well as the Sportline models.



18" Sportline Brilliant Silver allovs

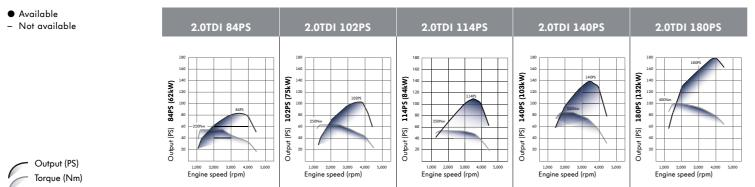
Add extra style with these 8J x 18 alloys, or any of the many other alloys from our Add Ons range.

Data

All the facts and figures you'll need for your vehicle

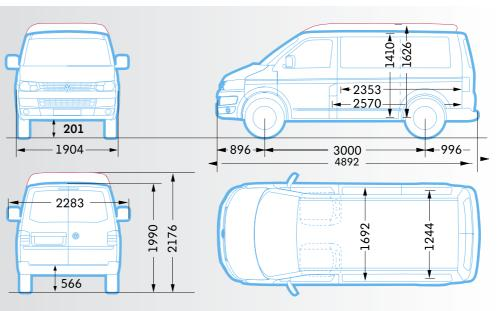
Transporter (all models): **Engines**

	2.0TDI 84PS	2.0TDI 102PS	2.0TDI 114PS	2.0TDI 140PS	2.0TDI 180PS
Engine specifications					
Engine type	Diesel, transverse, w	rater-cooled, in-line, variabl	e turbine geometry turbocho	arger with intercooler	Diesel, transverse, water-cooled, in-line, bi-turbo with intercooler
Mixture preparation/injection method			Common-rail, direct-injectio	n	
EU exhaust emission standard			EURO 5		
Number of cylinders			4		
Cubic capacity			1,968cc		
Output, PS at rpm	84 at 3,500	102 at 3,500	114 at 3,500	140 at 3,500	180 at 4,000
Torque, max. Nm at rpm	220 at 1,250-2,500	250 at 1,500-2,500	250 at 1,500-2,500	340 at 1,750-2,500	400 at 1,500-2,000
Diesel Particulate Filter (DPF)	•	•	•	•	•
5-speed manual gearbox	•	•	•	-	-
6-speed manual gearbox	-	-	-	•	•
7-speed dual-clutch gearbox (DSG)	-	-	_	•	•
Front-wheel drive	•	•	•	•	•
4MOTION® four-wheel drive	-	-	-	•	•
Battery		1	61Ah (330A)	1	'



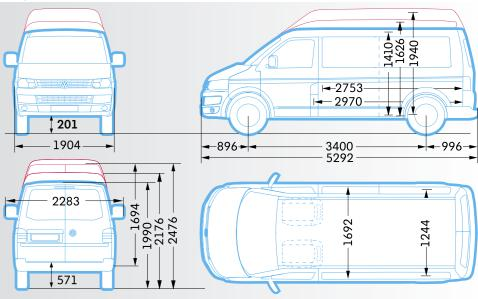
Transporter panel van: **Dimensions**

Short wheelbase



Dimensions (short wheelbase)	Low roof	Medium roof	
Wheelbase	3,000	3,000	
Load compartment			
Length	2,570	2,570	
Width	1,692	1,692	
Width (between wheelhousings)	1,244	1,244	
Height	1,410	1,626	
Area	4.3m ²	4.3m ²	
Volume	5.8m³	6.7m ³	
Sliding side door			
Width	1,020	1,020	
Height	1,284	1,284	
Rear wing doors			
Width	1,486	1,486	
Height	1,305	1,305	
Turning circle (wall to wall)	11.9m	11.9m	

Long wheelbase



Dimensions (long wheelbase)	Low roof	Medium roof	High roof
/heelbase	3,400	3,400	3,400
oad compartment			
ength	2,970	2,970	2,970
Vidth	1,692	1,692	1,692
Vidth (between wheel housings)	1,244	1,244	1,244
eight	1,410	1,626	1,940
rea	5.0m ²	5.0m ²	5.0m ²
olume	6.7m ³	7.8m³	9.3m³
liding side door			
Vidth	1,020	1,020	1,020
eight	1,284	1,284	1,284*
ear wing doors			
Vidth	1,486	1,486	1,486
eight	1,305	1,305	1,694
urning circle (wall to wall)	13.2m	13.2m	13.2m

Dimensions in mm unless otherwise indicated.

* Optional high side sliding door with 1,724mm height is also available

Transporter panel van: Weights

						Sta	rtline	Tren	dline	Hig	hline	Spo	ortline
Mode gross weigh	vehicle	Engine/transmission	Axle load limit front/rear (kg)	Trailer weight braked 12%/ unbraked (kg)	Gross train weight (kg)	Unladen weight [†] (kg)	Payload †(kg)						
Trans	porter p	oanel van											
Short	wheelbas												
T26	2,600	2.0TDI 84PS	1,450 / 1,400	2,200 / 750	4,800	1,848	752	1,882	718	1,910	690	_	_
	2,600	2.0TDI 84PS BlueMotion Technology	1,450 / 1,400	2,200 / 750	4,800	1,860	740	1,894	706	1,918	682	_	_
	2,600	2.0TDI 102PS	1,450 / 1,400	2,200 / 750	4,800	1,848	752	1,882	718	1,910	690	_	-
	2,600	2.0TDI 114PS BlueMotion Technology	1,450 / 1,400	2,200 / 750	4,800	1,860	740	1,894	706	1,918	682	_	
T27	2,700	2.0TDI 114PS BlueMotion	1,500 / 1,550	1,800 / 750	4,300	1,829	871	-	-	-	-	-	_
T28	2,800	2.0TDI 84PS	1,500 / 1,550	2,200 / 750	4,800	1,848	952	1,882	918	1,910	890	_	-
	2,800	2.0TDI 84PS BlueMotion Technology	1,500 / 1,550	2,200 / 750	4,800	1,860	940	1,894	906	1,918	882	_	-
	2,800	2.0TDI 102PS	1,500 / 1,550	2,200 / 750	4,900	1,848	952	1,882	918	1,910	890	-	-
	2,800	2.0TDI 114PS BlueMotion Technology	1,500 / 1,550	2,200 / 750	4,900	1,860	940	1,894	906	1,918	882	-	-
	2,800	2.0TDI 140PS	1,550 / 1,550	2,500 / 750	5,200	1,878	922	1,912	888	1,940	860	-	-
	2,800	2.0TDI 140PS BlueMotion Technology	1,550 / 1,550	2,500 / 750	5,200	1,890	910	1,924	876	1,948	852	-	-
	2,800	2.0TDI 140PS DSG	1,550 / 1,550	2,500 / 750	5,300	1,904	896	1,938	862	1,965	835	-	-
	2,800	2.0TDI 140PS DSG BlueMotion Technology	1,550 / 1,550	2,500 / 750	5,300	1,915	885	1,948	852	1,973	827	-	-
	2,800	2.0TDI 140PS 4MOTION®	1,600 / 1,550	2,500 / 750	5,300	1,993	807	2,027	773	2,055	745	-	-
	2,800	2.0TDI 140PS 4MOTION® BlueMotion Technology	1,600 / 1,550	2,500 / 750	5,300	2,005	795	2,039	761	2,063	737	-	-
	2,800	2.0Bitdi 180PS	1,550 / 1,550	2,500 / 750	5,200	1,914	886	1,948	852	1,971	829	-	-
	2,800	2.0BiTDI 180PS BlueMotion Technology	1,550 / 1,550	2,500 / 750	5,200	1,923	877	1,957	843	1,973	827	-	-
	2,800	2.0Bitdi 180PS DSG	1,550 / 1,550	2,500 / 750	5,300	1,939	861	1,973	827	1,991	809	-	-
	2,800	2.0BiTDI 180PS DSG BlueMotion Technology	1,550 / 1,550	2,500 / 750	5,300	1,947	853	1,980	820	1,997	803	-	-
	2,800	2.0Bitdi 180PS 4MOTION®	1,600 / 1,550	2,500 / 750	5,300	2,016	784	2,050	750	2,073	727	-	-
	2,800	2.0BiTDI 180PS 4MOTION® BlueMotion Technology	1,600 / 1,550	2,500 / 750	5,300	2,025	775	2,059	741	2,075	725	-	-
	2,800	2.0Bitdi 180PS DSG 4MOTION®	1,600 / 1,550	2,500 / 750	5,300	2,042	758	2,076	724	2,094	706	-	-
	2,800	2.0BiTDI 180PS DSG 4MOTION® BlueMotion Technology	1,600 / 1,550	2,500 / 750	5,300	2,050	750	2,083	717	2,100	700	-	

						Sta	rtline	Tren	dline	Hig	hline	Spo	rtline
Mode gross weigh	vehicle	Engine/transmission	Axle load limit front/rear (kg)	Trailer weight braked 12%/ unbraked (kg)	Gross train weight (kg)	Unladen weight [†] (kg)	Payload †(kg)						
Short v	wheelbas	e (cont.)											
T30	3,000	2.0TDI 84PS	1,500 / 1,625	2,200 / 750	4,800	1,848	1,152	1,882	1,118	1,910	1,090	-	-
	3,000	2.0TDI 84PS BlueMotion Technology	1,500 / 1,625	2,200 / 750	4,800	1,860	1,140	1,894	1,106	1,918	1,082	-	-
	3,000	2.0TDI 102PS	1,500 / 1,625	2,200 / 750	4,900	1,848	1,152	1,882	1,118	1,910	1,090	-	-
	3,000	2.0TDI 114PS BlueMotion Technology	1,500 / 1,625	2,200 / 750	4,900	1,860	1,140	1,894	1,106	1,918	1,082	-	-
	3,000	2.0TDI 140PS	1,550 / 1,625	2,500 / 750	5,200	1,878	1,122	1,912	1,088	1,940	1,060	-	-
	3,000	2.0TDI 140PS BlueMotion Technology	1,550 / 1,625	2,500 / 750	5,200	1,890	1,110	1,924	1,076	1,948	1,052	-	-
	3,000	2.0TDI 140PS DSG	1,550 / 1,625	2,500 / 750	5,300	1,904	1,096	1,938	1,062	1,965	1,035	-	-
	3,000	2.0TDI 140PS DSG BlueMotion Technology	1,550 / 1,625	2,500 / 750	5,300	1,815	1,185	1,948	1,052	1,973	1,027	-	-
	3,000	2.0TDI 140PS 4MOTION®	1,600 / 1,625	2,500 / 750	5,300	1,993	1,007	2,027	973	2,055	945	-	-
	3,000	2.0TDI 140PS 4MOTION® BlueMotion Technology	1,600 / 1,625	2,500 / 750	5,300	2,005	995	2,039	961	2,063	937	-	-
	3,000	2.0BiTDI 180PS	1,550 / 1,625	2,500 / 750	5,200	1,814	1,186	1,948	1,052	1,971	1,029	_	-
	3,000	2.0BiTDI 180PS BlueMotion Technology	1,550 / 1,625	2,500 / 750	5,200	1,923	1,077	1,957	1,043	1,973	1,027	_	-
	3,000	2.0BitDI 180PS DSG	1,550 / 1,625	2,500 / 750	5,300	1,939	1,061	1,973	1,027	1,991	1,009	-	-
	3,000	2.0BiTDI 180PS DSG BlueMotion Technology	1,550 / 1,625	2,500 / 750	5,300	1,947	1,053	1,980	1,020	1,997	1,003	-	-
	3,000	2.0Bitdi 180PS 4MOTION®	1,600 / 1,625	2,500 / 750	5,300	2,016	984	2,050	950	2,073	927	_	-
	3,000	2.0BiTDI 180PS 4MOTION® BlueMotion Technology	1,600 / 1,625	2,500 / 750	5,300	2,025	975	2,059	941	2,075	925	_	-
	3,000	2.0Bitdi 180PS DSG 4MOTION®	1,600 / 1,625	2,500 / 750	5,300	2,042	958	2,076	924	2,094	906	-	-
	3,000	2.0BiTDI 180PS DSG 4MOTION® BlueMotion Technology	1,600 / 1,625	2,500 / 750	5,300	2,050	950	2,083	917	2,100	900	-	-
T32	3,200	2.0TDI 102PS	1,600 / 1,720	2,200 / 750	4,900	1,860	1,340	1,894	1,306	1,932	1,268	-	_
	3,200	2.0TDI 114PS BlueMotion Technology	1,600 / 1,720	2,200 / 750	4,900	1,873	1,327	1,907	1,293	1,937	1,263	_	-
	3,200	2.0TDI 140PS	1,650 / 1,720	2,500 / 750	5,200	1,890	1,310	1,924	1,276	1,962	1,238	-	-
	3,200	2.0TDI 140PS BlueMotion Technology	1,650 / 1,720	2,500 / 750	5,200	1,902	1,298	1,937	1,263	1,967	1,233	-	-
	3,200	2.0TDI 140PS DSG	1,650 / 1,720	2,500 / 750	5,300	1,916	1,284	1,950	1,250	1,987	1,213	_	-
	3,200	2.0TDI 140PS DSG BlueMotion Technology	1,650 / 1,720	2,500 / 750	5,300	1,927	1,273	1,960	1,240	1,992	1,208	_	-
	3,200	2.0TDI 140PS 4MOTION®	1,710 / 1,720	2,500 / 750	5,300	2,005	1,195	2,039	1,161	2,077	1,123	-	-
	3,200	2.0TDI 140PS 4MOTION® BlueMotion Technology	1,710 / 1,720	2,500 / 750	5,300	2,017	1,183	2,052	1,148	2,082	1,118	-	-
	3,200	2.0BiTDI 180PS	1,650 / 1,720	2,500 / 750	5,200	1,952	1,248	1,986	1,214	2,002	1,198	1,941	1,259
	3,200	2.0BiTDI 180PS BlueMotion Technology	1,650 / 1,720	2,500 / 750	5,200	1,961	1,239	1,995	1,205	2,004	1,196	_	-
	3,200	2.0BiTDI 180PS DSG	1,650 / 1,720	2,500 / 750	5,300	1,977	1,223	2,011	1,189	2,023	1,177	1,962	1,238
	3,200	2.0BiTDI 180PS DSG BlueMotion Technology	1,650 / 1,720	2,500 / 750	5,300	1,983	1,217	2,018	1,182	2,028	1,172	-	-
	3,200	2.0Bitdi 180PS 4MOTION®	1,710 / 1,720	2,500 / 750	5,300	2,054	1,146	2,088	1,112	2,105	1,095	-	-
	3,200	2.0BiTDI 180PS 4MOTION® BlueMotion Technology	1,710 / 1,720	2,500 / 750	5,300	2,063	1,137	2,097	1,103	2,106	1,094	-	-
	3,200	2.0Bitdi 180PS DSG 4MOTION®	1,710 / 1,720	2,500 / 750	5,300	2,080	1,120	2,114	1,086	2,126	1,074	-	-
	3,200	2.0BiTDI 180PS DSG 4MOTION® BlueMotion Technology	1,710 / 1,720	2,500 / 750	5,300	2,086	1,114	2,121	1,079	2,131	1,069	-	

Volkswagen Transporter 73

[†] Unladen weight and payload figures are calculated with approximately 90% fuel load and a 75kg allowance for driver. The published payload figure is based on a standard specification vehicle.

It does not include any items of optional equipment. Any optional equipment will reduce the payload from the published figure.

Roof load limit 100kg (with two roof carriers) or 150kg (with at least four roof carriers). Only with low roof. Trailer nose weight 100kg.

Transporter panel van: Weights (cont.)

						Sta	rtline	Trer	dline	Hig	hline	Spo	rtline
Model gross weigh	vehicle	Engine/transmission	Axle load limit front/rear (kg)	Trailer weight braked 12%/ unbraked (kg)	Gross train weight (kg)	Unladen weight [†] (kg)	Payload †(kg)						
Long v	vheelbas	е											
T28	2,800	2.0TDI 84PS	1,525 / 1,550	2,200 / 750	4,800	1,905	895	1,939	861	1,968	832	-	_
	2,800	2.0TDI 84PS BlueMotion Technology	1,525 / 1,550	2,200 / 750	4,800	1,917	883	1,951	849	1,974	826	_	_
	2,800	2.0TDI 102PS	1,525 / 1,550	2,200 / 750	4,900	1,905	895	1,939	861	1,968	832	_	_
	2,800	2.0TDI 114PS BlueMotion Technology	1,525 / 1,550	2,200 / 750	4,900	1,917	883	1,951	849	1,974	826	_	_
	2,800	2.0TDI 140PS	1,575 / 1,550	2,500 / 750	5,200	1,935	865	1,969	831	1,998	802	_	_
	2,800	2.0TDI 140PS BlueMotion Technology	1,575 / 1,550	2,500 / 750	5,200	1,947	853	1,981	819	2,004	796	_	_
	2,800	2.0TDI 140PS DSG	1,575 / 1,550	2,500 / 750	5,300	1,960	840	1,994	806	2,021	779	_	_
	2,800	2.0TDI 140PS DSG BlueMotion Technology	1,575 / 1,550	2,500 / 750	5,300	1,971	829	2,005	795	2,030	770	_	-
	2,800	2.0TDI 140PS 4MOTION®	1,600 / 1,550	2,500 / 750	5,300	2,050	750	2,084	716	2,113	687	_	_
	2,800	2.0TDI 140PS 4MOTION® BlueMotion Technology	1,600 / 1,550	2,500 / 750	5,300	2,062	738	2,096	704	2,119	681	_	-
	2,800	2.0BiTDI 180PS	1,575 / 1,550	2,500 / 750	5,200	1,971	829	2,005	795	2,027	773	-	-
	2,800	2.0BiTDI 180PS BlueMotion Technology	1,575 / 1,550	2,500 / 750	5,200	1,980	820	2,014	786	2,029	771	_	-
	2,800	2.0BiTDI 180PS DSG	1,575 / 1,550	2,500 / 750	5,300	1,996	804	2,030	770	2,047	753	_	-
	2,800	2.0BiTDI 180PS DSG BlueMotion Technology	1,575 / 1,550	2,500 / 750	5,300	2,003	797	2,037	763	2,054	746	_	-
	2,800	2.0Bitdi 180PS 4MOTION®	1,600 / 1,550	2,500 / 750	5,300	2,073	727	2,107	693	2,129	671	_	_
	2,800	2.0BiTDI 180PS 4MOTION® BlueMotion Technology	1,600 / 1,550	2,500 / 750	5,300	2,082	718	2,116	684	2,131	669	_	_
	2,800	2.0Bitdi 180PS DSG 4MOTION®	1,600 / 1,550	2,500 / 750	5,300	2,099	701	2,133	667	2,150	650	_	_
	2,800	2.0BiTDI 180PS DSG 4MOTION® BlueMotion Technology	1,600 / 1.550	2,500 / 750	5,300	2,106	694	2,140	660	2,157	643	_	_
T30	3,000	2.0TDI 84PS	1,525 / 1,625	2,200 / 750	4,800	1,905	1,095	1,939	1,061	1,968	1,032	-	-
	3,000	2.0TDI 84PS BlueMotion Technology	1,525 / 1,625	2,200 / 750	4,800	1,917	1,083	1,951	1,049	1,974	1,026	_	-
	3,000	2.0TDI 102PS	1,525 / 1,625	2,200 / 750	4,900	1,905	1,095	1,939	1,061	1,968	1,032	_	-
	3,000	2.0TDI 114PS BlueMotion Technology	1,525 / 1,625	2,200 / 750	4,900	1,917	1,083	1,951	1,049	1,974	1,026	_	-
	3,000	2.0TDI 140PS	1,575 / 1,625	2,500 / 750	5,200	1,935	1,065	1,969	1,031	1,998	1,002	_	-
	3,000	2.0TDI 140PS BlueMotion Technology	1,575 / 1,625	2,500 / 750	5,200	1,947	1,053	1,981	1,019	2,004	996	_	-
	3,000	2.0TDI 140PS DSG	1,575 / 1,625	2,500 / 750	5,300	1,960	1,040	1,994	1,006	2,021	979	_	_
	3,000	2.0TDI 140PS DSG BlueMotion Technology	1,575 / 1,625	2,500 / 750	5,300	1,971	1,029	2,005	995	2,030	970	_	-
	3,000	2.0TDI 140PS 4MOTION®	1,600 / 1,625	2,500 / 750	5,300	2,050	950	2,084	916	2,113	887	_	-
	3,000	2.0TDI 140PS 4MOTION® BlueMotion Technology	1,600 / 1,625	2,500 / 750	5,300	2,062	938	2,096	904	2,119	881	_	-
	3,000	2.0BiTDI 180PS	1,575 / 1,625	2,500 / 750	5,200	1,971	1,029	2,005	995	2,027	973	_	_
	3,000	2.0BiTDI 180PS BlueMotion Technology	1,575 / 1,625	2,500 / 750	5,200	1,980	1,020	2,014	986	2,029	971	_	_
	3,000	2.0BiTDI 180PS DSG	1,575 / 1,625	2,500 / 750	5,300	1,996	1,004	2,030	970	2,047	953	_	_
	3,000	2.0BiTDI 180PS DSG BlueMotion Technology	1,575 / 1,625	2,500 / 750	5,300	2,003	997	2,037	963	2,054	946	_	_
	3,000	2.0Bitdi 180PS 4MOTION®	1,600 / 1,625	2,500 / 750	5,300	2,073	927	2,107	893	2,129	871	_	_
	3,000	2.0BiTDI 180PS 4MOTION® BlueMotion Technology	1,600 / 1,625	2,500 / 750	5,300	2,082	918	2,116	884	2,131	869	_	_
	3,000	2.0Bitdi 180PS DSG 4MOTION®	1,600 / 1,625	2,500 / 750	5,300	2,099	901	2,133	867	2,150	850	-	_
	3,000	2.0BiTDI 180PS DSG 4MOTION® BlueMotion Technology	1,600 / 1,625	2,500 / 750	5,300	2,106	894	2,140	860	2,157	843	_	_

						Sta	rtline	Trer	ıdline	Hig	hline	Spo	rtline
Model gross v weight	ehicle	Engine/transmission	Axle load limit front/rear (kg)	Trailer weight braked 12%/ unbraked (kg)	Gross train weight (kg)	Unladen weight [†] (kg)	Payload †(kg)						
Long w	heelbas	e (cont.)											
T32	3,200	2.0TDI 102PS	1,600 / 1,720	2,200 / 750	4,900	1,917	1,283	1,951	1,249	1,988	1,212	-	-
	3,200	2.0TDI 114PS BlueMotion Technology	1,600 / 1,720	2,200 / 750	4,900	1,929	1,271	1,963	1,237	1,994	1,206	-	_
	3,200	2.0TDI 140PS	1,650 / 1,720	2,500 / 750	5,200	1,947	1,253	1,981	1,219	2,018	1,182	-	_
	3,200	2.0TDI 140PS BlueMotion Technology	1,650 / 1,720	2,500 / 750	5,200	1,960	1,240	1,993	1,207	2,024	1,176	-	-
	3,200	2.0TDI 140PS DSG	1,650 / 1,720	2,500 / 750	5,300	1,973	1,227	2,007	1,193	2,043	1,157	-	_
	3,200	2.0TDI 140PS DSG BlueMotion Technology	1,650 / 1,720	2,500 / 750	5,300	1,983	1,217	2,018	1,182	2,048	1,152	-	-
	3,200	2.0TDI 140PS 4MOTION®	1,710 / 1,720	2,500 / 750	5,300	2,062	1,138	2,096	1,104	2,133	1,067	-	_
	3,200	2.0TDI 140PS 4MOTION® BlueMotion Technology	1,710 / 1,720	2,500 / 750	5,300	2,075	1,125	2,108	1,092	2,139	1,061	-	-
	3,200	2.0BiTDI 180PS	1,650 / 1,720	2,500 / 750	5,200	2,009	1,191	2,043	1,157	2,059	1,141	1,998	1,202
	3,200	2.0BiTDI 180PS BlueMotion Technology	1,650 / 1,720	2,500 / 750	5,200	2,017	1,183	2,052	1,148	2,061	1,139	-	-
	3,200	2.0Bitdi 180PS DSG	1,650 / 1,720	2,500 / 750	5,300	2,034	1,166	2,068	1,132	2,079	1,121	2,018	1,182
	3,200	2.0BiTDI 180PS DSG BlueMotion Technology	1,650 / 1,720	2,500 / 750	5,300	2,041	1,159	2,074	1,126	2,084	1,116	-	-
	3,200	2.0Bitdi 180PS 4MOTION®	1,710 / 1,720	2,500 / 750	5,300	2,111	1,089	2,145	1,055	2,161	1,039	-	-
	3,200	2.0BiTDI 180PS 4MOTION® BlueMotion Technology	1,710 / 1,720	2,500 / 750	5,300	2,119	1,081	2,154	1,046	2,163	1,037	-	-
	3,200	2.0Bitdi 180PS DSG 4MOTION®	1,710 / 1,720	2,500 / 750	5,300	2,137	1,063	2,171	1,029	2,182	1,018	-	-
	3,200	2.0BiTDI 180PS DSG 4MOTION® BlueMotion Technology	1,710 / 1,720	2,500 / 750	5,300	2,144	1,056	2,177	1,023	2,187	1,013	-	-

[†] Unladen weight and payload figures are calculated with approximately 90% fuel load and a 75kg allowance for driver. The published payload figure is based on a standard specification vehicle.

It does not include any items of optional equipment. Any optional equipment will reduce the payload from the published figure.

Roof load limit 100kg (with two roof carriers) or 150kg (with at least four roof carriers). Only with low roof. Trailer nose weight 100kg.

Transporter panel van: Economy and performance

Engine/transmission	Urban mpg (l/100km)1	Extra-urban mpg (l/100km)¹	Combined mpg (l/100km) ¹	Acceleration 0-62 mph (seconds)	Top speed mph (where law permits)	CO ₂ emissions (g/km) ¹
T26, T27, T28, T30 and T32 panel vans with low roof						
2.0TDI 84PS	29.1 (9.7)	44.8 (6.3)	37.7 (7.5)	19.7	91	198
2.0TDI 84PS BlueMotion Technology	32.8 (8.6)	46.3 (6.1)	40.4 (7.0)	19.7	91	184
2.0TDI 102PS	29.1 (9.7)	44.8 (6.3)	37.7 (7.5)	15.3	98	198
2.0TDI 114PS BlueMotion Technology	32.8 (8.6)	46.3 (6.1)	40.4 (7.0)	14.8	101	184
2.0TDI 114PS BlueMotion	40.9 (6.9)	54.3 (5.2)	48.7 (5.8)	14.8	102	153
2.0TDI 140PS	28.8 (9.8)	43.5 (6.5)	36.7 (7.7)	12.2	107	203
2.0TDI 140PS BlueMotion Technology	31.0 (9.1)	46.3 (6.1)	39.2 (7.2)	12.2	107	189
2.0TDI 140PS DSG	27.2 (10.4)	40.9 (6.9)	34.4 (8.2)	12.5	107	216
2.0TDI 140PS DSG BlueMotion Technology	29.7 (9.5)	42.2 (6.7)	36.7 (7.7)	12.5	107	203
2.0TDI 140PS 4MOTION®	27.2 (10.4)	39.8 (7.1)	34.0 (8.3)	13.5	106	219
2.0TDI 140PS 4MOTION® BlueMotion Technology	28.8 (9.8)	42.2 (6.7)	36.2 (7.8)	13.5	106	206
2.0BiTDI 180PS	28.8 (9.8)	42.2 (6.7)	36.2 (7.8)	9.9	119	205
2.0BiTDI 180PS BlueMotion Technology	31.7 (8.9)	44.1 (6.4)	38.7 (7.3)	9.9	119	192
2.0Bitdl 180PS DSG	27.7 (10.2)	40.9 (6.9)	34.9 (8.1)	9.9	119	214
2.0BiTDI 180PS DSG BlueMotion Technology	32.1 (8.8)	40.9 (6.9)	37.2 (7.6)	10.0	119	199
2.0Bitdl 180PS 4MOTION®	26.9 (10.5)	39.2 (7.2)	33.6 (8.4)	10.4	117	221
2.0BiTDI 180PS 4MOTION® BlueMotion Technology	29.4 (9.6)	40.9 (6.9)	35.8 (7.9)	10.4	117	208
2.0BiTDI 180PS DSG 4MOTION®	25.4 (11.1)	37.7 (7.5)	32.1 (8.8)	10.6	117	232
2.0BiTDI 180PS DSG 4MOTION® BlueMotion Technology	29.1 (9.7)	37.7 (7.5)	34.0 (8.3)	10.6	117	219
2.0BiTDI 180PS Sportline	28.8 (9.8)	42.2 (6.7)	36.2 (7.8)	9.9	119	205
2.0BiTDI 180PS Sportline DSG	27.7 (10.2)	40.9 (6.9)	34.9 (8.1)	9.9	119	214

(l/100km)²

44.8 (6.3)

46.3 (6.1)

44.8 (6.3)

46.3 (6.1)

43.5 (6.5)

37.7 (7.5)

40.4 (7.0)

37.7 (7.5)

40.4 (7.0)

36.7 (7.7)

19.8

19.8

15.4

14.9

12.3

Urban mpg (l/100km)¹

29.1 (9.7)

32.8 (8.6)

29.1 (9.7)

32.8 (8.6)

28.8 (9.8)

T28, T30 and T32 panel vans with medium roof

2.0TDI 84PS BlueMotion Technology

2.0TDI 114PS BlueMotion Technology

2.0TDI 84PS

2.0TDI 102PS

2.0TDI 140PS

CO₂ emission

198

184

198

203

Top speed mph

88

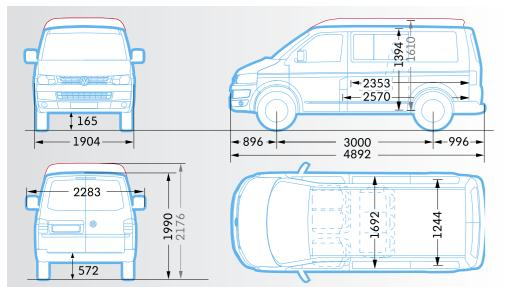
104

^{2.0}TDI 140PS BlueMotion Technology 31.0 (9.1) 46.3 (6.1) 39.2 (7.2) 12.3 104 189 2.0TDI 140PS DSG 27.2 (10.4) 34.4 (8.2) 12.6 103 216 40.9 (6.9) 42.2 (6.7) 2.0TDI 140PS DSG BlueMotion Technology 29.7 (9.5) 36.7 (7.7) 12.6 103 203 219 2.0TDI 140PS 4MOTION® 27.2 (10.4) 34.0 (8.3) 13.6 102 39.8 (7.1) 2.0TDI 140PS 4MOTION® BlueMotion Technology 28.8 (9.8) 13.6 102 206 36.2 (7.8) 42.2 (6.7) 2.0BiTDI 180PS 28.8 (9.8) 10.0 114 205 42.2 (6.7) 36.2 (7.8) 2.0BiTDI 180PS BlueMotion Technology 31.7 (8.9) 38.7 (7.3) 10.0 114 192 44.1 (6.4) 2.0BiTDI 180PS DSG 27.7 (10.2) 34.9 (8.1) 10.1 114 214 40.9 (6.9) 114 2.0BiTDI 180PS DSG BlueMotion Technology 32.1 (8.8) 40.9 (6.9) 37.2 (7.6) 10.1 2.0BiTDI 180PS 4MOTION® 26.9 (10.5) 33.6 (8.4) 10.5 113 221 39.2 (7.2) 10.5 113 208 2.0BiTDI 180PS 4MOTION® BlueMotion Technology 29.4 (9.6) 40.9 (6.9) 35.8 (7.9) 2.0BiTDI 180PS DSG 4MOTION® 25.4 (11.1) 10.7 113 232 37.7 (7.5) 32.1 (8.8) 2.0BiTDI 180PS DSG 4MOTION® BlueMotion Technology 29.1 (9.7) 34.0 (8.3) 10.7 113 219 37.7 (7.5) T28, T30 and T32 panel vans with high roof 2.0TDI 84PS 28.8 (9.8) 40.9 (6.9) 35.8 (7.9) 20.3 208 85 2.0TDI 84PS BlueMotion Technology 32.5 (8.7) 42.2 (6.7) 38.2 (7.4) 20.3 85 195 2.0TDI 102PS 28.8 (9.8) 40.9 (6.9) 35.8 (7.9) 15.5 2.0TDI 114PS BlueMotion Technology 32.5 (8.7) 42.2 (6.7) 38.2 (7.4) 15.0 195 12.7 2.0TDI 140PS 27.7 (10.2) 40.9 (6.9) 34.9 (8.1) 100 214 2.0TDI 140PS BlueMotion Technology 30.4 (9.3) 42.2 (6.7) 12.7 100 199 37.2 (7.6) 2.0TDI 140PS DSG 27.2 (10.4) 38.2 (7.4) 13.0 224 33.2 (8.5) 2.0TDI 140PS DSG BlueMotion Technology 29.7 (9.5) 39.2 (7.2) 35.3 (8.0) 13.0 211 2.0TDI 140PS 4MOTION® 27.2 (10.4) 37.7 (7.5) 14.0 226 32.8 (8.6) 2.0TDI 140PS 4MOTION® BlueMotion Technology 28.5 (9.9) 14.0 214 39.8 (7.1) 34.9 (8.1) 2.0BiTDI 180PS 28.8 (9.8) 39.8 (7.1) 34.9 (8.1) 10.3 109 214 2.0BiTDI 180PS BlueMotion Technology 31.7 (8.9) 40.9 (6.9) 37.2 (7.6) 10.3 109 199 2.0BiTDI 180PS DSG 27.7 (10.2) 38.7 (7.3) 33.6 (8.4) 10.4 109 221 38.7 (7.3) 10.4 208 2.0BiTDI 180PS DSG BlueMotion Technology 32.1 (8.8) 35.8 (7.9) 109 2.0BiTDI 180PS 4MOTION® 26.9 (10.5) 37.2 (7.6) 32.5 (8.7) 10.8 108 229 2.0BiTDI 180PS 4MOTION® BlueMotion Technology 29.4 (9.6) 38.2 (7.4) 10.8 108 216 34.3 (8.2) 2.0BiTDI 180PS DSG 4MOTION® 2.0BiTDI 180PS DSG 4MOTION® BlueMotion Technology

¹The fuel consumption and emission test values shown are in full compliance with the fuel consumption directive 80/1268/EWG

Transporter kombi: **Dimensions**

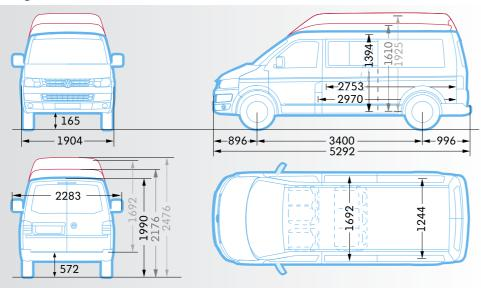
Short wheelbase



Dimensions (short wheelbase)	Low roof	Medium roof
Wheelbase	3,000	3,000
Load compartment		
Length	2,570	2,570
Width	1,692	1,692
Width (between wheelhousings)	1,244	1,244
Height	1,394	1,610
Area	4.3m ²	4.3m ²
Volume	5.8m³	6.7m ³
Sliding side door		
Width	1,020	1,020
Height	1,268	1,268
Rear tailgate		
Width	1,486	1,486
Height	1,295	1,295
Turning circle (wall to wall)	11.9m	11.9m

[☐] Indicates optional roof height. Dimensions in mm unless otherwise indicated

Long wheelbase



Dimensions (long wheelbase)	Low roof	Medium roof	High roof
Wheelbase	3,400	3,400	3,400
Load compartment			
Length	2,970	2,970	2,970
Width	1,692	1,692	1,692
Width (between wheel housings)	1,244	1,244	1,244
Height	1,394	1,610	1,925
Area	5.0m ²	5.0m ²	5.0m ²
Volume	6.7 m ³	7.8m³	9.3m ³
Sliding side door			
Width	1,020	1,020	1,020
Height	1,268	1,268	1,724*
Rear tailgate			
Width	1,486	1,486	-
Height	1,295	1,295	-
Rear wing doors			
Width	_	-	1,486
Height	_	-	1,692
Turning circle (wall to wall)	13.2m	13.2m	13.2m

Transporter kombi: Weights

						Sta	rtline	Tren	dline	Hig	hline	Spo	ortline
Model gross v	vehicle	Engine/transmission	Axle load limit front/rear (kg)	Trailer weight braked 12%/ unbraked (kg)	Gross train weight (kg)	Unladen weight [†] (kg)	Payload †(kg)	Unladen weight † (kg)	Payload †(kg)	Unladen weight [†] (kg)	Payload †(kg)	Unladen weight [†] (kg)	Payload †(kg)
Transp	oorter k	combi											
Short w	vheelbas	Se											
T30	3,000	2.0TDI 84PS	1,500 / 1,600	2,200 / 750	4,800	1,887	1,113	1,902	1,098	1,929	1,071	-	-
	3,000	2.0TDI 84PS BlueMotion Technology	1,500 / 1,600	2,200 / 750	4,800	1,898	1,102	1,913	1,087	1,937	1,063	-	-
	3,000	2.0TDI 102PS	1,500 / 1,600	2,200 / 750	4,900	1,887	1,113	1,902	1,098	1,929	1,071	-	_
	3,000	2.0TDI 114PS BlueMotion Technology	1,500 / 1,600	2,200 / 750	4,900	1,898	1,102	1,913	1,087	1,937	1,063	-	_
	3,000	2.0TDI 140PS	1,550 / 1,600	2,500 / 750	5,200	1,922	1,078	1,937	1,063	1,964	1,036	-	_
	3,000	2.0TDI 140PS BlueMotion Technology	1,550 / 1,600	2,500 / 750	5,200	1,933	1,067	1,948	1,052	1,972	1,028	-	-
	3,000	2.0TDI 140PS DSG	1,550 / 1,600	2,500 / 750	5,300	1,939	1,061	1,954	1,046	1,981	1,019	-	_
	3,000	2.0TDI 140PS DSG BlueMotion Technology	1,550 / 1,600	2,500 / 750	5,300	1,950	1,050	1,964	1,036	1,989	1,011	-	_
	3,000	2.0TDI 140PS 4MOTION®	1,600 / 1,600	2,500 / 750	5,300	2,042	958	2,057	943	2,084	916	_	-
	3,000	2.0TDI 140PS 4MOTION® BlueMotion Technology	1,600 / 1,600	2,500 / 750	5,300	2,053	947	2,068	932	2,092	908	-	_
	3,000	2.0BiTDI 180PS	1,550 / 1,600	2,500 / 750	5,200	1,956	1,044	1,970	1,030	1,992	1,008	-	-
	3,000	2.0BiTDI 180PS BlueMotion Technology	1,550 / 1,600	2,500 / 750	5,200	1,963	1,037	1,978	1,022	1,993	1,007	-	_
	3,000	2.0BiTDI 180PS DSG	1,550 / 1,600	2,500 / 750	5,300	1,973	1,027	1,988	1,012	2,004	996	-	_
	3,000	2.0BiTDI 180PS DSG BlueMotion Technology	1,550 / 1,600	2,500 / 750	5,300	1,980	1,020	1,994	1,006	2,011	989	-	_
	3,000	2.0BiTDI 180PS 4MOTION®	1,600 / 1,600	2,500 / 750	5,300	2,077	923	2,091	909	2,113	887	-	_
	3,000	2.0BiTDI 180PS 4MOTION® BlueMotion Technology	1,600 / 1,600	2,500 / 750	5,300	2,084	916	2,099	901	2,114	886	-	-
	3,000	2.0Bitdi 180PS DSG 4MOTION®	1,600 / 1,600	2,500 / 750	5,300	2,095	905	2,110	890	2,126	874	-	_
	3,000	2.0BiTDI 180PS DSG 4MOTION® BlueMotion Technology	1,600 / 1,600	2,500 / 750	5,300	2,102	898	2,116	884	2,133	867	-	-
T32	3,200	2.0TDI 102PS	1,600 / 1,680	2,200 / 750	4,900	1,899	1,301	1,914	1,286	1,952	1,248	-	-
	3,200	2.0TDI 114PS BlueMotion Technology	1,600 / 1,680	2,200 / 750	4,900	1,910	1,290	1,925	1,275	1,955	1,245	-	_
	3,200	2.0TDI 140PS	1,650 / 1,680	2,500 / 750	5,200	1,934	1,266	1,949	1,251	1,986	1,214	-	_
	3,200	2.0TDI 140PS BlueMotion Technology	1,650 / 1,680	2,500 / 750	5,200	1,945	1,255	1,960	1,240	1,990	1,210	-	_
	3,200	2.0TDI 140PS DSG	1,650 / 1,680	2,500 / 750	5,300	1,952	1,248	1,967	1,233	2,002	1,198	-	_
	3,200	2.0TDI 140PS DSG BlueMotion Technology	1,650 / 1,680	2,500 / 750	5,300	1,962	1,238	1,976	1,224	2,008	1,192	-	_
	3,200	2.0TDI 140PS 4MOTION®	1,700 / 1,720	2,500 / 750	5,300	2,054	1,146	2,069	1,131	2,106	1,094	-	_
	3,200	2.0TDI 140PS 4MOTION® BlueMotion Technology	1,700 / 1,720	2,500 / 750	5,300	2,065	1,135	2,080	1,120	2,110	1,090	-	_
	3,200	2.0BiTDI 180PS	1,650 / 1,680	2,500 / 750	5,200	1,994	1,206	2,008	1,192	2,023	1,177	2,066	1,134
	3,200	2.0BiTDI 180PS BlueMotion Technology	1,650 / 1,680	2,500 / 750	5,200	2,001	1,199	2,015	1,185	2,024	1,176	-	_
	3,200	2.0BiTDI 180PS DSG	1,650 / 1,680	2,500 / 750	5,300	2,011	1,189	2,025	1,175	2,036	1,164	2,078	1,122
	3,200	2.0BiTDI 180PS DSG BlueMotion Technology	1,650 / 1,680	2,500 / 750	5,300	2,016	1,184	2,032	1,168	2,042	1,158	_	_
	3,200	2.0Bitdi 180PS 4MOTION®	1,700 / 1,720	2,500 / 750	5,300	2,115	1,085	2,129	1,071	2,144	1,056	-	_
	3,200	2.0BiTDI 180PS 4MOTION® BlueMotion Technology	1,700 / 1,720	2,500 / 750	5,300	2,122	1,078	2,136	1,064	2,145	1,055	-	-
	3,200	2.0Bitdi 180PS DSG 4MOTION®	1,700 / 1,720	2,500 / 750	5,300	2,133	1,067	2,147	1,053	2,158	1,042	-	_
	3,200	2.0BiTDI 180PS DSG 4MOTION® BlueMotion Technology	1,700 / 1,720	2,500 / 750	5,300	2,138	1,062	2,154	1,046	2,164	1,036	-	_

^{*} With optional high-side sliding door

Transporter kombi: Weights (cont.)

						Startline Trendline		ndline	Highline		Sportline		
Model gross weigh	vehicle	Engine/transmission	Axle load limit front/rear (kg)	Trailer weight braked 12%/ unbraked (kg)	Gross train weight (kg)	Unladen weight † (kg)	Payload †(kg)	Unladen weight [†] (kg)	Payload †(kg)	Unladen weight † (kg)	Payload †(kg)	Unladen weight [†] (kg)	Payload †(kg)
Long v	vheelbas	е											
T32	3,200	2.0TDI 102PS	1,625 / 1,680	2,200 / 750	4,900	1,962	1,238	1,977	1,223	2,014	1,186	-	-
	3,200	2.0TDI 114PS BlueMotion Technology	1,625 / 1,680	2,200 / 750	4,900	1,973	1,227	1,988	1,212	2,018	1,182	-	_
	3,200	2.0TDI 140PS	1,675 / 1,680	2,500 / 750	5,200	1,997	1,203	2,012	1,188	2,049	1,151	-	_
	3,200	2.0TDI 140PS BlueMotion Technology	1,675 / 1,680	2,500 / 750	5,200	2,008	1,192	2,024	1,176	2,121	1,079	-	_
	3,200	2.0TDI 140PS DSG	1,675 / 1,680	2,500 / 750	5,300	2,015	1,185	2,030	1,170	2,066	1,134	-	_
	3,200	2.0TDI 140PS DSG BlueMotion Technology	1,675 / 1,680	2,500 / 750	5,300	2,025	1,175	2,039	1,161	2,138	1,062	_	_
	3,200	2.0TDI 140PS 4MOTION®	1,700 / 1,720	2,500 / 750	5,300	2,117	1,083	2,132	1,068	2,169	1,031	_	_
	3,200	2.0TDI 140PS 4MOTION® BlueMotion Technology	1,700 / 1,720	2,500 / 750	5,300	2,128	1,072	2,144	1,056	2,241	959	_	_
	3,200	2.0BiTDI 180PS	1,675 / 1,680	2,500 / 750	5,200	2,057	1,143	2,071	1,129	2,086	1,114	2,157	1,043
	3,200	2.0BiTDI 180PS BlueMotion Technology	1,675 / 1,680	2,500 / 750	5,200	2,064	1,136	2,078	1,122	2,155	1,045	_	_
	3,200	2.0BiTDI 180PS DSG	1,675 / 1,680	2,500 / 750	5,300	2,074	1,126	2,089	1,111	2,100	1,100	2,170	1,030
	3,200	2.0BiTDI 180PS DSG BlueMotion Technology	1,675 / 1,680	2,500 / 750	5,300	2,079	1,121	2,095	1,105	2,172	1,028	_	_
	3,200	2.0BiTDI 180PS 4MOTION®	1,700 / 1,720	2,500 / 750	5,300	2,178	1,022	2,192	1,008	2,207	993	_	_
	3,200	2.0BiTDI 180PS 4MOTION® BlueMotion Technology	1,700 / 1,720	2,500 / 750	5,300	2,185	1,015	2,199	1,001	2,276	924	_	_
	3,200	2.0Bitdi 180PS DSG 4MOTION®	1,700 / 1,720	2,500 / 750	5,300	2,196	1,004	2,211	989	2,222	978	_	_
	3,200	2.0BiTDI 180PS DSG 4MOTION® BlueMotion Technology	1,700 / 1,720	2,500 / 750	5,300	2,201	999	2,217	983	2,294	906	_	_

Transporter kombi: **Economy and performance**

	Urban mpg	Extra-urban mpg	Combined mpg	Acceleration	Top speed mph	CO ₂ emission
Engine/transmission	(l/100km) ¹	(l/100km)¹	(l/100km)¹	0-62 mph (seconds)	(where law permits)	(g/km)¹
T30 short-wheelbase kombi with low roof						
2.0TDI 84PS	29.7 (9.5)	46.3 (6.1)	38.7 (7.3)	21.1	91	193
2.0TDI 84PS BlueMotion Technology	33.6 (8.4)	47.9 (5.9)	41.5 (6.8)	21.1	91	179
2.0TDI 102PS	29.7 (9.5)	46.3 (6.1)	38.7 (7.3)	16.4	98	193
2.0TDI 114PS BlueMotion Technology	33.6 (8.4)	47.9 (5.9)	41.5 (6.8)	15.9	101	179
2.0TDI 140PS	29.4 (9.6)	44.8 (6.3)	37.7 (7.5)	13.1	108	98
2.0TDI 140PS BlueMotion Technology	31.7 (8.9)	47.9 (5.9)	40.4 (7.0)	13.1	107	184
2.0TDI 140PS DSG	27.7 (10.2)	42.2 (6.7)	35.3 (8.0)	13.0	107	211
2.0TDI 140PS DSG BlueMotion Technology	30.4 (9.3)	43.5 (6.5)	37.7 (7.5)	13.0	107	198
2.0TDI 140PS 4MOTION®	27.7 (10.2)	40.9 (6.9)	34.9 (8.1)	13.6	106	214
2.0TDI 140PS 4MOTION® BlueMotion Technology	29.4 (9.6)	43.5 (6.5)	37.2 (7.6)	13.6	106	199
2.0BiTDI 180PS	29.4 (9.6)	43.5 (6.5)	37.2 (7.6)	10.3	119	199
2.0BiTDI 180PS BlueMotion Technology	32.5 (8.7)	45.6 (6.2)	39.8 (7.1)	10.3	119	187
2.0Bitdl 180PS DSG	27.7 (10.2)	42.2 (6.7)	35.3 (8.0)	10.2	119	211
2.0BiTDI 180PS DSG BlueMotion Technology	32.1 (8.8)	40.9 (6.9)	37.2 (7.6)	10.2	119	188
2.0Bitdl 180PS 4MOTION®	27.7 (10.2)	40.9 (6.9)	34.9 (8.1)	10.6	117	214
2.0BiTDI 180PS 4MOTION® BlueMotion Technology	31.1 (9.4)	42.2 (6.7)	36.7 (7.7)	10.6	117	203
2.0Bitdi 180PS DSG 4MOTION®	25.9 (10.9)	38.7 (7.3)	32.8 (8.6)	10.8	117	226
2.0BiTDI 180PS DSG 4MOTION® BlueMotion Technology	29.1 (9.7)	37.7 (7.5)	34.0 (8.3)	10.8	117	219
T30 short-wheelbase kombi with medium roof						
2.0TDI 84PS	29.7 (9.5)	46.3 (6.1)	38.7 (7.3)	21.2	88	193
2.0TDI 84PS BlueMotion Technology	33.6 (8.4)	47.9 (5.9)	41.5 (6.8)	21.2	88	179
2.0TDI 102PS	29.7 (9.5)	46.3 (6.1)	38.7 (7.3)	16.5	94	193
2.0TDI 114PS BlueMotion Technology	33.6 (8.4)	47.9 (5.9)	41.5 (6.8)	16.0	98	179
2.0TDI 140PS	29.4 (9.6)	44.8 (6.3)	37.7 (7.5)	13.2	104	198
2.0TDI 140PS BlueMotion Technology	31.7 (8.9)	47.9 (5.9)	40.4 (7.0)	13.2	104	184
2.0TDI 140PS DSG	27.7 (10.2)	42.2 (6.7)	35.3 (8.0)	13.1	103	211
2.0TDI 140PS DSG BlueMotion Technology	30.4 (9.3)	43.5 (6.5)	37.7 (7.5)	13.1	103	198
2.0TDI 140PS 4MOTION®	27.7 (10.2)	40.9 (6.9)	34.9 (8.1)	13.7	102	214
2.0TDI 140PS 4MOTION® BlueMotion Technology	29.4 (9.6)	43.5 (6.5)	37.2 (7.6)	13.7	102	199
2.0BiTDI 180PS	29.4 (9.6)	43.5 (6.5)	37.2 (7.6)	10.4	114	199
2.0BiTDI 180PS BlueMotion Technology	32.5 (8.7)	45.6 (6.2)	39.8 (7.1)	10.4	114	187
2.0BiTDI 180PS DSG	27.7 (10.2)	42.2 (6.7)	35.3 (8.0)	10.3	114	211
2.0BiTDI 180PS DSG BlueMotion Technology	32.1 (8.8)	40.9 (6.9)	37.2 (7.6)	10.3	114	188
2.0Bitdi 180PS 4Motion®	27.7 (10.2)	40.9 (6.9)	34.9 (8.1)	10.7	113	214
2.0BiTDI 180PS 4MOTION® BlueMotion Technology	31.1 (9.4)	42.2 (6.7)	36.7 (7.7)	10.7	113	203
2.0Bitdi 180PS DSG 4MOTION®	25.9 (10.9)	38.7 (7.3)	32.8 (8.6)	10.9	113	226
2.0BiTDI 180PS DSG 4MOTION® BlueMotion Technology	29.1 (9.7)	37.7 (7.5)	34.0 (8.3)	10.9	113	219

¹The fuel consumption and emission test values shown are in full compliance with the fuel consumption directive 80/1268/EWG

[†] Unladen weight and payload figures for Transporter kombi models are calculated with 100% fuel load and no driver. The published payload figure is based on a standard-specification vehicle. It does not include any items of optional equipment.

Any optional equipment will reduce the payload from the published figure. Roof load limit 100kg (with two roof carriers) or 150kg (with at least four roof carriers). Only with low roof. Trailer nose weight 100kg.

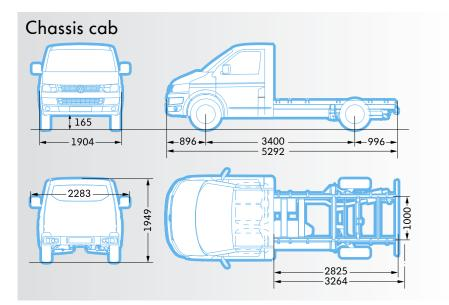
Transporter kombi: Economy and performance (cont.)

Engine/transmission	Urban mpg (l/100km)¹	Extra-urban mpg (l/100km)¹	Combined mpg (I/100km)¹	Acceleration 0-62 mph (seconds)	Top speed mph (where law permits)	CO ₂ emissions (g/km) ¹
T32 short- and long-wheelbase kombi with low roof						
2.0TDI 102PS	29.7 (9.5)	46.3 (6.1)	38.7 (7.3)	16.4	98	193
2.0TDI 114PS BlueMotion Technology	33.6 (8.4)	47.9 (5.9)	41.5 (6.8)	15.9	101	179
2.0TDI 140PS	29.4 (9.6)	44.8 (6.3)	37.7 (7.5)	13.1	107	198
2.0TDI 140PS BlueMotion Technology	31.7 (8.9)	47.9 (5.9)	40.4 (7.0)	13.1	107	184
2.0TDI 140PS DSG	27.7 (10.2)	42.2 (6.7)	35.3 (8.0)	13.0	107	211
2.0TDI 140PS DSG BlueMotion Technology	30.4 (9.3)	43.5 (6.5)	37.7 (7.5)	13.0	107	198
2.0TDI 140PS 4MOTION®	27.7 (10.2)	40.9 (6.9)	34.9 (8.1)	13.6	106	214
2.0TDI 140PS 4MOTION® BlueMotion Technology	29.4 (9.6)	43.5 (6.5)	37.2 (7.6)	13.6	106	199
2.0BiTDI 180PS	29.4 (9.6)	43.5 (6.5)	37.2 (7.6)	10.3	119	199
2.0BiTDI 180PS BlueMotion Technology	32.5 (8.7)	45.6 (6.2)	39.8 (7.1)	10.3	119	187
2.0Bitdl 180PS DSG	28.2 (10.0)	42.2 (6.7)	35.8 (7.9)	10.2	119	208
2.0BiTDI 180PS DSG BlueMotion Technology	32.1 (8.8)	40.9 (6.9)	37.2 (7.6)	10.2	119	188
2.0Bitdl 180PS 4MOTION®	27.4 (10.3)	40.4 (7.0)	34.4 (8.2)	10.6	117	216
2.0BiTDI 180PS 4MOTION® BlueMotion Technology	31.1 (9.4)	42.2 (6.7)	36.7 (7.7)	10.6	117	203
2.0Bitdl 180PS DSG 4MOTION®	25.9 (10.9)	38.7 (7.3)	32.8 (8.6)	10.8	117	226
2.0BiTDI 180PS DSG 4MOTION® BlueMotion Technology	29.1 (9.7)	37.7 (7.5)	34.0 (8.3)	10.8	117	219
T32 long-wheelbase kombi with medium roof						
2.0TDI 102PS	29.7 (9.5)	46.3 (6.1)	38.7 (7.3)	16.5	94	193
2.0TDI 114PS BlueMotion Technology	33.6 (8.4)	47.9 (5.9)	41.5 (6.8)	16.0	98	179
2.0TDI 140PS	29.4 (9.6)	44.8 (6.3)	37.7 (7.5)	13.2	104	198
2.0TDI 140PS BlueMotion Technology	31.7 (8.9)	47.9 (5.9)	40.4 (7.0)	13.2	104	184
2.0TDI 140PS DSG	27.7 (10.2)	42.2 (6.7)	35.3 (8.0)	13.1	103	211
2.0TDI 140PS DSG BlueMotion Technology	30.4 (9.3)	43.5 (6.5)	37.7 (7.5)	13.1	103	198
2.0TDI 140PS 4MOTION®	27.7 (10.2)	40.9 (6.9)	34.9 (8.1)	13.7	102	214
2.0TDI 140PS 4MOTION® BlueMotion Technology	29.4 (9.6)	43.5 (6.5)	37.2 (7.6)	13.7	102	199
2.0BiTDI 180PS	29.4 (9.6)	43.5 (6.5)	37.2 (7.6)	10.4	114	199
2.0BiTDI 180PS BlueMotion Technology	32.5 (8.7)	45.6 (6.2)	39.8 (7.1)	10.4	114	187
2.0Bitdl 180PS DSG	28.2 (10.0)	42.2 (6.7)	35.8 (7.9)	10.3	114	208
2.0BiTDI 180PS DSG BlueMotion Technology	32.1 (8.8)	40.9 (6.9)	37.2 (7.6)	10.3	114	188
2.0Bitdi 180PS 4MOTION®	27.4 (10.3)	40.4 (7.0)	34.4 (8.2)	10.7	113	216
2.0BiTDI 180PS 4MOTION® BlueMotion Technology	31.1 (9.4)	42.2 (6.7)	36.7 (7.7)	10.7	113	203
2.0Bitdi 180PS DSG 4MOTION®	25.9 (10.9)	38.7 (7.3)	32.8 (8.6)	10.9	113	226
2.0BiTDI 180PS DSG 4MOTION® BlueMotion Technology	29.1 (9.7)	37.7 (7.5)	34.0 (8.3)	10.9	113	219

Engine/transmission	Urban mpg (l/100km) ¹	Extra-urban mpg (l/100km) ¹	Combined mpg (I/100km)¹	Acceleration 0-62 mph (seconds)	Top speed mph (where law permits)	CO ₂ emissions (g/km) ¹
T32 long-wheelbase kombi with high roof						
2.0TDI 102PS	29.4 (9.6)	42.2 (6.7)	36.7 (7.7)	16.6	90	203
2.0TDI 114PS BlueMotion Technology	33.2 (8.5)	43.5 (6.5)	39.2 (7.2)	16.1	94	190
2.0TDI 140PS	28.2 (10.0)	42.2 (6.7)	35.8 (7.9)	13.4	100	208
2.0TDI 140PS BlueMotion Technology	31.0 (9.1)	43.5 (6.5)	38.2 (7.4)	13.4	100	195
2.0TDI 140PS DSG	27.7 (10.2)	39.2 (7.2)	34.0 (8.3)	13.3	99	219
2.0TDI 140PS DSG BlueMotion Technology	30.4 (9.3)	40.4 (7.0)	36.2 (7.8)	13.3	99	206
2.0TDI 140PS 4MOTION®	27.7 (10.2)	38.7 (7.3)	33.6 (8.4)	14.1	98	221
2.0TDI 140PS 4MOTION® BlueMotion Technology	29.1 (9.7)	40.9 (6.9)	35.8 (7.9)	14.1	98	208
2.0BitDI 180PS	29.4 (9.6)	40.9 (6.9)	35.8 (7.9)	10.7	109	208
2.0BiTDI 180PS BlueMotion Technology	32.5 (8.7)	42.2 (6.7)	38.2 (7.4)	10.7	109	195
2.0Bitdi 180PS DSG	28.2 (10.0)	39.8 (7.1)	34.4 (8.2)	10.6	109	216
2.0BiTDI 180PS DSG BlueMotion Technology	32.8 (8.6)	39.8 (7.1)	36.7 (7.7)	10.6	109	203
2.0Bitdi 180PS 4MOTION®	27.4 (10.3)	38.2 (7.4)	33.2 (8.5)	11.0	108	224
2.0BiTDI 180PS 4MOTION® BlueMotion Technology	33.6 (9.4)	39.2 (7.2)	35.3 (8.0)	11.0	108	211
T32 short-wheelbase kombi Sportline						
2.0BiTDI 180PS	29.4 (9.6)	43.5 (6.5)	37.2 (7.6)	10.3	119	205
2.0Bitdi 180PS DSG	28.2 (10.0)	42.2 (6.7)	35.8 (7.9)	10.2	119	208

¹The fuel consumption and emission test values shown are in full compliance with the fuel consumption directive 80/1268/EWG

Transporter chassis: Dimensions and weights



Model / gross vehicle weight (kg)		Engine/transmission	Axle load limit front/rear (kg)	Trailer weight braked 12%/ unbraked (kg)	Gross train weight (kg)	Unladen weight [†] (kg)	Payload [†] (kg)	
Transporter chassis cab								
T30	3,000	2.0TDI 84PS	1,525 / 1,680	2,200 / 750	4,800	1,601	1,399	
	3,000	2.0TDI 102PS	1,525 / 1,680	2,200 / 750	4,900	1,601	1,399	
	3,000	2.0TDI 140PS	1,575 / 1,680	2,500 / 750	5,200	1,636	1,364	
	3,000	2.0TDI 140PS DSG	1,575 / 1,680	2,500 / 750	5,300	1,655	1,345	
	3,000	2.0TDI 140PS 4MOTION®	1,600 / 1,680	2,500 / 750	5,300	1,757	1,243	
Transporter chassis cab (with optional factory-fitted dropside body)								
T30	3,000	2.0TDI 84PS	1,525 / 1,680	2,200 / 750	4,800	1,786	1,214	
	3,000	2.0TDI 102PS	1,525 / 1,680	2,200 / 750	4,900	1,786	1,214	
	3,000	2.0TDI 140PS	1,575 / 1,680	2,500 / 750	5,200	1,821	1,179	
	3,000	2.0TDI 140PS DSG	1,575 / 1,680	2,500 / 750	5,300	1,840	1,160	
	3,000	2.0TDI 140PS 4MOTION®	1,600 / 1,680	2,500 / 750	5,300	1,942	1,058	
Wheelbase		3,400mm						

Double cab			
165			
1904	896	3400 ——— 5292 ———	996-
Dimensions in mm unless otherwise			2056 2212

Model / gross vehicle weight (kg)		Engine/transmission	Axle load limit front/rear (kg)	Trailer weight braked 12%/ unbraked (kg)	Gross train weight (kg)	Unladen weight [†] (kg)	Payload [†] (kg)		
Transporter double cab									
T30	3,000	2.0TDI 102PS	1,600 / 1,680	2,200 / 750	4,900	1,734	1,266		
	3,000	2.0TDI 140PS	1,600 / 1,680	2,500 / 750	5,200	1,769	1,231		
	3,000	2.0TDI 140PS DSG	1,600 / 1,680	2,500 / 750	5,300	1,788	1,212		
	3,000	2.0TDI 140PS 4MOTION®	1,600 / 1,680	2,500 / 750	5,300	1,889	1,111		
Transporter double cab (with optional factory-fitted dropside body)									
T30	3,000	2.0TDI 102PS	1,600 / 1,680	2,200 / 750	4,900	1,883	1,117		
	3,000	2.0TDI 140PS	1,600 / 1,680	2,500 / 750	5,200	1,918	1,082		
	3,000	2.0TDI 140PS DSG	1,600 / 1,680	2,500 / 750	5,300	1,937	1,063		
	3,000	2.0TDI 140PS 4MOTION®	1,600 / 1,680	2,500 / 750	5,300	2,038	962		
Wheelbase 3,400mm		Turning circle (wall to wall)				13.2m			

[†] Unladen weight and payload figures for Transporter chassis models are calculated with 100% fuel load and no driver. The published payload figure is based on a standard-specification vehicle. It does not include any items of optional equipment. Any optional equipment will reduce the payload from the published figure.

Transporter chassis: **Economy and performance**

	Urban mpg	Extra-urban mpg	Combined mpg	Acceleration	Top speed mph	CO ₂ emissions		
Engine/transmission	(l/100km) ¹	(l/100km)¹	(l/100km)¹	0-62 mph (seconds)	(where law permits)	(g/km)¹		
Transporter chassis cab								
2.0TDI 84PS	28.8 (9.8)	40.9 (6.9)	35.8 (7.9)	19.5	83	208		
2.0TDI 102PS	28.8 (9.8)	40.9 (6.9)	35.8 (7.9)	15.2	88	208		
2.0TDI 140PS	27.7 (10.2)	40.9 (6.9)	34.9 (8.1)	12.4	97	214		
2.0TDI 140PS DSG	27.2 (10.4)	38.2 (7.4)	33.2 (8.5)	12.3	96	224		
2.0TDI 140PS 4MOTION®	27.2 (10.4)	37.7 (7.5)	32.8 (8.6)	13.0	95	226		
Transporter chassis cab (with optional factory-fitted dropside body)								
2.0TDI 84PS	28.8 (9.8)	40.9 (6.9)	35.8 (7.9)	19.5	83	208		
2.0TDI 102PS	28.8 (9.8)	40.9 (6.9)	35.8 (7.9)	15.2	88	208		
2.0TDI 140PS	27.7 (10.2)	40.9 (6.9)	34.9 (8.1)	12.4	97	214		
2.0TDI 140PS DSG	27.2 (10.4)	38.2 (7.4)	33.2 (8.5)	12.3	96	224		
2.0TDI 140PS 4MOTION®	27.2 (10.4)	37.7 (7.5)	32.8 (8.6)	13.0	95	226		
Transporter double cab								
2.0TDI 102PS	28.8 (9.8)	40.9 (6.9)	35.8 (7.9)	15.9	89	208		
2.0TDI 140PS	27.7 (10.2)	40.9 (6.9)	34.9 (8.1)	12.7	98	214		
2.0TDI 140PS DSG	27.2 (10.4)	38.2 (7.4)	33.2 (8.5)	12.6	98	224		
2.0TDI 140PS 4MOTION®	27.2 (10.4)	37.7 (7.5)	32.8 (8.6)	13.5	96	226		
Transporter double cab (with optional factory-fitted dropside body)								
2.0TDI 102PS	28.8 (9.8)	40.9 (6.9)	35.8 (7.9)	15.9	89	208		
2.0TDI 140PS	27.7 (10.2)	40.9 (6.9)	34.9 (8.1)	12.7	98	214		
2.0TDI 140PS DSG	27.2 (10.4)	38.2 (7.4)	33.2 (8.5)	12.6	98	224		
2.0TDI 140PS 4MOTION®	27.2 (10.4)	37.7 (7.5)	32.8 (8.6)	13.5	96	226		

¹The fuel consumption and emission test values shown are in full compliance with the fuel consumption directive 80/1268/EWG

Support

Keeping you - and your van - on the road and working

Full support right from the start

We want to make sure that using your van is as hassle-free and cost-efficient as possible, so every vehicle comes with a three-year warranty and a choice of finance, servicing and insurance options. It all helps to keep the big issues covered

A three-year warranty that lasts 100,000 miles

All Volkswagen Commercial Vehicles get a three-year, 100,000-mile warranty* - and so do any factory-fit options that you buy. The vehicle warranty is made up of:

- A two-vear manufacturer's warranty with unlimited mileage
- A third-vear Van Centre warrantv. up to a maximum of 100,000 miles*

Even if you exceed 100,000 miles during your first two years, the manufacturer's two-year warranty will still be valid.

Want cover for longer?

You can extend your vehicle warranty online or by phone. You can choose Comprehensive or Major Component cover and either one-off or monthly payments, Call **0845 641 9712** or visit www.volkswagencvwarranty.co.uk.



Van Centres – always there for you

Our dedicated Van Centre network is at the core of everything we do. with more than 100 Van Centres and Authorised Repairers throughout the UK.

Our Van Centre network offers a wide range of services, from MOTs to accessories, servicing and fully-fitted parts. Not only that, but we use Volkswagen quality parts and you get dedicated staff who understand your vans intimately. So pop in for a coffee and a chat, and find out what your Van Centre can do for you.

Service options designed to fit your business perfectly

It's only natural that you want to keep your vehicle running at its best. Getting it serviced at a Volkswagen Van Centre is a great way to ensure that's exactly what happens. When it comes to servicing, we know every business has different needs. That's why we've developed three different service options for you to choose from:

- Pay Monthly
- Pay Upfront
- Pay On-Demand

Whichever suits your business best, you can rest assured that when you book in your vehicle, it'll be looked at by Volkswagen-trained technicians and that they'll use only Volkswagen quality parts. What's more, there's a two-year warranty on the parts and one-year on labour.

For more details visit www.volkswagen-vans.co.uk/service or call 0800 717131 to learn more.

Turn the page to learn more about our Van Centre network

Volkswagen Insurance keeps you covered*

Volkswagen Commercial Vehicle Insurance can provide you with cost-effective, comprehensive motor insurance. Look at some of the benefits:

- Seven-day free cover to allow you to drive your vehicle away
- All repairs performed by approved repairers
- Volkswagen quality parts on all repairs
- Courtesy vehicle provided during repair following an accident
- Cover for breakage and damage
- Tools-in-transit cover (up to £1,000)
- In-vehicle personal belongings cover (up to £500)
- Vehicle recovery
- 60-day European Union cover
- Legal expenses cover up to £100,000

We also offer a range of gap insurance products. These help you replace your vehicle or protect you from any financial shortfall if it is written off.

For more details visit www.insurewithvwcv.co.uk call **0800 316 7896** or pop into your Van Centre and ask for a Finance brochure.

* Terms and conditions apply

Flexible Finance that makes things affordable

We can also make buying a new van more affordable in the first place. Speak to us about our selection of finance options, which include:

- Contract hire
- Finance lease
- Hire purchase - Lease purchase



Three years' Roadside Assistance

Sometimes, the unexpected happens. If it does, your new Volkswagen comes with an unlimited-mileage recovery and assistance package. It lasts the same three years as your warranty and operates 24 hours a day. 365 days a year.

Cover is available across the UK and most of Europe. Our fully trained technicians can diagnose most problems at the roadside and they use Volkswagen quality parts.

Learn more

Visit your Van Centre to get a Volkswagen Roadside Assistance handbook, visit

www.volkswagen-vans.co.uk/roadside or call **0800 77 71 72**

7 ways your Van Centre can help you

Make full use of your nearest Van Centre - it's full of Volkswagen experts who know your vehicle better than anyone and who can help you to get the best out of it

1. Picking a van that's perfect for your needs

We know that choosing your next van or passenger carrier is a big decision. You want a vehicle that works as hard as you do, both now and for the long-term – one that's versatile, cost-effective and reliable. We're here to help make your choice easier.

Our Van Centre experts can offer advice on every model in the range and help you pick the right vehicle and factory-fit options for your business. They can also advise you on the best finance packages to ensure that your payments make financial sense





4. Add Ons designed to help you get more from your van

Perhaps you've bought a van and your need have changed - maybe you need a towbar or a roof rack, or perhaps you want to give your van some extra style. That's where Add Ons comes in. Add Ons is an extensive range of Volkswagen-approved accessories, available to buy and be fitted at your local Van Centre. We've got everything from towbars to tailgate spoilers, load nets to leather seats and sat-nav systems to stunning alloy wheels.



5. Taking the worry out of tyres

Why run around looking for a fitter who has your tyres in stock? Let us fit new tyres when your van is in for its service and it'll keep your van off the road for less time. We have a huge range of tyres for all Volkswagen vans from economy to premium brands, including winter tyres.



6. Express Visual Checks - peace of mind for free

Your Van Centre or Authorised Repairer can give your vehicle a free, 29-point Express Visual Check for complete peace of mind. You'll be given a comprehensive report, with the results clearly explained, and your technician will talk you through what work may need to be done in the future, so that you can plan ahead and budget for it. If something needs urgent attention, you can get a precise quote before any work is done – and all the Volkswagen parts are covered by a two-year warranty.

7. Fully fitted parts for a fixed price – and not a penny more

The pricing of all our Volkswagen quality parts is straightforward and clear, so you know exactly how much you're paying. Even better, when they're fitted by trained technicians at a Van Centre or Authorised Repairer they come with two years' warranty and 12 months warranty on labour. If your van is over five years old, ask us about our Economy Parts range – a great-value way to help keep your vehicle 100% Volkswagen.



What else can we do?

Loads! Just pop into any Van Centre and ask us. For example, we may be able to point you to a local signwriter, recharge your air-conditioning, or answer any queries about your vehicle. Whatever it may be, we're here for you.

C To find your nearest Van Centre, visit www.volkswagen-vans.co.uk or call 0800 717131

Notes Scribble any queries you have here so you don't forget them

The small print and the footnotes

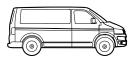
Print processes do not allow exact reproduction of the paint and upholstery colours. Some of the vehicles shown are European specification and may be fitted with optional equipment or accessories that are available at extra charge.

All data given and specifications are in accordance with information available at the time of going to print and are subject to change without notice. Vehicles not in current UK stock and customer order vehicles may take a number of weeks for delivery. Certain combinations of vehicle specifications and factory-fitted extras are not compatible and therefore all orders received are subject to confirmation. Models, factory-fitted options and paint and upholstery options subject to availability. Please check details and availability with an appropriate authorised Volkswagen Van Centre at the time of ordering.

Volkswagen Commercial Vehicle Finance is a trading name of Volkswagen Financial Services (UK) Limited. Finance subject to status, and available to over 18s only.

Full details of Volkswagen warranties are available from your authorised Volkswagen Van Centre or Van Service Centre.

Volkswagen Commercial Vehicle Insurance is a trading name of Volkswagen Insurance Service (Great Britain) Limited, an appointed representative of Volkswagen Financial Services (UK) Limited, Brunswick Court, Yeomans Drive, Blakelands, Milton Keynes MK14 51R. Registered in England number 2835230. Volkswagen Commercial Vehicle Insurance is sold, underwritten and administered by Allianz Insurance plc registered in England number 84638. Registered office 57 Ladymead, Guildford, Surrey GU1 1DB. Volkswagen Financial Services (UK) Limited and Allianz Insurance plc are not part of the same corporate group



Get in touch with the experts

To find your nearest Van Centre call 0800 717 131 or visit www.volkswagen-vans.co.uk



Issue: January 2014

Printed in the UK, 2 January 2014. CVW711TRVANS
This brochure supersedes all previous publications