

The Transporter















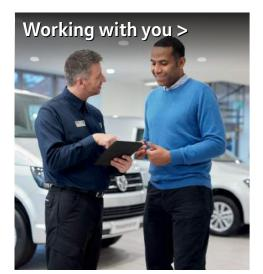









Contents.



Assistance systems >
























































Volkswagen Commercial Vehicles' Van Centres. Working with you.

It's more than a van to you. You're more than a customer to us.

We know that when you choose Volkswagen Commercial Vehicles, you're looking for more than just four walls on four wheels. You want a van that looks after itself while you take care of business. A vehicle that makes a statement, as well as a delivery. An investment for the future that makes a difference today.

To us, you're a partner.

By being there to get to know how you work and what you need, we can offer you more – supporting your plans year after year. It means a partnership that lasts as long as your ownership, with a vehicle and a team that's with you for the journey.

Our dedicated network of Van Centres. Over 70 Van Centres and 24 Authorised Repairers means you're only around 45 minutes on average from our door.





Everything for the job... ...and the journey.

The right van.

We're commercial vehicle experts and finding the right van for your business is what makes us tick. We'll guide you through the range, take you on a test drive and cover all the options.

The right accessories.

From mudflaps to sat navs, plylining to roof racks, we'll work with you to create the perfect van – keeping everything 100% Volkswagen to aid high residuals.

The right finance.

Every business is different, so we stay flexible, with a range of finance packages to choose from. Depending on your preference, we'll go through the options to find the one that suits you best.

The right support.

Nothing matters more than keeping you mobile, so our servicing options are built around you. You'll also enjoy three-years' free Roadside Assistance with your new van.

The right service.

We understand it's the little things that make the difference, so we set high standards. We'll call you when we say, keep you informed on delivery dates and support you long after purchase.

And there's more...

We offer a lot more than you might think. From cost-effective van rental or an air conditioning recharge, to a wide selection of premium and budget replacement tyres, if we're not able to help, we'll try and point you in the right direction!

For more information on accessories, finance, service, support and warranties, please refer to the Service and warranties section

















































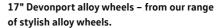




Professional from every angle. Design.

The Transporter succeeds in catching the eye. With its assured styling and defined contours giving the design a striking look, the Transporter makes a real statement. While the front delivers a bold stance with purposeful headlights and bumper, the rear features elegantly sculptured rear light clusters. Additional highlights include a chrome strip on the radiator grille, stylish side indicators and a range of attractive alloy wheels.







Optional low energy LED rear light clusters.



Optional low energy LED headlights.

Working

4MOTION

Rear door &

Transporter

Startline

Edition

Sportline

Chassis

Audio &

Technical

Offers &

trim &

upholstery





















Style, comfort and quality. **Interior.**



Designed to impress, the Transporter is packed with features that benefit comfort, convenience and offer assistance while you work. Step inside and you'll find a stylish dashboard with plenty of storage solutions and a quality finish. Everything within the cab has been carefully thought through – from ergonomic seating, to controls and functions that are arranged to be within easy reach.

Combining the use of robust materials and meticulous production methods, the Transporter's interior is designed to stand the test of time. Add to this a broad selection of radio and infotainment systems featuring up-to-the-minute technology – including standard DAB+ radio and Bluetooth®, not to mention the latest advances in safety, and you'll discover the Transporter is a comfortable and enjoyable place to spend your working day.

Transporter kombi



Trendline









Paint, trim & upholstery Wheels

Audio & comms

Technical information

Price list

Offers & Service & finance warranties






















Radio and infotainment.





Optional Composition Media DAB+ radio system.

Radio and navigation.

The latest-generation devices are available, including the standard Composition Colour touch-screen DAB+ radio system, optional Composition Media DAB+ radio system, as well as the optional Discover Media navigation system.

Voice control. 1

Available as an option, the voice control system allows you to operate the telephone, navigation and audio functions without taking your hands off the steering wheel.

App-Connect.²

Available as an option with the Composition Media DAB+ radio system or Discover Media navigation system. App-Connect allows you to operate certain apps by 'mirroring' the screen of your smartphone on the radio system's colour touch-screen display. Standard on the new Transporter Edition model.

Connectivity.

Available as an option with the Composition Media DAB+ radio system or Discover Media navigation system. External media devices, such as MP3 players, can be connected via an additional USB port. Furthermore, the standard mobile phone interface offers a Bluetooth® hands-free speaking system.

- 1 The 'Voice' control button on the optional Composition Media DAB+ radio system or Discover Media navigation system is only enabled when ordered in conjunction with the optional Voice control system.
- 2 The 'App' control button on the optional Discover Media navigation system is only enabled when ordered in conjunction with the optional App-Connect system.









Trendline











Paint,

trim &


upholstery





Audio & Technical information Price list

Offers & Service & finance warranties





















Your safety is our priority. Safety systems.

Your safety is vital, so we ensure that a long list of safety and security features are built into every vehicle we produce. Since we first introduced structural safety features on commercial vehicles over 35 years ago, Volkswagen has maintained a policy of continuous safety development. Every Volkswagen model incorporates a range of both active and passive safety features, to help ensure the safety and security of both you and your load.

With the vehicle's design contributing to safety, occupants are securely enclosed within a rigid safety cell with crumple zones to absorb crash energy, while the chassis and suspension are designed for excellent directional stability and handling. Features such as Anti-lock Braking System (ABS), Electronic Brakeforce Distribution (EBD), Electronic Stabilisation Programme (ESP), driver and passenger front airbags, electric seatbelt tensioners, Automatic Post-Collision Braking System and Front Assist with City Emergency Braking are fitted as standard.

For additional security and protection, an electronic immobiliser and remote central locking with dead locking and internal locking button are standard, while optional features such as anti-theft devices, front and rear parking sensors, LED headlights, 4MOTION all-wheel drive, automatic rain-sensing wipers and front fog lights with integrated cornering lights all offer additional peace-of-mind.





Electronic Stabilisation Programme (ESP).

Designed to prevent the vehicle from swerving in critical driving conditions by controlled and targeted intervention in the brake and engine management. This helps to maximise directional stability.



Anti-lock Braking System (ABS).

Designed to prevent wheels from locking up and assist manoeuvrability of the vehicle under heavy braking.



Traction Control System (TCS).

Aids smooth starts and acceleration by reducing wheel-spin. The system also incorporates the Electronic Differential Lock (EDL) and makes up part of the Electronic Stabilisation Programme (ESP).



Electronic Differential Lock (EDL).

Allows smooth starts on slippery or loose road surfaces. If one wheel starts to spin, EDL is designed to brake the wheel as necessary, directing power to the wheel with greater traction.



Driver and passenger front airbags are standard. They offer occupants improved protection in the event of head-on impacts.



Seatbelt warning.

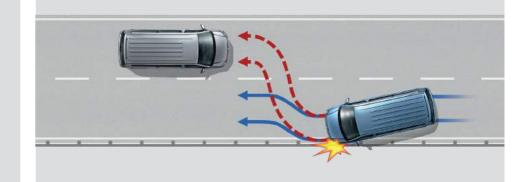
The seatbelt warning reminds the driver that their seatbelt is not fastened. Audio and visual signals are used to request that the seatbelt is fastened before driving.





Automatic Post-Collision Braking System.

Standard on all Transporter models, it triggers braking after a collision, with the aim of preventing secondary collisions.



Rusiness

Startline

Highline

Trendline

Edition

Chassis

upholstery

Paint

trim &

& oibuA

Technical information





















Prepared for any scenario.

Driver assistance systems.

To help ensure every journey ends as stress-free as it begins, the Transporter is equipped with a number of systems - all of which are activated in critical situations as a preventative measure. Add to this a variety of innovative driver assistance systems and you'll discover the Transporter offers high levels of safety and peace-of-mind.





Optional parking sensor display.

Optional rear-view camera display.



Available as an option, cruise control maintains the selected speed.



Driver Alert System.

Fitted as standard, the Driver Alert System registers deviation from normal steering patterns and uses visual and acoustic warnings to recommend that the driver takes a break.



Brake Assist.

Fitted as standard, the system registers the speed at which the brake pedal is pressed. During emergency braking, it helps ensure full brake pressure is applied more quickly.



Daytime running lights.

Fitted as standard, daytime running lights offer increased visibility. For extra driver convenience, the dipped beam headlights are automatically switched on when you start your vehicle.



Hill Hold Assist.

Fitted as standard, the convenient Hill Hold Assist helps to prevent your vehicle from rolling back when pulling away on an incline. The hold operates for approximately two seconds.



Tyre pressure monitoring.

The optional tyre pressure monitoring display (standard on kombi) activates a warning signal to highlight significant changes in tyre pressure. This lets the driver know that the tyre pressure should be checked as soon as possible.





Startline Trendline









Chassis

Paint. trim & upholstery

& oibuA

information

Technical






















An intelligent driving experience.

Assistance when you need it.





Front Assist with City Emergency Braking System.

The standard Front Assist area monitoring system with City Emergency Braking System detects critical distances, warns of hazardous situations and when necessary, triggers emergency braking.



Adaptive Cruise Control (ACC).

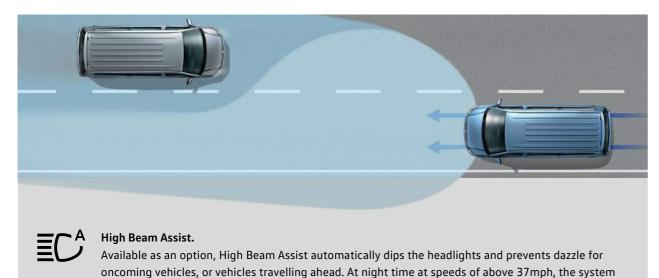
Available as an option, Adaptive Cruise Control (ACC) uses a front radar to measure the distance (up to 120m) and speed relative to vehicles driving ahead. It automatically regulates the pre-set distance.

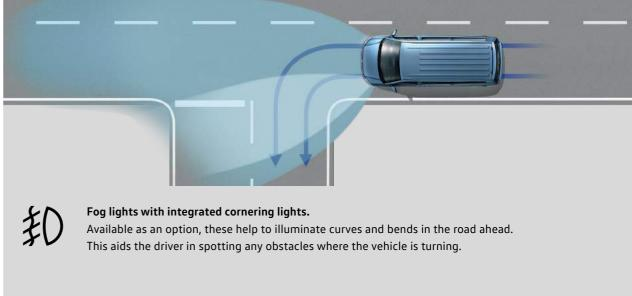




Lane Change Assist - Side Scan.

Available as an option on short wheelbase models only, Side Scan displays a warning signal on the exterior mirror as soon as one of its sensors detects a vehicle in a blind spot during a lane change.





Interior

4MOTION

automatically switches the headlights to high-beam.

Rear door &

Transporter panel van

Transporter

kombi

Startline

Trendline

Highline

Edition

Sportline

Chassis

upholstery

Paint.

trim &

& oibuA

Technical information























Get to grips with hard work. **4MOTION** all-wheel drive.

The Transporter offers a number of innovative features to help retain traction, optimum handling and outstanding steering response when encountering poor surface conditions.

4MOTION all-wheel drive.

The advantage of the Haldex clutch for the 4MOTION all-wheel drive is an improvement to vehicle handling and dynamics.

4MOTION all-wheel drive with DSG.

The Transporter is the only vehicle in its class that's available with 4MOTION all-wheel drive and a 7-speed, dual clutch direct shift gearbox (DSG). Available as an option, this combination enables smooth driving on rugged terrain, thanks to its fully automatic gear changes.

Mechanical differential lock.

The optional mechanical differential lock is available for the rear axle together with optional 4MOTION all-wheel drive. This helps to maintain traction when you encounter adverse conditions, such as rain, snow, mud or gravel.

Interior

Assistance

Rear door & load space

Transporter panel van

Rusiness

Transporter kombi

Startline Trendline Highline

Edition

Chassis

upholstery

Paint,

trim &

& oibuA

Technical information

Offers & warranties





















Helping to make work easier.

Rear door solutions.

With two wheelbases and three roof heights, there's plenty of choice when it comes to space and access. What's more, with its legendary build-quality, together with robust hinges, handles and locks, all Transporters are designed to take the rigours of the working day in their stride. We also know that flexibility is important for any business, so every Transporter is available with a choice of either a large tailgate or versatile rear wing doors - with the option to specify 250° opening angle hinges on long wheelbase models. Both are available glazed or in solid metal for added security. With a low load bed, combined with a generous rear opening width of 1,473mm and maximum load height of 1,940mm for high roof models, you'll discover that whichever solution you choose, the Transporter is designed to make load access easy and convenient.




Rear wing doors with heated windows. Optional on kombi.



Tailgate with window. Standard on kombi. no cost option on panel van.

Tailgate without window. No cost option for panel van and kombi.



High roof featuring high rear wing doors with windows. Optional on kombi.

Optional high roof featuring high rear wing doors without windows.



Paint.

trim &





















The space to tackle large and difficult jobs. Load space solutions.



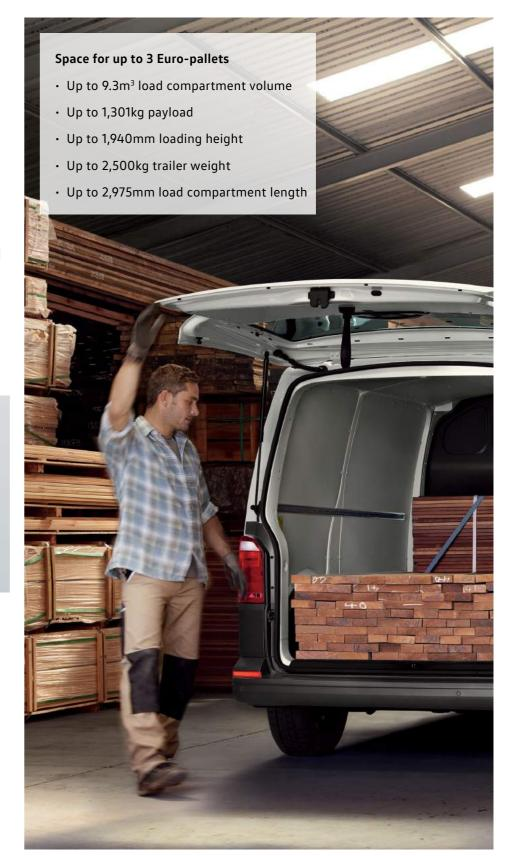
All Transporter models provide a spacious load compartment with volumes ranging from 5.8m³ for the short wheelbase low roof, to 9.3m³ for the long wheelbase high roof. If you require the flexibility to carry both cargo and crew, then the versatile kombi is the answer. With its rear seats removed, the kombi offers near identical levels of usable space. While the standard specification includes multiple load-lashing rings, sturdy painted load floors on panel vans and rubber floor coverings on the kombi. It's the Transporter's range of optional bulkheads, robust load floor coverings, storage solutions, ventilation and electrical upgrades – not to mention its range of Volkswagen accessory 'Add Ons', that help it to tackle virtually any job.







- **01** Rubber load floor covering (standard on kombi) with load-lashing rings.
- **02** Optional full-height bulkhead with window.
- **03** Optional load compartment heating system.

























Audio & comms

k Techr

l Price li

t Offers &





















So which model do you need?

Choose your van.

Your van.

You probably already have an idea about what you need from your ideal van and what you'll need to carry. Likewise, you're sure to have an idea about what's the heaviest, tallest, widest or longest load you'll need to get into your vehicle. If you're a Fleet Manager, then you'll probably need a variety of options and more than one vehicle. Bearing these factors in mind, the information featured on these pages is designed to help as a quick guide to which vehicle may be the closest match to your own specific requirements.

Your trimline.

For added choice, there's a variety of trimlines available, each delivering its own distinct feel. From the robust Startline to the luxurious Highline, you're sure to find a vehicle and trimline combination that not only works hard, but also creates the right impression.

Your choice.

Design

Interior

And remember, that's not all. Every Transporter is available with a wide range of options and accessories all designed to further help tailor your vehicle to your own particular needs. So which model do you need?

How to select your van:

- 1. Think about the maximum length and height of your load. This will help you choose a wheelbase and roof height. If you need to carry more than two passengers, you'll need to consider choosing a Transporter kombi.
- 2. On the following page you'll see payload 1 ranges. Think about the heaviest load you need to carry. This will help you choose what's suitable (for instance a T30).
- **3.** From the choice available, decide which **trimline** is right for you.
- **4.** Take a look at the separate Transporter price list to discover which engines and options are available for your chosen van.

Short wheelbase low roof.



Load length²: 2,572mm Load width: 1,700mm Load height: 1,410mm

5.8m³ load area volume.

Long wheelbase low roof.



Load length²: 2,975mm Load width: 1,700mm Load height: 1,410mm

6.7m³ load area volume.

Long wheelbase high roof.



Edition

Load length2: 2,975mm Load width: 1,700mm Load height: 1,940mm

Wheels

Audio &

Technical

9.3m³ load area volume.

Price list

Offers &

1 For further information about weights, please refer to the Technical information section.

Please note: The kombi's load dimensions vary slightly from the above panel van figures. For further information about dimensions, please refer to the Technical information section.

Rear door &

2 Please note: load length is based on vehicles without a bulkhead.

Chassis

Working 4MOTION Trendline Highline Sportline Paint. Assistance Transporter Transporter load space panel van kombi trim & information finance warranties solutions upholstery

Startline

Rusiness























Transporter kombi





Trendline









Paint,

trim &

upholstery

Wheels

Audio &

Technical information

Price list

Offers & finance

Service & warranties





















Delivering expectations.

The Transporter panel van.

Designed to work, the Transporter panel van is available with a choice of three roof heights, two wheelbases and six engines. This level of choice and adaptability means you can tailor your van more precisely to the needs of your business. Standard cab seating consists of a single driver's seat with height, lumbar, reach and rake adjustment and a dual passenger seat. There's also the option of a single passenger seat. Access to the cargo area is through a single near-side sliding door and twin rear wing doors without windows, while a second, off-side, sliding door can also be specified. To restrain your cargo, the floor area features either six or eight load-lashing rings (depending on you choice of wheelbase), ensuring your load is secured as safely as possible.





Long wheelbase with optional single passenger seat.



Assistance

4MOTION Rear door &

Startline

Trendline

Chassis

trim & upholstery

Audio &

Technical information













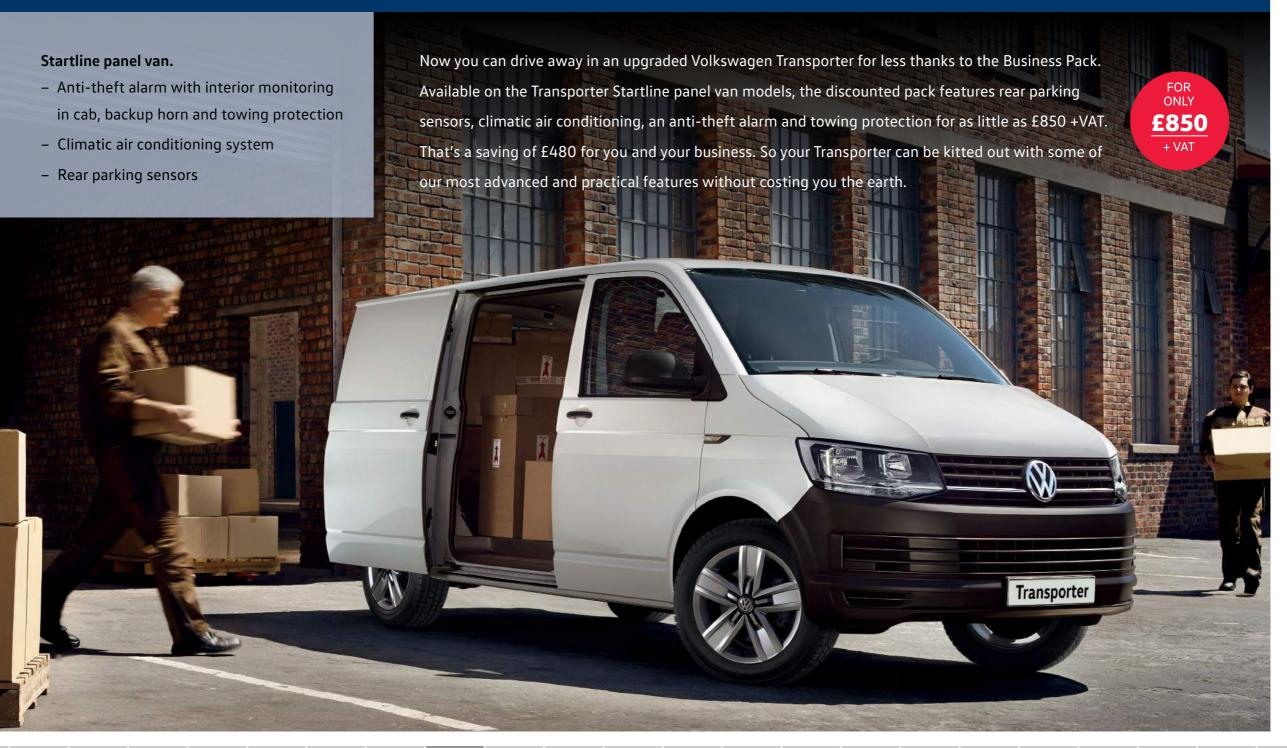








Upgrade your new Transporter with the discounted Business Pack.













els

Audio & comms

& Techn

l Price li





















Perfect for cargo and crew alike.

The Transporter kombi.

Versatility is at the core of every Transporter kombi. With an identical choice of roof heights, wheelbases and engines to the panel van, the kombi features a single front passenger seat and adds to the panel van by offering removable rear seating for a further three passengers – all fitted with 3-point seatbelts and height-adjustable head restraints. Access to the rear passenger area is through a single near-side glazed sliding door, while at the rear there's a glazed tailgate with heated window and wash-wipe. Featuring a robust rubber floor covering throughout the cab and cargo area, as well as four load-lashing rings in the cargo area, the kombi's flexible interior can be transformed in seconds from a comfortable five or six-seater, into a spacious delivery van. It's the ideal choice when you need to combine load carrying with the ability to safely transport a crew of up to six (including the driver).





The Transporter kombi long wheelbase can seat up to five or six people, with ample storage space for luggage too.



Norking with you

Design

terior

Assistance systems

4MOTION Rear door & load space

Choos your v Transporter panel van

Business Pack ransporte kombi r Startline

Trendline

ghline

dition

ortline

e

Chassis cabs

trim &

upholstery

Wheels

els

Audio & comms i

Technical information

rice list

Offers & Se

















Starting from £20,310





for more

Choose your trimline. Startline equipment.

Once you've found your ideal van - or indeed vans if you're a fleet customer, the next step is to choose your perfect trimline. Both the Transporter panel van and kombi have a choice of five levels Startline, Trendline, Highline, Edition and Sportline - each with their own particular strengths and all designed to create the right impression for your business.

Audio and communications

Bluetooth® phone connectivity with trip computer and multi-function display plus.

Composition Colour DAB+ radio system with 5" touch-screen, single MP3 compatible CD drive, SD card slot, AUX-IN socket and four speakers.

USB connection in glove compartment or storage shelf.

Cab area.

Austin cloth upholstery.

Digital clock.

Dimmable dashboard illumination

Door mirrors - electrically heated and adjustable.

Driver's seat with height, lumbar, reach and rake adjustment.

Dual passenger seat

Electric front windows.

Gear shift indicator.

Grab handle on 'A' pillar, on driver's and front passenger's side.

Lockable glove compartment.

Manually controlled heating system with dust and pollen filter and air recirculation.

Rev counter.

Rubber floor covering.

Single passenger seat with reach and rake adjustment (kombi).

12V sockets x 2.

Design

Cargo area.

Half-height load side lining in hardboard (panel van).

Full-height load side lining in hardboard (kombi)

Full-height steel bulkhead (panel van).

Interior entry step.

Interior roof trim in painted hardboard (low roof only).

Load-lashing rings (six for short wheelbase and eight for long wheelbase).

Rear door interior release lever.

Rubber floor covering (kombi).

Manual near-side sliding door.

Sliding windows in near-side sliding door and opposite window (kombi).

Steel flooring (panel van).

Three-seat bench in first row (kombi).

Two door activated interior lights (three with optional high roof).

Exterior.

Front and rear towing eyes.

Galvanised steel body.

Black door mirrors and handles.

Black front and rear bumpers.

Heat insulating glass.

Tailgate with heated window and wash-wipe (kombi).

Unglazed rear wing doors with 180° door opening (panel van).

Safety and security.

Anti-lock Braking System (ABS).

Automatic Post-Collision Braking System.

Brake Assist.

Driver Alert System.

Driver and passenger front airbags (with passenger deactivation).

Electronic Brakeforce Distribution (EBD).

Electronic Differential Lock (EDL).

Electronic Stabilisation Programme (ESP)

Front Assist with City Emergency Braking System.

Height-adjustable head restraints.

Height and rake adjustable steering column.

Hill Hold Assist.

Remote central locking with interior locking and two remote folding keys.

Seatbelt warning when not engaged.

Thatcham Category 2 approved immobiliser.

Traction Control System (TCS)

Tyre pressure monitoring (kombi).

Wheels and tyres.

16" steel wheels. 16 x 6.5J with 205/65 R16 low rolling resistance tyres.

Black wheel centre caps.

Full size steel spare wheel.

Tool kit and jack.

Efficiency technology.

Low rolling resistance tyres.

Regenerative braking.

Start/Stop.

Upgrade your new Transporter Startline with a Business Pack and save £480.†

- Anti-theft alarm with interior monitoring in cab, back-up horn and towing protection
- Climatic air conditioning system
- Rear parking sensors

ONLY





†Saving against the cost of purchasing individual items.

Assistance

Interior

4MOTION

Rear door &

Choose

Transporter

Rusiness

Transporter kombi

Trendline

Highline

Find out more

Edition

Sportline

Chassis

Paint. trim & Wheels

Audio &

Technical

Price list

Offers & warrantie

load space panel van cabs nformation solutions upholstery

















Starting from

£22,865





for more

Equipment in addition to Startline. Trendline equipment.

The **Trendline** equipment builds upon the strengths of the Startline by offering a wide range of stylish, practical and technological items. By selecting the most popular options available and combining them into one handy pack, the Trendline offers amazing value when compared to ordering each item individually.

Cab area.

Armrests for driver's seat.

Armrests for front passenger seat (kombi).

Comfort pack – including foldable grab handles on 'A' pillars, waste bin for door pockets in cab, twin sun visors with vanity mirrors, two-tone horn, dimmable dashboard illumination and additional noise suppression measures.

Cruise control.

Simora cloth upholstery.


Exterior.

Body-coloured bumpers, door mirrors and handles.

Rear parking sensors.

Wheels and tyres.

Stylish full wheel trims.







- 01 Full wheel trims. An eye-catching and realistic alloy wheel-effect design.
- 02 Body-coloured bumpers, door mirrors and handles. Increased elegance for style-conscious businesses.
- 03 Rear parking sensors. For added safety when reversing.

Unladen weight, payload, fuel consumption and CO₂ emissions may be influenced by trimline, factory options and Van Centre fitted accessories.

Working	Design	Interior	Assistance	4MOTION	Rear door &	Choose	Iransporter	Business	Iransporter	Startline	Trendline	Highline	Edition	Sportline	Chassis	Paint,	Wheels	Audio &	lechnical	Price list	Offers &	Service &
with you			systems		load space	your van	panel van	Pack	kombi						cabs	trim &		comms	information		finance	warranties
					solutions											upholstery						

















Starting from

£24,600°





for more

Equipment in addition to Trendline. Highline equipment.

The luxurious Highline adds to the Trendline's already impressive specification and offers the perfect balance of comfort and style in a hard-working vehicle. Choose a Highline and you'll have a van that's designed to help get your business noticed.

Cab area.

Automatically dimming rear-view mirror with rain sensor.

Automatic driving light control.

Climatic air conditioning.

Heated windscreen.

Leather multi-function steering wheel, gearknob and gaiter.

Exterior.

Automatic headlight activation with daytime running lights, leaving home and manual coming home function.

Front fog lights with cornering lights.

Safety and security.


Thatcham Category 1 approved alarm and immobiliser with tow-away, perimeter and interior cab protection.

Wheels and tyres.

16" Clayton alloy wheels with 205/65 R16 low rolling resistance tyres (T28, T30 102PS and 150PS engines).

17" Devonport alloy wheels with 215/65 R17 low rolling resistance tyres (T32 and/or 204PS engine).











- 01 Climatic air conditioning. Delivers a temperature controlled environment.
- 02 Leather multi-function steering wheel, gearknob and gaiter. Adds a touch of class to your Transporter's interior.
- 03 16" Clayton alloy wheels. Standard on T28, T30 102PS and 150PS engines.
- 04 17" Devonport alloy wheels. Standard on T32 and/or 204PS engine.

Unladen weight, payload, fuel consumption and CO₂ emissions may be influenced by trimline, factory options and Van Centre fitted accessories.

Assistance

Working

Interior

Design

4MOTION

Rear door & load space

Transporter panel van

Rusiness

Startline

Trendline

Edition

Sportline

Chassis cabs

Paint. trim & upholstery

& oibuA

Technical information

Price list

Offers & warranties





















Style as well as practicality.

The Transporter Edition.







Take the practicality of a T30 panel van or the versatility of a T30 kombi and add to that striking exterior styling highlights and an impressive array of standard equipment, and you'll have a van ready for any eventuality. The stunning new Edition builds on the Highline's impressive specification and combines it with a striking high-gloss black roof and wing mirrors and unique 'EDITION' decals that accentuate the bodylines. The exterior styling is finished off with 17 or 18 inch alloys depending on which engine you opt for, LED headlights with LED daytime running lights and privacy glass. Assistance is provided by power latching for the passenger side sliding door and Discover Media satellite navigation system, while front and rear parking sensors with rear-view camera make light work of parking or reversing.

Decorative decals may show signs of wear and tear or ageing, in particular when subjected to direct sunlight, after a period of 1 to 3 years or even within 1 year in very hot climates. If the decorative decals remain on the vehicle for an extended period of time, visual differences may appear between the area protected by the decal and the paint finish that is not covered by decal.

Working

Assistance

4MOTION

Rear door & load space solutions

Transporter panel van

Business

Transporter kombi

Startline Trendline Highline

Transporter

Sportline

Chassis cabs

trim & upholstery

Paint.

& oibuA

Technical information

Price list

Offers &

warranties





















Equipment in addition to Highline. Transporter Edition equipment.

Audio and communications.

Discover Media satellite navigation system including DAB+ radio, 6.33" touch-screen, AUX-IN, SD card slot, USB port, Bluetooth® phone connectivity, MP3 compatible CD player and four speakers.

App-Connect.

Driver assistance.

LED headlights with LED daytime running lights.

Front and rear parking sensors with rear-view camera.

Headlight washer system with heated front washer nozzles and washer fluid level indicator.

E 1 2 1 1 1



Exterior.

Dark tinted LED rear combination lights.

High-gloss black roof.

High-gloss black wing mirrors.

Tailgate with heated window and wash-wipe (kombi).

Tailgate without window (panel van)

Unique 'EDITION' decals.





Body and chassis.

Power latching for passenger side sliding door.

Power folding wing mirrors.




17" x 7J Cascavel alloy wheels with black diamond-turned surface and 235/55 R17 103H low rolling resistance tyres (150PS engine).

18" x 8J Springfield alloy wheels with black surface and 255/45 R18 103H low rolling resistance tyres

Tyre mobility kit in lieu of spare wheel; 12V compressor and tyre sealant.





- 01 Discover Media satellite navigation system. Includes DAB+ radio, App-Connect and a 6.33" colour touch-screen display for radio and navigation functions.
- 02 Unique 'EDITION' decals feature on the side and rear panels.
- 03 High-gloss black roof and wing mirrors enhance the Edition's dynamic look from top to bottom.
- 04 17" Cascavel alloy wheels with black diamond-turned surface (150PS engine).
- 05 18" Springfield alloy wheels with black surface (204PS engine).

Unladen weight, payload, fuel consumption and CO₂ emissions may be influenced by trimline, factory options and Van Centre fitted accessories.

Worl	king
with	you

Design











Paint,

trim &

upholstery





















Starting from

£39,105*





Please click here for more details.

A sporting icon.

The Transporter Sportline.

The sixth generation Transporter Sportline has improved with age and is fast becoming an icon in the world of commercial vehicles. Available as a short or long wheelbase panel van or versatile kombi, the powerful 204PS BiTDI Sportline guarantees swift progress with the 7-speed dual clutch direct shift gearbox (DSG). And when it comes to hard work, the Sportline delivers with a generous 3.2 tonne gross vehicle weight and a sporty and luxurious interior that's designed to ease you through your working day and make every journey a pleasure. In fact, with the kind of performance and specification levels to grace any top-of-the-range vehicle, the iconic Transporter Sportline offers a commercial vehicle experience that's second-to-none.







4MOTION Assistance

Rear door & load space

Transporter panel van

Rusiness Transporter kombi

Startline

Highline

Trendline

Edition




Chassis cabs

Paint, trim & upholstery

Audio &

Technical information Price list

Offers & finance





















Equipment in addition to Edition. Transporter Sportline equipment.

The top-of-the-range **Sportline** features all of the qualities found across the Transporter range, but with an enhanced specification that's as comprehensive as it is sporty. It's the ultimate commercial vehicle for businesses and individuals who want to make a statement.

Audio and communications.

App Connect and Volkswagen Media Control.

Cab area.

Fitted floor mats with Sportline logo.

Carpet flooring in cab (kombi only).

Leather quilted seats - two-tone Black and Red with embossed Sportline logo.

Single driver's seat and dual front passenger bench (panel van).

Single driver's seat and single front passenger's seat with armrests (kombi).

Comfort dash with wide centre console and bottle compartment including decorative insert in anthracite and removal of front 12V socket (kombi only).

2-seater bench on the driver's side and individual seat with easy-entry feature on the passenger's side in 2nd row of seats (kombi).

Wheels and tyres.

18" Sportline alloy wheels low rolling resistance tyres (available in a choice of finishes).

Exterior.

Carbon fibre door mirror covers.

Manual side sliding door, driver's side with power latching

Front bumper spoiler.

Lowered suspension.

Side bars with puddle lights.

Sportline badging.

Rear roof spoiler.

Unladen weight, payload, fuel consumption and ${\rm CO_2}$ emissions may be influenced by trimline, factory options and Van Centre fitted accessories.











- **01 Discover Media satellite navigation system.** Includes DAB+ radio and 6.33" touch-screen for radio and navigation functions.
- 02 Door mirrors. Carbon fibre covers.
- **03 Rear roof spoiler.** Delivers the perfect sporty finishing touch.
- **04 Front bumper spoiler.** Includes front fog lights and cornering lighting.
- 05 18" Sportline alloy wheels.

4MOTION Startline Trendline Highline Edition Paint, Audio & Offers & Working Assistance Rear door & Transporter Rusiness Transporter Chassis Technical load space panel van cabs trim & information warranties upholstery





















Build on a firm foundation.

The Transporter chassis cabs.

Transporter single and double cabs form a firm foundation for a wide range of specialist applications and conversions. At the heart of each model sits a strong ladder frame chassis which enables virtually any kind of body to be mounted. You'll also find a large selection of task-specific factory options, which help you specify your chassis cab to your own particular needs. If you simply require a straight-forward pickup, then our optional factory-fitted dropside body (T30 only) is more than up to the task. And when it comes to carrying your crew, both chassis cabs are no less able, with the single cab seating up to three (including the driver) and the double cab accommodating a crew of up to six with four doors as standard.





The Transporter long wheelbase chassis double cab can seat up to six people, with ample storage space for luggage too.



Trendline





















Equipment. Transporter chassis cabs.

If you just need a hard-working pickup rather than a specialist body or conversion, then our sturdy factory-fitted aluminium dropside body is a great choice. Available as an option for T30, access for loads is made as simple as possible with easy-to-operate quickrelease fasteners and a convenient entry step on the rear tailboard. Lashing rings can be utilised to hold your cargo in position.

Audio and communications

Bluetooth® phone connectivity with trip computer and multifunction display plus.

Composition Colour DAB+ radio system with 5" touch-screen, single MP3 compatible CD drive, SD card slot, AUX-IN socket and four speakers.

USB connection in glove compartment or storage shelf.

Cab area.

Austin cloth upholstery.

Digital clock.

Dashboard illumination.

Door mirrors - electrically heated and adjustable.

Driver's seat with reach and rake adjustment.

Dual passenger seat.

Electric front windows.

Gear shift indicator.

Grab handle on 'A' pillar, on driver's and front passenger's side.

Interior light.

Lockable glove compartment.

Manually controlled heating system with dust and pollen filter and air recirculation.

Rear passenger doors - driver and passenger side (double cab).

Rev counter.

Rubber floor covering.

Three-seat bench on 2nd row (double cab).

12V socket.

Optional factory-fitted dropside body.

Entry step on rear tailboard.

Lightweight aluminium construction.

Load-lashing rings (four on double cab, six on single cab).

Assistance

Ouick-release levers on dropsides.

Interior

Exterior.

Front towing eyes.

Galvanised full steel body.

Black door handles.

Black extra-wide door mirrors.

Black front bumper.

Heat insulating glass.

Safety and security.

Anti-lock Braking System (ABS).

Automatic Post-Collision Braking System.

Brake Assist.

Driver Alert System.

Driver and passenger front airbags (with passenger deactivation).

Electronic Brakeforce Distribution (EBD).

Electronic Differential Lock (EDL).

Electronic Stabilisation Programme (ESP).

Front Assist with City Emergency Braking System.

Height-adjustable head restraints.

Height and rake adjustable steering column.

Hill Hold Assist.

Remote central locking with interior locking, two remote folding keys and one rigid key.

Seatbelt warning when not engaged.

Thatcham Category 2 approved immobiliser.

Traction Control System (TCS).

Wheels and tyres.

16" steel wheels, 16 x 6.5J with 205/65 R16 low rolling resistance tyres.

Rusiness

Black wheel centre caps.

Full size steel spare wheel.

Efficiency technology.

Low rolling resistance tyres.

Regenerative braking.

Start/Stop.

Rear door &











01 Sturdy ladder frame chassis.

Forms the perfect foundation for a wide range of specialist applications.

Sportline

02 Entry step on rear tailboard.

Aids access to the rear of the load bed.

Edition

03 Load-lashing rings.

Conveniently inset into the load bed when not in use.

Technical

Price list

Offers &

Service &

04 Composition Colour DAB+ radio system.

Audio &

With 5" touch-screen.

Working 4MOTION Trendline Highline Paint. Transporter load space panel van kombi trim & information finance warranties upholstery

Startline





















Paint.



Candy White 1 Solid paint



Pure Grey² Solid paint



Cherry Red Solid paint



Grape Yellow 2, 3, 4 Solid paint



Bright Orange² Solid paint



Summer Blue Solid paint



Deep Ocean² Solid paint



Reflex Silver 1,4 Metallic paint



Indium Grey⁴ Metallic paint



Mojave Beige 4 Metallic paint



Chestnut Brown⁴ Metallic paint



Bamboo Garden Green 4 Metallic paint



Acapulco Blue 4 Metallic paint



Starlight Blue 4 Metallic paint



Oryx White 4,5 Pearl effect paint



Deep Black 1,4 Pearl effect paint

- 1 Reflex Silver and Candy White with a black painted roof and Deep Black are available on Sportline at extra cost.
- 2 Pure Grey, Grape Yellow, Bright Orange and Deep Ocean are only available on Startline.
- 3 Grape Yellow is available on Edition.

Please note: Not all paint and upholstery combinations can be ordered together and in some instances certain combinations may incur extra cost. Not all paint finishes may be available for every trimline. Please check details and availability with your Volkswagen Van Centre at the time of ordering. Screen representations do not allow exact reproduction of paint, upholstery and trim colours.

4 Available at extra cost. 5 Oryx White is not available on Sportline. Sportline Design Interior Assistance 4MOTION Rear door & Startline Trendline Highline Edition Business Transporter

Working with you

systems

load space solutions

Choose

Transporter panel van

Pack

kombi

Chassis cabs

Wheels

Audio &

Technical information

Price list

Offers & finance

warranties

Service &






















Trim & upholstery.

Formulated to help withstand all that work can throw at it, the Transporter's paint, trim and upholstery are designed to stand the test of time. As you'd expect from any Volkswagen, exterior paints offer a smooth and tough finish, while the interior upholstery is made from high-quality materials that are both robust and easy to clean.

Interior trim.




Moonrock Grey



Titanium Black

Seat upholstery.



Austin¹
Titanium Black cloth

Marathon 2,3

Moonrock Robust cloth

SL TL HL E



Simora²
Titanium Black cloth TL HL E



Leatherette²
Titanium Black 'Mesh' Leatherette
SL TL HL E



Sportline quilted leather Two-tone Red and Black

Standard Optional
SL | Startline TL | Trendline HL | Highline E | Edition SP | Sportline

1 Also available in Moonrock. 2 Available at extra cost. 3 Only available for the cab.

Please note: Not all paint and upholstery combinations can be ordered together and in some instances certain combinations may incur extra cost. Not all paint finishes may be available for every trimline. Please check details and availability with your Volkswagen Van Centre at the time of ordering. Screen representations do not allow exact reproduction of paint colours.

4MOTION Rear door & Startline Trendline Highline Edition Sportline Chassis Audio & Technical Price list Offers & Assistance Transporter Transporter load space panel van kombi information finance warranties





















Wheels.

01 16" Steel wheel. 16 x 6.5J with 215/65 R16 or 205/65 R16 tyres. **01** Standard on Startline.

02 16" Full wheel trim. 16 x 6.5J with 215/65 R16 or 205/65 R16 tyres. Standard on Trendline.

03 16" Clayton. 16 x 6.5J alloy wheels with 215/65 R16 or 205/65 R16 tyres. Standard on Highline T28, T30 102PS or 150PS. Optional on Startline and Trendline.

04 17" Cascavel. 17 x 7J alloy wheels, black diamond-turned surface with 235/55 R17 103H low rolling resistance tyres. Standard on Edition T30 150PS.

05 17" Devonport. 17 x 7J alloy wheels with 235/55 R17 or 215/65 R17 tyres. Standard on Highline T32 and/or 204PS.

06 18" Springfield. 18 x 8J alloy wheels, black surface with 255/45 R18 103H low rolling resistance tyres. Standard on Edition T30 204PS.













Business

Paint,

trim &





















Audio & communications.









01 Composition Colour DAB+ radio system.

Fitted as standard, the Composition Colour DAB+ radio system features a 5" TFT touch-screen colour display, USB port, Bluetooth®, SD card slot, AUX-IN interface, MP3 and WMA compatible CD drive, 4 x 20 watt output with four speakers and a dual tuner with PhaseDiversity for optimum radio reception.

02 Composition Media DAB+ radio system.

The optional Composition Media DAB+ radio system features an increased touch-screen size of 6.33" with proximity sensor, USB port, Bluetooth®, SD card slot, AUX-IN interface, MP3 and WMA compatible CD drive, 4 x 20 watt output with four speakers and a dual tuner with PhaseDiversity for optimum radio reception. App-Connect is available as an option for this system.

03 Discover Media satellite navigation system.

The optional Discover Media satellite navigation system builds on the strengths of the Composition Media DAB+ radio system by adding satellite navigation and a second integrated SD card slot compatible for map data. The system includes free updates for the pre-installed European maps through Volkswagen MapCare. App-Connect is available as an option for this system.

04 App-Connect.¹ Available as an option with the Composition Media DAB+ radio system or Discover Media navigation system. App-Connect allows you to operate special apps. The screen of your smartphone can be shown on the radio system's display.

1 The 'App' control button on the optional Discover Media navigation system is only enabled when ordered in conjunction with the optional App-Connect system.

Paint, Offers & Working Interior 4MOTION Rear door & Startline Trendline Highline Edition Sportline Chassis Wheels Technical Price list Service & Assistance Transporter Rusiness Transporter with you load space panel van kombi cabs trim & information finance warranties upholstery

















Technical

Price list

Offers &





Mobile online services.

Optional App-Connect – Volkswagen apps.¹

Download special Volkswagen apps to your mobile or tablet, such as 'Shared Audio', 'Drive & Track', 'Call & Remind', 'My Guide' and 'Sound Journey' to make every journey more pleasant and interesting. The apps provide you with information about your driving behaviour, guide you to parking spaces in the vicinity, make detailed suggestions about exciting destinations – all taking into account the weather and traffic data.

Optional Car-Net Guide & Inform.²

Use Car-Net Guide & Inform to enhance your vehicle's optional Discover Media navigation system with online-based, up-to-date information services for greater convenience when travelling. For example, utilise real-time traffic information to avoid a sudden traffic jam, or refuel at the cheapest fuel station, or find a free parking space without the need for an infuriating search. Car-Net Guide & Inform helps you to reach your destination quickly and with the least amount of stress.



Online traffic information.

Save time and avoid stress with real-time traffic information, enabling you to avoid traffic jams by dynamically adapting your route.



Fuel stations.3

View the fuel stations with the cheapest fuel prices in your immediate vicinity. Your vehicle's fuel type is automatically identified.



Parking spaces.3

Save time and view available parking options, along with prices and opening hours.



Weather.

Stay up-to-date with the latest weather information while on the move.



Online special destination search.

Customised information about local services is sent directly to your touch-screen display.



News.

Subscribe to personalised news categories and use the news feeds to stay up-to-date.



Online destination import.

Conveniently plan your driving destinations from home using the customer portal and retrieve them using the navigation system.



My special destinations.

Use the customer portal to save your preferred destinations while at home and import these into your vehicle's navigation system.



Vehicle status report.

Edition

Retrieve the latest service information and error messages from your vehicle.



Car-Net registration in a few easy steps:

- 1. Create your personal account on the Car-Net website.
- 2. You will receive a registration code (PIN).

Chassis

- 3. Enter your vehicle identification number (VIN).
- 4. Enter the PIN into your vehicle's navigation system.
- 1 Available as an option, App-Connect is only available in conjunction with the Composition Media DAB+ radio system or the Discover Media satellite navigation system. App-Connect comprises MirrorLink™, CarPlay™ and Android Auto™. The availability of these technologies can vary depending on the country in question. Please note that App-Connect is not currently supported by all mobile telephones on the market. Volkswagen is working closely with major smartphone producers to promote broader compatibility for App-Connect.
- 2 Available as an option, mobile online services (Car-Net) is only available in conjunction with the Discover Media satellite navigation system. You will also require a mobile device that is capable of acting as a mobile wireless hotspot. Car-Net services are only available with an existing mobile network contract or one to be agreed separately for this purpose between you and your mobile phone network provider and only within the respective mobile phone network coverage. Depending on your mobile phone tariff, receiving data from the internet may incur additional charges, particularly if you are using the phone abroad. Due to the amount of data needed when using Car-Net services, we strongly recommend signing-up to a data flat rate with your mobile phone provider. Use of Car-Net is governed in a separate agreement with Volkswagen AG online. After taking possession of the vehicle, you have 90 days in which to register the vehicle at www.volkswagen-commercial-vehicles-carnet.com. The availability of Car-Net services may vary depending on the country in question. These services are available for the duration of the contract term agreed and may be subject to changes in terms of content during the contract period. More detailed information on Car-Net is available at www.volkswagen-commercial-vehicles-carnet.com and from your Volkswagen Commercial Vehicles Van Centre. Contact your mobile network provider for information regarding your mobile network tariff.

Startline

3 Available at participating fuel stations and car parks.

4MOTION

Rear door &

Choose

Rusiness

Sportline Assistance Transporter Transporter Highline Paint. panel van kombi trim & information finance warranties solutions upholstery

Trendline





















Engine & gearbox data.

Engine specifications.	2.0TDI 84PS	2.0TDI 102PS	2.0TDI 150PS	2.0BiTDI 204PS
Engine type	Diesel, transverse, water-cooled, in-line, variable turbine geometry turbocharger with intercooler	Diesel, transverse, water-cooled, in-line, variable turbine geometry turbocharger with intercooler	Diesel, transverse, water-cooled, in-line, variable turbine geometry turbocharger with intercooler	Diesel, transverse, water-cooled, in-line, bi-turbo with intercooler
Mixture preparation/ injection method	Common-rail, direct injection	Common-rail, direct injection	Common-rail, direct injection	Common-rail, direct injection
EU exhaust emission standard	EURO 6	EURO 6	EURO 6	EURO 6
Number of cylinders	4	4	4	4
Cubic capacity	1,968cc	1,968cc	1,968сс	1,968cc
Output, PS at rpm	84 at 2,750-3,750	102 at 3,000-3,750	150 at 3,250-3,750	204 at 4,000
Torque, max. Nm at rpm	220 at 1,250-2,500	250 at 1,500-2,750	340 at 1,500-3,000	450 at 1,400-2,400
Fuel tank capacity	70 litre	70 litre	70 litre	70 litre
AdBlue® capacity	13 litre	13 litre	13 litre	13 litre
Diesel Particulate Filter [DPF]	•	•	•	•
5-speed manual gearbox	•	•	-	-
6-speed manual gearbox	-	-	•	-
7-speed dual clutch gearbox [DSG]	-	-	0	•
Front-wheel drive	•	•	•	•
4MOTION all-wheel drive	-	-	0	0
Alternator	140A	140A ¹	140A ¹	140A
Battery - manual	75Ah (420A)	75Ah (420A)	75Ah (420A)	-
Battery - DSG	-	-	75Ah (420A)	75Ah (420A)

[•] Standard O Available - Not available 1 Highline models feature a 180A alternator.



Trendline







Chassis cabs





Audio &

Price list

.





















Panel van fuel consumption, performance and emissions.

Short	t wheelbase with low roof.	-	okm)¹	0km)¹	hdu hph	mph²	ns,
Startline	e – Short wheelbase with low roof.	Urban mpg (ltr/100km)¹	Extra-Urban mpg (ltr/100km)¹	Combined mpg (ltr/100km)¹	Acceleration, secs 0 - 62mph	Top speed, mph²	CO ₂ emissions, g/km¹
T26	2.0TDI 84PS 5-speed manual	38.7 (7.3)	54.3 (5.2)	47.1 (6.0)	19.7	91	156
T28	2.0TDI 84PS 5-speed manual	38.7 (7.3)	54.3 (5.2)	47.1 (6.0)	19.7	91	156
	2.0TDI 102PS 5-speed manual	38.7 (7.3)	54.3 (5.2)	47.1 (6.0)	15.3	98	156
	2.0TDI 150PS 6-speed manual	38.7 (7.3)	52.3 (5.4)	46.3 (6.1)	11.1	113	159
T30	2.0TDI 102PS 5-speed manual	38.7 (7.3)	54.3 (5.2)	47.1 (6.0)	15.3	98	156
	2.0TDI 150PS 6-speed manual	38.7 (7.3)	52.3 (5.4)	46.3 (6.1)	11.1	113	159
	2.0TDI 150PS 7-speed DSG	42.2 (6.7)	51.4 (5.5)	47.1 (6.0)	11.2	112	156
T32	2.0TDI 102PS 5-speed manual	38.2 (7.4)	53.3 (5.3)	46.3 (6.1)	15.3	98	158
	2.0TDI 150PS 6-speed manual	38.2 (7.4)	51.4 (5.5)	45.6 (6.2)	11.1	113	161
	2.0TDI 150PS 7-speed DSG	41.5 (6.8)	49.6 (5.7)	46.3 (6.1)	11.2	112	158
	2.0TDI 150PS 4MOTION 6-speed manual	35.8 (7.9)	48.7 (5.8)	42.8 (6.6)	11.3	111	172
BlueMo	tion – Short wheelbase with low roof.						
T27	2.0TDI 102PS 5-speed manual BM	40.9 (6.9)	58.9 (4.8)	51.4 (5.5)	-	62	145
Trendlin	e – Short wheelbase with low roof.						
T28	2.0TDI 102PS 5-speed manual	38.7 (7.3)	54.3 (5.2)	47.1 (6.0)	15.3	98	156
	2.0TDI 150PS 6-speed manual	38.7 (7.3)	52.3 (5.4)	46.3 (6.1)	11.1	113	159
T30	2.0TDI 102PS 5-speed manual	38.7 (7.3)	54.3 (5.2)	47.1 (6.0)	15.3	98	156
	2.0TDI 150PS 6-speed manual	38.7 (7.3)	52.3 (5.4)	46.3 (6.1)	11.1	113	159
	2.0TDI 150PS 7-speed DSG	42.2 (6.7)	51.4 (5.5)	47.1 (6.0)	11.2	112	156
T32	2.0TDI 150PS 6-speed manual	38.2 (7.4)	50.4 (5.6)	44.8 (6.3)	11.1	113	164
	2.0TDI 150PS 7-speed DSG	41.5 (6.8)	49.6 (5.7)	46.3 (6.1)	11.2	112	158

Highline	e – Short wheelbase with low roof.	Urban mpg (ltr/100km)¹	Extra-Urban mpg (ltr/100km)¹	Combined mpg (ltr/100km)¹	Acceleration, secs 0 - 62mph	Top speed, mph ²	CO ₂ emissions, g/km¹
T28	2.0TDI 102PS 5-speed manual	38.7 (7.3)	54.3 (5.2)	47.1 (6.0)	15.3	98	156
	2.0TDI 150PS 6-speed manual	38.2 (7.4)	51.4 (5.5)	45.6 (6.2)	11.1	113	162
	2.0TDI 150PS 7-speed DSG	42.2 (6.7)	51.4 (5.5)	47.1 (6.0)	11.2	112	156
T30	2.0TDI 102PS 5-speed manual	38.7 (7.3)	54.3 (5.2)	47.1 (6.0)	15.3	98	156
	2.0TDI 150PS 7-speed DSG	42.2 (6.7)	51.4 (5.5)	47.1 (6.0)	11.2	112	156
	2.0BiTDI 204PS 7-speed DSG	39.8 (7.1)	50.4 (5.6)	45.6 (6.2)	8.9	126	161
T32	2.0TDI 150PS 6-speed manual	38.2 (7.4)	50.4 (5.6)	44.8 (6.3)	11.1	113	164
	2.0TDI 150PS 7-speed DSG	41.5 (6.8)	49.6 (5.7)	46.3 (6.1)	11.2	112	158
	2.0TDI 150PS 4MOTION 6-speed manual	34.9 (8.1)	47.9 (5.9)	42.2 (6.7)	11.3	111	175
	2.0BiTDI 204PS 7-speed DSG	39.2 (7.2)	49.6 (5.7)	45.6 (6.2)	8.9	126	163
	2.0BiTDI 204PS 4MOTION 7-speed DSG	36.7 (7.7)	46.3 (6.1)	42.2 (6.7)	9.1	124	174
Edition -	- Short wheelbase with low roof.						
T30	2.0TDI 150PS 6-speed manual	38.7 (7.3)	52.3 (5.4)	46.3 (6.1)	11.1	113	159
	2.0TDI 150PS 7-speed DSG	42.2 (6.7)	51.4 (5.5)	47.1 (6.0)	11.2	112	156
Sportlin	2.0BiTDI 204PS 7-speed DSG e – Short wheelbase with low roof.	39.8 (7.1)	50.4 (5.6)	45.6 (6.2)	8.9	126	161
T32	2.0BiTDI 204PS 7-speed DSG	39.2 (7.2)	49.6 (5.7)	45.6 (6.2)	8.9	126	163

Working with you	Design	Interior	Assistance systems	Rear door & load space		Transporter kombi	Startline	Trendline	Highline	Edition	Sportline	Paint, trim &		Technical information		Service & warranties
,			-,	solutions	P							upholstery				

¹ Fuel consumption and CO₂ figures are obtained under standardised EU test conditions. This allows a direct comparison between different manufacturer models but may not represent the actual fuel consumption achieved in 'real world' driving conditions. In addition to the fuel efficiency of a vehicle, driving behaviour as well as other non-technical factors (such as environmental conditions, including weather and traffic) play a role in determining a vehicle's fuel consumption and CO₂ emissions. More information is available at www.dft.gov.uk/vca. Other factors including Gross Vehicle Weight, trimline, extra equipment, options and accessories (wheels, tyres, etc.) may change vehicle parameters such as the weight, rolling resistance of the tyres and the aerodynamics and thus influence the fuel consumption, CO₂ emissions and driving performance values.





















Top speed, mph²

. . . .

Panel van fuel consumption, performance and emissions (continued).

-	wheelbase with low roof.	Urban mpg (ltr/100km)¹	Extra-Urban mpg (ltr/100km)¹	Combined mpg (ltr/100km)¹	Acceleration, secs 0 - 62mph	Top speed, mph²	CO ₂ emissions, g/km¹	Highline	– Long wheelbase with low roof.	Urban mpg (ltr/100km)¹	Extra-Urban mpg (ltr/100km)¹	Combined mpg (ltr/100km)¹	Acceleration, secs 0 - 62mph
T28	2.0TDI 102PS 5-speed manual	38.2 (7.4)	53.3 (5.3)	46.3 (6.1)	15.3	98	159	T28	2.0TDI 150PS 6-speed manual	38.2 (7.4)	51.4 (5.5)	45.6 (6.2)	11.1
T30	2.0TDI 84PS 5-speed manual	38.2 (7.4)	53.3 (5.3)	46.3 (6.1)	19.7	91	159		2.0TDI 150PS 7-speed DSG	42.2 (6.7)	51.4 (5.5)	47.1 (6.0)	11.2
	2.0TDI 102PS 5-speed manual	38.2 (7.4)	53.3 (5.3)	46.3 (6.1)	15.3	98	159	T30	2.0TDI 102PS 5-speed manual	38.2 (7.4)	53.3 (5.3)	46.3 (6.1)	15.3
	2.0TDI 150PS 6-speed manual	38.2 (7.4)	51.4 (5.5)	45.6 (6.2)	11.1	113	162		2.0TDI 150PS 6-speed manual	38.2 (7.4)	51.4 (5.5)	45.6 (6.2)	11.1
T32	2.0TDI 102PS 5-speed manual	37.7 (7.5)	52.3 (5.4)	45.6 (6.2)	15.3	98	161		2.0TDI 150PS 7-speed DSG	42.2 (6.7)	51.4 (5.5)	47.1 (6.0)	11.2
	2.0TDI 150PS 6-speed manual	38.2 (7.4)	50.4 (5.6)	44.8 (6.3)	11.1	113	164		2.0BiTDI 204PS 7-speed DSG	38.7 (7.3)	48.7 (5.8)	44.1 (6.4)	8.9
	2.0TDI 150PS 7-speed DSG	41.5 (6.8)	49.6 (5.7)	46.3 (6.1)	11.2	112	158	T32	2.0TDI 150PS 6-speed manual	38.2 (7.4)	50.4 (5.6)	44.8 (6.3)	11.1
	2.0TDI 150PS 4MOTION 6-speed manual	34.9 (8.1)	47.9 (5.9)	42.2 (6.7)	11.3	111	175		2.0TDI 150PS 7-speed DSG	40.4 (7.0)	48.7 (5.8)	45.6 (6.2)	11.2
									2.0TDI 150PS 4MOTION 6-speed manual	34.9 (8.1)	47.9 (5.9)	42.2 (6.7)	11.3
Trendlin	e – Long wheelbase with low roof.								2.0BiTDI 204PS 7-speed DSG	38.2 (7.4)	48.7 (5.8)	43.5 (6.5)	8.9
T28	2.0TDI 102PS 5-speed manual	38.2 (7.4)	53.3 (5.3)	46.3 (6.1)	15.3	98	159		2.0BiTDI 204PS 4MOTION 7-speed DSG	36.2 (7.8)	45.6 (6.2)	41.5 (6.8)	9.1
	2.0TDI 150PS 6-speed manual	38.2 (7.4)	51.4 (5.5)	45.6 (6.2)	11.1	113	162						
T30	2.0TDI 102PS 5-speed manual	38.2 (7.4)	53.3 (5.3)	46.3 (6.1)	15.3	98	159	Sportline	- Long wheelbase with low roof.				
	2.0TDI 150PS 6-speed manual	38.2 (7.4)	51.4 (5.5)	45.6 (6.2)	11.1	113	162	T32	2.0BiTDI 204PS 7-speed DSG	38.2 (7.4)	48.7 (5.8)	43.5 (6.5)	8.9
T32	2.0TDI 150PS 6-speed manual	38.2 (7.4)	50.4 (5.6)	44.8 (6.3)	11.1	113	164						

	Design	Interior		4MOTION	Rear door &					Startline	Trendline	Highline	Edition	Sportline			Wheels				
with you			systems		load space solutions	your van	panel van	Pack	kombi						cabs	trim & upholstery		comms	information	finance	warranties
					Solutions											upiloistery					

¹ Fuel consumption and CO₂ figures are obtained under standardised EU test conditions. This allows a direct comparison between different manufacturer models but may not represent the actual fuel consumption achieved in 'real world' driving conditions. In addition to the fuel efficiency of a vehicle, driving behaviour as well as other non-technical factors (such as environmental conditions, including weather and traffic) play a role in determining a vehicle's fuel consumption and CO₂ emissions. More information is available at www.dft.gov.uk/vca. Other factors including Gross Vehicle Weight, trimline, extra equipment, options and accessories (wheels, tyres, etc.) may change vehicle parameters such as the weight, rolling resistance of the tyres and the aerodynamics and thus influence the fuel consumption, CO₂ emissions and driving performance values.





















Panel van fuel consumption, performance and emissions (continued).

_	y wheelbase with high roof.	Urban mpg (ltr/100km)¹	Extra-Urban mpg (ltr/100km)¹	Combined mpg (ltr/100km)¹	Acceleration, secs 0 - 62mph	Top speed, mph ²	CO ₂ emissions, g/km ¹
T28	2.0TDI 102PS 5-speed manual	36.7 (7.7)	49.6 (5.7)	44.1 (6.4)	15.5	90	167
T30	2.0TDI 84PS 5-speed manual	36.7 (7.7)	49.6 (5.7)	44.1 (6.4)	20.3	85	167
	2.0TDI 102PS 5-speed manual	36.7 (7.7)	49.6 (5.7)	44.1 (6.4)	15.5	90	167
	2.0TDI 150PS 6-speed manual	37.7 (7.5)	47.9 (5.9)	43.5 (6.5)	11.6	106	170
T32	2.0TDI 102PS 5-speed manual	36.7 (7.7)	49.6 (5.7)	43.5 (6.5)	15.5	90	169
	2.0TDI 150PS 6-speed manual	37.2 (7.6)	47.1 (6.0)	42.8 (6.6)	11.6	106	172
	2.0TDI 150PS 7-speed DSG	40.9 (6.9)	46.3 (6.1)	44.1 (6.4)	11.7	105	166
	2.0TDI 150PS 4MOTION 6-speed DSG	34.9 (8.1)	44.8 (6.3)	40.9 (6.9)	11.7	105	181
Trendli	ne – Long wheelbase with high roof.						
T28	2.0TDI 102PS 5-speed manual	36.7 (7.7)	49.6 (5.7)	44.1 (6.4)	15.5	90	167
	2.0TDI 150PS 6-speed manual	37.7 (7.5)	47.9 (5.9)	43.5 (6.5)	11.6	106	170
T30	2.0TDI 102PS 5-speed manual	36.7 (7.7)	49.6 (5.7)	44.1 (6.4)	15.5	90	167
	2.0TDI 150PS 6-speed manual	37.7 (7.5)	47.9 (5.9)	43.5 (6.5)	11.6	106	170
T32	2.0TDI 150PS 6-speed manual	37.2 (7.6)	47.1 (6.0)	42.8 (6.6)	11.6	106	172

Highline	- Long wheelbase with high roof.	Urban mpg (ltr/100km)¹	Extra-Urban mpg (ltr/100km)¹	Combined mpg (ltr/100km)¹	Acceleration, secs 0 - 62mph	Top speed, mph²	CO ₂ emissions, g/km¹
T28	2.0TDI 150PS 6-speed manual	37.7 (7.5)	47.9 (5.9)	43.5 (6.5)	11.6	106	170
	2.0TDI 150PS 7-speed DSG	40.9 (6.9)	46.3 (6.1)	44.1 (6.4)	11.7	105	167
T30	2.0TDI 102PS 5-speed manual	36.7 (7.7)	49.6 (5.7)	44.1 (6.4)	15.5	90	167
	2.0TDI 150PS 6-speed manual	37.7 (7.5)	47.9 (5.9)	43.5 (6.5)	11.6	106	170
	2.0TDI 150PS 7-speed DSG	40.9 (6.9)	46.3 (6.1)	44.1 (6.4)	11.7	105	167
	2.0BiTDI 204PS 7-speed DSG	38.2 (7.4)	46.3 (6.1)	42.8 (6.6)	9.3	117	172
T32	2.0TDI 150PS 6-speed manual	36.7 (7.7)	46.3 (6.1)	42.2 (6.7)	11.6	106	175
	2.0TDI 150PS 7-speed DSG	40.4 (7.0)	45.6 (6.2)	43.5 (6.5)	11.7	105	169
	2.0TDI 150PS 4MOTION 6-speed manual	34.4 (8.2)	44.1 (6.4)	40.4 (7.0)	11.8	104	184
	2.0BiTDI 204PS 7-speed DSG	38.2 (7.4)	45.6 (6.2)	42.2 (6.7)	9.3	117	174
	2.0BiTDI 204PS 4MOTION 7-speed DSG	35.8 (7.9)	43.5 (6.5)	40.4 (7.0)	9.5	115	183

Working with you	Design	Interior	Assistance systems	Rear door & load space		Transporter kombi	Startline	Trendline	Highline	Edition	Sportline	Chassis cabs	Paint, trim &	Wheels	Technical information		Service & warranties
				solutions									upholstery				

¹ Fuel consumption and CO₂ figures are obtained under standardised EU test conditions. This allows a direct comparison between different manufacturer models but may not represent the actual fuel consumption achieved in 'real world' driving conditions. In addition to the fuel efficiency of a vehicle, driving behaviour as well as other non-technical factors (such as environmental conditions, including weather and traffic) play a role in determining a vehicle's fuel consumption and CO₂ emissions. More information is available at www.dft.gov.uk/vca. Other factors including Gross Vehicle Weight, trimline, extra equipment, options and accessories (wheels, tyres, etc.) may change vehicle parameters such as the weight, rolling resistance of the tyres and the aerodynamics and thus influence the fuel consumption, CO₂ emissions and driving performance values.





















Kombi fuel consumption, performance and emissions.

	t wheelbase with low roof.	Urban mpg (ltr/100km)¹	Extra-Urban mpg (ltr/100km)¹	Combined mpg (ltr/100km)¹	Acceleration, secs 0 - 62mph	Top speed, mph²	CO ₂ emissions, g/km¹
T30	2.0TDI 102PS 5-speed manual	38.2 (7.4)	53.3 (5.3)	46.3 (6.1)	16.4	98	159
130	<u>-</u>	` '		· , ,			
	2.0TDI 150PS 6-speed manual	38.2 (7.4)	51.4 (5.5)	45.6 (6.2)	11.9	113	162
T32	2.0TDI 150PS 6-speed manual	38.2 (7.4)	50.4 (5.6)	44.8 (6.3)	11.9	113	164
Trendli	ne – Short wheelbase with low roof.						
T30	2.0TDI 102PS 5-speed manual	38.2 (7.4)	53.3 (5.3)	46.3 (6.1)	16.4	98	159
	2.0TDI 150PS 6-speed manual	38.2 (7.4)	51.4 (5.5)	45.6 (6.2)	11.9	113	162
T32	2.0TDI 150PS 6-speed manual	38.2 (7.4)	50.4 (5.6)	44.8 (6.3)	11.9	113	164

Highline	e – Short wheelbase with low roof.	Urban mpg (ltr/100km)¹	Extra-Urban mpg (ltr/100km)¹	Combined mpg (ltr/100km)¹	Acceleration, secs 0 - 62mph	Top speed, mph ²	CO ₂ emissions, g/km¹
T30	2.0TDI 102PS 5-speed manual	38.2 (7.4)	53.3 (5.3)	46.3 (6.1)	16.4	98	159
	2.0TDI 150PS 6-speed manual	38.2 (7.4)	51.4 (5.5)	45.6 (6.2)	11.9	113	162
	2.0TDI 150PS 7-speed DSG	42.2 (6.7)	51.4 (5.5)	47.1 (6.0)	12.0	112	156
	2.0BiTDI 204PS 7-speed DSG	38.7 (7.3)	48.7 (5.8)	44.1 (6.4)	9.1	126	166
	2.0BiTDI 204PS 4MOTION 7-speed DSG	36.2 (7.8)	46.3 (6.1)	42.2 (6.7)	9.6	124	175
T32	2.0TDI 102PS 5-speed manual	37.7 (7.5)	52.3 (5.4)	45.6 (6.2)	16.4	98	161
	2.0TDI 150PS 6-speed manual	36.7 (7.7)	49.6 (5.7)	43.5 (6.5)	11.9	113	169
	2.0TDI 150PS 7-speed DSG	40.4 (7.0)	48.7 (5.8)	45.6 (6.2)	12.0	112	163
	2.0TDI 150PS 4MOTION 6-speed manual	34.4 (8.2)	47.1 (6.0)	41.5 (6.8)	12.2	111	178
	2.0BiTDI 204PS 7-speed DSG	38.2 (7.4)	48.7 (5.8)	43.5 (6.5)	9.1	126	168
	2.0BiTDI 204PS 4MOTION 7-speed DSG	36.2 (7.8)	45.6 (6.2)	41.5 (6.8)	9.6	124	177
Edition	- Short wheelbase with low roof.						
T30	2.0TDI 150PS 6-speed manual	38.2 (7.4)	51.4 (5.5)	45.6 (6.2)	11.9	113	162
	2.0TDI 150PS 7-speed DSG	42.2 (6.7)	51.4 (5.5)	47.1 (6.0)	12.0	112	156
Sportlin	e – Short wheelbase with low roof.						
T32	2.0BiTDI 204PS 7-speed DSG	38.2 (7.4)	48.7 (5.8)	43.5 (6.5)	9.1	126	168

Working	Interior		4MOTION	Rear door &					Startline	Trendline	Highline	Edition	Sportline			Wheels				
with you		systems		solutions	your van	panel van	Pack	kombi						cabs	trim & upholstery		comms	information	finance	warranties

¹ Fuel consumption and CO₂ figures are obtained under standardised EU test conditions. This allows a direct comparison between different manufacturer models but may not represent the actual fuel consumption achieved in 'real world' driving conditions. In addition to the fuel efficiency of a vehicle, driving behaviour as well as other non-technical factors (such as environmental conditions, including weather and traffic) play a role in determining a vehicle's fuel consumption and CO₂ emissions. More information is available at www.dft.gov.uk/vca. Other factors including Gross Vehicle Weight, trimline, extra equipment, options and accessories (wheels, tyres, etc.) may change vehicle parameters such as the weight, rolling resistance of the tyres and the aerodynamics and thus influence the fuel consumption, CO₂ emissions and driving performance values.





















Kombi fuel consumption, performance and emissions (continued).

•	wheelbase with low roof.	Urban mpg (ltr/100km)¹	Extra-Urban mpg (ltr/100km)¹	Combined mpg (ltr/100km)¹	Acceleration, secs 0 - 62mph	Top speed, mph²	CO ₂ emissions, g/km ¹
T32	2.0TDI 102PS 5-speed manual	37.7 (7.5)	52.3 (5.4)	45.6 (6.2)	16.4	98	161
132	2.0TDI 102F3 3-speed manual	36.7 (7.3)	49.6 (5.7)	43.5 (6.5)	11.9	113	169
Trendlin	e – Long wheelbase with low roof.						
T32	2.0TDI 102PS 5-speed manual	37.7 (7.5)	52.3 (5.4)	45.6 (6.2)	16.4	98	161
	2.0TDI 150PS 6-speed manual	36.7 (7.7)	49.6 (5.7)	43.5 (6.5)	11.9	113	169
Highline	e – Long wheelbase with low roof.						
T32	2.0TDI 150PS 6-speed manual	36.7 (7.7)	49.6 (5.7)	43.5 (6.5)	11.9	113	169
	2.0TDI 150PS 7-speed DSG	40.4 (7.0)	48.7 (5.8)	45.6 (6.2)	12.0	112	163
	2.0TDI 150PS 4MOTION 6-speed manual	34.4 (8.2)	47.1 (6.0)	41.5 (6.8)	12.2	111	178
	2.0BiTDI 204PS 7-speed DSG	37.2 (7.6)	47.1 (6.0)	42.8 (6.6)	9.1	126	171
	2.0BiTDI 204PS 4MOTION 7-speed DSG	36.2 (7.8)	45.6 (6.2)	41.5 (6.8)	9.6	124	177
Sportlin	e – Long wheelbase with low roof.						
T32	2.0BiTDI 204PS 7-speed DSG	37.2 (7.6)	47.1 (6.0)	42.8 (6.6)	9.1	126	171

-	wheelbase with high roof.	Urban mpg (ltr/100km)¹	Extra-Urban mpg (ltr/100km)¹	Combined mpg (ltr/100km)¹	Acceleration, secs 0 - 62mph	Top speed, mph²	CO ₂ emissions, g/km¹
T32	2.0TDI 102PS 5-speed manual	35.8 (7.9)	48.7 (5.8)	42.8 (6.6)	16.6	90	172
	2.0TDI 150PS 6-speed manual	36.7 (7.7)	46.3 (6.1)	42.2 (6.7)	12.2	106	175
Trendlin	2.0TDI 102PS 5-speed manual 2.0TDI 150PS 6-speed manual	35.8 (7.9) 36.7 (7.7)	48.7 (5.8) 46.3 (6.1)	42.8 (6.6) 42.2 (6.7)	16.6	90	172 175
Highline	e – Long wheelbase with high roof.						
T32	2.0TDI 150PS 6-speed manual	36.7 (7.7)	46.3 (6.1)	42.2 (6.7)	12.2	106	175
	2.0TDI 150PS 7-speed DSG	39.8 (7.1)	44.8 (6.3)	42.8 (6.6)	12.3	105	172
	2.0TDI 150PS 4MOTION 6-speed manual	34.4 (8.2)	44.1 (6.4)	40.4 (7.0)	12.7	104	184
	2.0BiTDI 204PS 7-speed DSG	37.2 (7.6)	44.8 (6.3)	41.5 (6.8)	9.5	117	177
	2.0BiTDI 204PS 4MOTION 7-speed DSG	35.8 (7.9)	43.5 (6.5)	40.4 (7.0)	10.0	115	183

2 Where the law permits.

Working with you	Interior	Assistance systems	Rear door & load space			Startline	Trendline	Highline	Edition	Sportline	Chassis cabs	Paint, trim &	Wheels	Technical information		Service & warranties
,			solutions									upholstery				

¹ Fuel consumption and CO₂ figures are obtained under standardised EU test conditions. This allows a direct comparison between different manufacturer models but may not represent the actual fuel consumption achieved in 'real world' driving conditions. In addition to the fuel efficiency of a vehicle, driving behaviour as well as other non-technical factors (such as environmental conditions, including weather and traffic) play a role in determining a vehicle's fuel consumption and CO₂ emissions. More information is available at www.dft.gov.uk/vca. Other factors including Gross Vehicle Weight, trimline, extra equipment, options and accessories (wheels, tyres, etc.) may change vehicle parameters such as the weight, rolling resistance of the tyres and the aerodynamics and thus influence the fuel consumption, CO₂ emissions and driving performance values.





















Chassis cabs fuel consumption, performance and emissions.

Short wheelbase. Single cab.	Urban mpg (ltr/100km)¹	Extra-Urban mpg (ltr/100km)¹	Combined mpg (ltr/100km)¹	Acceleration, secs 0 - 62mph	Top speed, mph²	CO ₂ emissions, g/km¹
T30 2.0TDI 150PS 7-speed DSG	42.2 (6.7)	45.6 (6.2)	44.1 (6.4)	11.6	102	167
Long wheelbase.						
Single cab.						

36.7 (7.7)

37.7 (7.5)

42.2 (6.7)

37.2 (7.6)

42.2 (6.7)

48.7 (5.8)

46.3 (6.1)

45.6 (6.2)

46.3 (6.1)

44.8 (6.3)

43.5 (6.5)

42.8 (6.6)

44.1 (6.4)

42.2 (6.7)

43.5 (6.5)

15.2

11.5

11.5 103

11.6 102

11.6 102

88

103

170

173

167

175

169

2.0TDI 150PS 7-speed DSG

Double cab.

T30

T32

2.0TDI 102PS 5-speed manual

2.0TDI 150PS 6-speed manual

2.0TDI 150PS 6-speed manual


2.0TDI 150PS 7-speed DSG

T30	2.0TDI 150PS 6-speed manual	37.7 (7.5)	46.3 (6.1)	42.8 (6.6)	11.8	104	173
	2.0TDI 150PS 7-speed DSG	42.2 (6.7)	45.6 (6.2)	44.1 (6.4)	11.9	103	167
T32	2.0TDI 150PS 6-speed manual	36.2 (7.8)	44.1 (6.4)	40.9 (6.9)	11.8	104	181
	2.0TDI 150PS 7-speed DSG	40.4 (7.0)	43.5 (6.5)	42.2 (6.7)	11.9	103	175

2 Where the law permits.

Working with you	Design	Interior	Assistance systems	Rear door & load space			Startline	Trendline	Highline	Edition	Sportline	Chassis cabs	Paint, trim &	Wheels	Technical information		Service & warranties
				solutions									upholstery				

¹ Fuel consumption and CO₂ figures are obtained under standardised EU test conditions. This allows a direct comparison between different manufacturer models but may not represent the actual fuel consumption achieved in 'real world' driving conditions. In addition to the fuel efficiency of a vehicle, driving behaviour as well as other non-technical factors (such as environmental conditions, including weather and traffic) play a role in determining a vehicle's fuel consumption and CO₂ emissions. More information is available at www.dft.gov.uk/vca. Other factors including Gross Vehicle Weight, trimline, extra equipment, options and accessories (wheels, tyres, etc.) may change vehicle parameters such as the weight, rolling resistance of the tyres and the aerodynamics and thus influence the fuel consumption, CO₂ emissions and driving performance values.





















Panel van weights.

Short wheelbase.

Model	Engine/transmission	Gross vehicle weight, kg	Axle load limit, front/rear, kg	Trailer weight braked 12%/ unbraked, kg	Gross train weight, kg
T26	2.0TDI 84PS 5-speed manual	2,600	1,500 / 1,400	2,200 / 750	4,800
T27	2.0TDI 102PS 5-speed manual	2,700	1,550 / 1,450	1,800 / 750	4,300
T28	2.0TDI 84PS 5-speed manual	2,800	1,550 / 1,550	2,200 / 750	4,800
	2.0TDI 102PS 5-speed manual	2,800	1,550 / 1,550	2,200 / 750	4,900
	2.0TDI 150PS 6-speed manual	2,800	1,600 / 1,550	2,500 / 750	5,200
	2.0TDI 150PS 7-speed DSG	2,800	1,600 / 1,550	2,500 / 750	5,300
T30	2.0TDI 102PS 5-speed manual	3,000	1,550 / 1,625	2,200 / 750	4,900
	2.0TDI 150PS 6-speed manual	3,000	1,600 / 1,625	2,500 / 750	5,200
	2.0TDI 150PS 7-speed DSG	3,000	1,600 / 1,625	2,500 / 750	5,300
	2.0BiTDI 204PS 7-speed DSG	3,000	1,600 / 1,625	2,500 / 750	5,300
T32	2.0TDI 102PS 5-speed manual	3,200	1,710 / 1,720	2,200 / 750	4,900
	2.0TDI 150PS 6-speed manual	3,200	1,710 / 1,720	2,500 / 750	5,200
	2.0TDI 150PS 7-speed DSG	3,200	1,710 / 1,720	2,500 / 750	5,300
	2.0TDI 150PS 4MOTION 6-speed manual	3,200	1,710 / 1,720	2,500 / 750	5,300
	2.0BiTDI 204PS 7-speed DSG	3,200	1,710 / 1,720	2,500 / 750	5,300
	2.0BiTDI 204PS 4MOTION 7-speed DSG	3,200	1,710 / 1,720	2,500 / 750	5,300

Startli	ne.	Trend	ine.	Highli	ine.	Editio	n.	Sport	line.
Unladen weight¹, kg	Payload², kg	Unlade weight kg	n ¹ , Payload², kg	Unlade weight kg	en -¹, Payload², kg	Unlade weight kg	en t ¹ , Payload ² , kg	Unlado weigh kg	en t¹, Payload², kg
1,908	692	-	-	-	-	-	-	-	-
1,864	836	_	-	_	_	_	-	-	_
1,908	892	_	-	-	-	_	-	-	-
1,908	892	1,919	881	1,948	852	-	-	_	=
1,938	862	1,949	851	1,978	822	-	-	-	_
_	-	_	-	1,998	802		-	_	_
1,908	1,092	1,919	1,081	1,948	1,052	_	-	-	-
1,938	1,062	1,949	1,051	_	_	1,940	1,060	-	_
1,959	1,041	1,970	1,030	1,998	1,002	1,961	1,039	-	_
_	-		-	2,032	968	2,006	994	_	-
1,922	1,278	-	-	-	-		=	_	-
1,952	1,248	1,963	1,237	1,990	1,210		-	_	-
1,973	1,227	1,984	1,216	2,025	1,175	-	-	-	_
2,074	1,126	_	-	2,112	1,088	_	-	_	_
_	-		-	2,047	1,153		-	2,048	1,152
	_		_	2 1 5 7	1 043		_		_

 ¹ Unladen weight includes approximately 90% fuel load and 75kg for driver.
 2 Payload = gross vehicle weight minus unladen weight. Quoted weights are for vehicles with standard specification. Unladen weight and payload may be influenced by trimline, factory options and Van Centre fitted accessories. Roof load limit: 100kg (with two roof carriers) or 150kg (with at least four roof carriers) for normal roof only. Trailer nose weight: 100kg.

Working	Design	Interior	Assistance	4MOTION	Rear door &	Choose	Transporter	Business	Transporter	Startline	Trendline	Highline	Edition	Sportline	Chassis	Paint,	Wheels	Audio &	Technical	Price list	Offers &	Service &
with you			systems		load space	your van	panel van	Pack	kombi						cabs	trim &		comms	information		finance	warranties
					solutions											upholstery						





















Panel van weights (continued).

Long wheelbase.

Model	Engine/transmission	Gross vehicle weight, kg	Axle load limit, front/rear, kg	Trailer weight braked 12%/ unbraked, kg	Gross train weight, kg
T28	2.0TDI 102PS 5-speed manual	2,800	1,550 / 1,550	2,200 / 750	4,900
	2.0TDI 150PS 6-speed manual	2,800	1,600 / 1,550	2,500 / 750	5,200
	2.0TDI 150PS 7-speed DSG	2,800	1,600 / 1,550	2,500 / 750	5,300
T30	2.0TDI 84PS 5-speed manual	3,000	1,550 / 1,625	2,200 / 750	4,800
	2.0TDI 102PS 5-speed manual	3,000	1,550 / 1,625	2,200 / 750	4,900
	2.0TDI 150PS 6-speed manual	3,000	1,600 / 1,625	2,500 / 750	5,200
	2.0TDI 150PS 7-speed DSG	3,000	1,600 / 1,625	2,500 / 750	5,300
	2.0BiTDI 204PS 7-speed DSG	3,000	1,600 / 1,625	2,500 / 750	5,300
T32	2.0TDI 102PS 5-speed manual	3,200	1,710 / 1,720	2,200 / 750	4,900
	2.0TDI 150PS 6-speed manual	3,200	1,710 / 1,720	2,500 / 750	5,200
	2.0TDI 150PS 7-speed DSG	3,200	1,710 / 1,720	2,500 / 750	5,300
	2.0TDI 150PS 4MOTION 6-speed manual	3,200	1,710 / 1,720	2,500 / 750	5,300
	2.0BiTDI 204PS 7-speed DSG	3,200	1,710 / 1,720	2,500 / 750	5,300
	2.0BiTDI 204PS 4MOTION 7-speed DSG	3,200	1,710 / 1,720	2,500 / 750	5,300

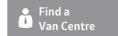
Startlin	e.	Trendlin	ie.		Highline	e.	:	Sportlin	e.
Unladen weight ¹ , kg	Payload², kg	Unladen weight¹, kg	Payload², kg		Unladen weight¹, kg	Payload², kg		Unladen weight¹, kg	Payload², kg
1,965	835	1,976	824		_	-		-	-
-	_	2,006	794		2,034	766		-	-
-	-	-	-		2,055	745		_	-
1,965	1,035	-	-		_	-		-	-
1,965	1,035	1,976	1,024	-	2,004	996		-	-
1,995	1,005	2,006	994		2,034	966	-	-	-
-	-	-	-		2,055	945		-	-
-	-	-	-		2,088	912		-	-
1,979	1,221	-	-	-	_	-		-	-
2,009	1,191	2,020	1,180	-	2,047	1,153		-	-
2,029	1,171	_	-	-	2,081	1,119	-	-	-
2,131	1,069				2,169	1,031	-	-	-
_	-	_	-	-	2,103	1,097	2	2,105	1,095
-	-		-		2,213	987	-		

² Payload = gross vehicle weight minus unladen weight. Quoted weights are for vehicles with standard specification. Unladen weight and payload may be influenced by trimline, factory options and Van Centre fitted accessories. Roof load limit: 100kg (with two roof carriers) or 150kg (with at least four roof carriers) for normal roof only. Trailer nose weight: 100kg.

Working	Design	Interior	Assistance	4MOTION	Rear door &	Choose	Transporter	Business	Transporter	Startline	Trendline	Highline	Edition	Sportline	Chassis	Paint,	Wheels	Audio &	Technical	Price list	Offers &	Service &
with you			systems		load space	your van	panel van	Pack	kombi						cabs	trim &		comms	information		finance	warranties
					solutions											upholstery						

 $^{1\,}$ Unladen weight includes approximately 90% fuel load and 75kg for driver.





















Kombi weights.

Short wheelbase.

Model	Engine/transmission	Gross vehicle weight, kg	Axle load limit, front/rear, kg	Trailer weight braked 12%/ unbraked, kg	Gross train weight, kg
T30	2.0TDI 102PS 5-speed manual	3,000	1,550 / 1,600	2,200 / 750	4,900
	2.0TDI 150PS 6-speed manual	3,000	1,610 / 1,600	2,500 / 750	5,200
	2.0TDI 150PS 7-speed DSG	3,000	1,610 / 1,600	2,500 / 750	5,300
	2.0TDI 150PS 6-speed manual	3,080	1,610 / 1,575	2,500 / 750	5,200
	2.0TDI 150PS 7-speed DSG	3,080	1,610 / 1,575	2,500 / 750	5,300
	2.0BiTDI 204PS 7-speed DSG	3,000	1,610 / 1,600	2,500 / 750	5,300
	2.0BiTDI 204PS 4MOTION 7-speed DSG	3,080	1,610 / 1,600	2,500 / 750	5,300
T32	2.0TDI 102PS 5-speed manual	3,200	1,710 / 1,720	2,500 / 750	4,900
	2.0TDI 150PS 6-speed manual	3,200	1,710 / 1,720	2,500 / 750	5,200
	2.0TDI 150PS 7-speed DSG	3,200	1,710 / 1,720	2,500 / 750	5,300
	2.0TDI 150PS 4MOTION 6-speed manual	3,200	1,710 / 1,720	2,500 / 750	5,300
	2.0BiTDI 204PS 7-speed DSG	3,200	1,710 / 1,720	2,500 / 750	5,300
	2.0BiTDI 204PS 4MOTION 7-speed DSG	3,200	1,710 / 1,720	2,500 / 750	5,300

Start	Startline.		Trendline.		ine.	Editi	on.	Sportline.		
Unlade weigh	en t¹,Payload², kg	Unlad weigh kg	len nt¹,Payload², kg	Unlad weigh kg	en t¹,Payload², kg	Unlad weigh kg	en t¹,Payload², kg	Unlad weigh kg	en t¹,Payload², kg	
1,982	1,018	1,997	1,003	2,025	975	-	-	-	-	
2,012	988	2,027	973	2,055	945	_	-	-	-	
-	_	-	-	2,075	925	-	-	-	-	
-	-	-	-	-	-	2,028	1,052	-	-	
-	_	-	_	-	-	2,048	1,032	-	-	
-	-	-	_	2,109	891	-	-	-	-	
	-	-	-	2,219	861		-		-	
-	-		_	2,051	1,149	-	-	-	-	
2,026	1,174	2,041	1,159	2,081	1,119		_		-	
_				2,102	1,098		-		-	
-	_	-		2,203	997		_	_	_	
-	-	-	-	2,124	1,076	-	-	2,170	1,030	
			-	2,234	966		-		-	

Long wheelbase.


Model	Engine/transmission	Gross vehicle weight, kg	Axle load limit, front/rear, kg	Trailer weight braked 12%/ unbraked, kg	Gross train weight, kg
T32	2.0TDI 102PS 5-speed manual	3,200	1,710 / 1,720	2,200 / 750	4,900
	2.0TDI 150PS 6-speed manual	3,200	1,710 / 1,720	2,500 / 750	5,200
	2.0TDI 150PS 7-speed DSG	3,200	1,710 / 1,720	2,500 / 750	5,300
	2.0TDI 150PS 4MOTION 6-speed manual	3,200	1,710 / 1,720	2,500 / 750	5,300
	2.0BiTDI 204PS 7-speed DSG	3,200	1,710 / 1,720	2,500 / 750	5,300
	2.0BiTDI 204PS 4MOTION 7-speed DSG	3,200	1,710 / 1,720	2,500 / 750	5,300

Startline.		Trendlin	Trendline.			е.	Sportline.		
Unladen weight ¹ , kg	Payload², kg	Unladen weight ¹ , kg	Payload², kg		Unladen weight¹, kg	Payload², kg		Unladen weight¹, kg	Payload², kg
2,059	1,141	2,074	1,126		-	-		-	-
2,089	1,111	2,104	1,096		2,144	1,056		-	-
_	-	-	-		2,165	1,035		-	
-	-	-	-		2,266	934		_	_
-	-	-	-		2,187	1,013		2,233	967
_	-	_	-		2,297	903		_	_

- 1 Unladen weight includes approximately 90% fuel load and 75kg for driver.
 2 Payload = gross vehicle weight minus unladen weight. Quoted weights are for vehicles with standard specification.
- Unladen weight and payload may be influenced by trimline, factory options and Van Centre fitted accessories.

 Roof load limit: 100kg (with two roof carriers) or 150kg (with at least four roof carriers) for normal roof only. Trailer nose weight: 100kg.

Working	Design	Interior	Assistance	4MOTION	Rear door &	Choose	Transporter	Business	Transporter	Startline	Trendline	Highline	Edition	Sportline	Chassis	Paint,	Wheels	Audio &	Technical	Price list	Offers &	Service &
with you			systems		load space	your van	panel van	Pack	kombi						cabs	trim &		comms	information		finance	warranties
					solutions											upholstery						





















Chassis cabs weights.

Short wheelbase single cab.

Model	Engine/transmission	Gross vehicle weight, kg	Axle load limit, front/rear, kg	Trailer weight braked 12%/ unbraked, kg	Gross train weight, kg
T30	2.0TDI 150PS 7-speed DSG	3,000	1,600 / 1,680	2,500 / 750	5,300

Unladen weight¹, kg	Payload², kg
1,814	1,186

Long wheelbase single cab.

Model	Engine/transmission	Gross vehicle weight, kg	Axle load limit, front/rear, kg	Trailer weight braked 12%/ unbraked, kg	Gross train weight, kg
T30	2.0TDI 102PS 5-speed manual	3,000	1,550 / 1,680	2,200 / 750	4,900
	2.0TDI 150PS 6-speed manual	3,000	1,600 / 1,680	2,500 / 750	5,200
	2.0TDI 150PS 7-speed DSG	3,000	1,600 / 1,680	2,500 / 750	5,300
T32	2.0TDI 150PS 6-speed manual	3,200	1,710 / 1,720	2,500 / 750	5,200
	2.0TDI 150PS 7-speed DSG	3,200	1,710 / 1,720	2,500 / 750	5,300

Unladen weight ¹ , kg	Payload², kg
1,782	1,218
1,860	1,140
1,880	1,120
1,872	1,328
1,892	1,308

Long wheelbase double cab.

Model	Engine/transmission	Gross vehicle weight, kg	Axle load limit, front/rear, kg	Trailer weight braked 12%/ unbraked, kg	Gross train weight, kg
T30	2.0TDI 150PS 6-speed manual	3,000	1,600 / 1,680	2,500 / 750	5,200
	2.0TDI 150PS 7-speed DSG	3,000	1,600 / 1,680	2,500 / 750	5,300
T32	2.0TDI 150PS 6-speed manual	3,200	1,710 / 1,720	2,500 / 750	5,200
	2.0TDI 150PS 7-speed DSG	3,200	1,710 / 1,720	2,500 / 750	5,300

Unladen weight ¹ , kg	Payload², kg
1,965	1,035
1,985	1,015
1,977	1,223
1,997	1,203

- 1 Unladen weight includes approximately 90% fuel load and 75kg for driver.
- 2 Payload = gross vehicle weight minus unladen weight. Quoted weights are for vehicles with standard specification. Unladen weight and payload may be influenced by trimline, factory options and Van Centre fitted accessories.

Roof load limit: 100kg (with two roof carriers) or 150kg (with at least four roof carriers). Trailer nose weight: 100kg.Roof load limit: 50kg (for single cab) and 75kg (for double cab).

Working with you

Assistance

4MOTION Rear door & load space

panel van

Transporter

Transporter kombi

Business

Startline

Trendline

Highline

Edition

Sportline

Chassis cabs

Paint, trim & upholstery

Audio &

.

Offers &

warranties





















Panel van dimensions.

Short wheelbase low roof.

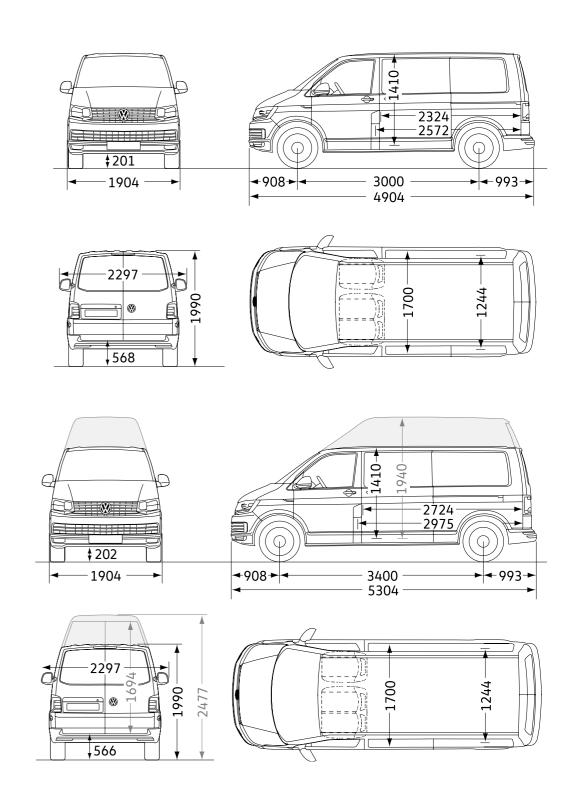
Roof height		Low
Wheelbase		3,000
Load compartment	length	2,572
	width	1,700
	width between wheel arches	1,244
	height	1,410
	floor area	4.3m ²
	load volume	5.8m³
Side sliding door	width	1,017
	height	1,282
Rear wing doors	width	1,473
	height	1,305
Tailgate	width	1,473
	height	1,299
Turning circle (wall to wall)		11.9m

Long wheelbase low and high roof.

Roof height		Low	High ¹			
Wheelbase		3,400	3,400	3,400		
Load compartment	length	2,975	2,975			
	width	1,700	1,700			
	width between wheel arches	1,244	1,244			
	height	1,410	1,940			
	floor area	5.0m ²	5.0m²			
	load volume	6.7m ³	9.3m³			
Side sliding door	width	1,017	1,017			
	height	1,282	1,282			
Optional high side sliding door	width	-	1,017			
	height	-	1,734			
Rear wing doors	width	1,473	1,473			
	height	1,305	1,694			
Tailgate	width	1,473	-			
	height	1,299	-			
Turning circle (wall to wall)		13.2m	13.2m			



Please note: Vehicle drawings are not to scale. All dimensions in millimetres (mm), unless otherwise stated. The height measurements listed may vary by ± 50mm depending on model and equipment fitted.





Interior

Assistance

4MOTION

Rear door &

panel van

Transporter

Business Transporter kombi

Startline

Trendline

Highline

Edition

Sportline

Chassis cabs

Paint, trim & upholstery

Wheels

Audio &

.

Price list

Offers &

warranties





















Kombi dimensions.

Short wheelbase low roof.

Roof height		Low					
Wheelbase		3,000					
Load compartment	length	2,572					
	length behind rear seats	1,600					
	width	1,627					
	width between wheel arches	1,244					
	height	1,397					
	floor area	4.3m ²					
	load volume	5.8m³					
Side sliding door	width	1,017					
	height	1,264					
Rear wing doors	width	1,473					
	height	1,305					
Tailgate	width	1,473					
	height	1,290					
Turning circle (wall to wall)		11.9m					

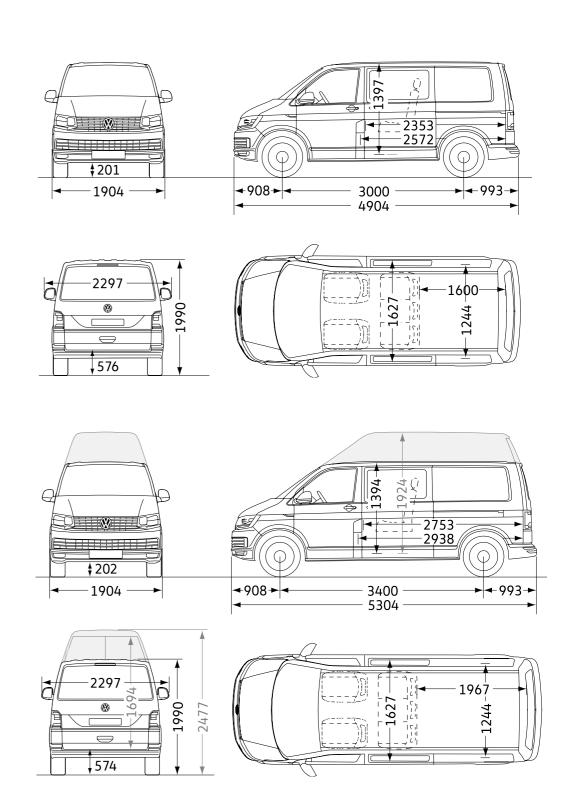
Long wheelbase low and high roof.

Roof height		Low	High¹	
Wheelbase		3,400	3,400	
Load compartment	length	2,938	2,938	
	length behind rear seats	1,967	1,967	
	width	1,627	1,627	
	width between wheel arches	1,244	1,244	
	height	1,394	1,924	
	floor area	5.0m ²	5.0m ²	
	load volume	6.7m ³	9.3m³	
Side sliding door	width	1,017	1,017	
	height	1,264	1,264	
Optional high side sliding door	width	-	1,017	
	height	-	1,717	
Rear wing doors	width	1,473	1,473	
	height	1,305	1,694	
Tailgate	width	1,473	-	
	height	1,290	-	
Turning circle (wall to wall)		13.2m	13.2m	

¹ Indicates optional high roof.

Design

Please note: Vehicle drawings are not to scale. All dimensions in millimetres (mm), unless otherwise stated. The height measurements listed may vary by ± 50mm depending on model and equipment fitted.























































.

















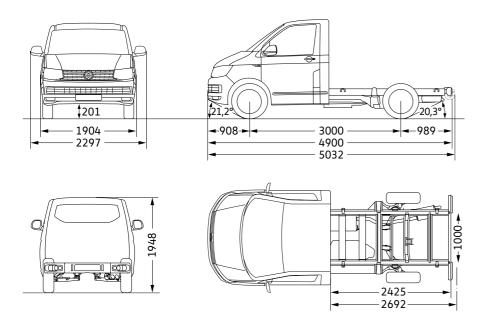






Chassis cabs dimensions.

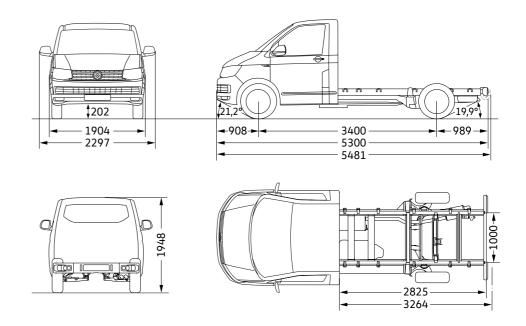
Short wheelbase single cab.



Turning circle (wall to wall)

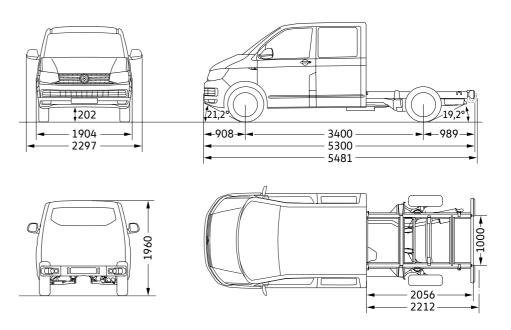
11.9m

Long wheelbase single cab.



Turning circle (wall to wall)

Long wheelbase double cab.



Please note: Vehicle drawings are not to scale. All dimensions in millimetres (mm), unless otherwise stated. The height measurements listed may vary by ± 50mm depending on model and equipment fitted.

Turning circle (wall to wall)

Highline

13.2m

.

Price list

warranties

Transporter

kombi

Business





















Price list.



Upgrade your new Transporter Startline with a Business Pack and save £480.*

* Saving against the cost of purchasing individual items.

- Anti-theft alarm with interior monitoring in cab, back-up horn and towing protection
- Climatic air conditioning system
- Rear parking sensors

FOR ONLY £850 + VAT Find out more



*Manufacturer's on the road (OTR) package.

	g - ·
Delivery to Van Centre	£595.00
Number plates	£20.00
VAT	£123.00
First registration fee	£55.00
Vehicle excise duty (VED) 1st year	£250.00
Basic OTR price (exc. VAT)	£920.00
Total OTR price (inc. VAT)	£1,043.00

Working with you

systems

4MOTION Assistance

Rear door & load space

panel van

Transporter

Business Transporter

kombi

Startline

Trendline

Highline

Edition

Sportline

Chassis

Paint, cabs trim & upholstery Wheels

Audio &

Technical information

. Offers & finance warranties





















Model prices - Panel van short wheelbase.

Trimline Model		Engine/transmission	Basic exc. VAT	Total inc. VAT	Total RRP inc. OTR* exc. VAT	Total RRP inc. OTR* inc. VAT	
Startline	T26	2.0TDI 84PS 5-speed manual	£20,310.00	£24,372.00	£21,230.00	£25,415.00	
	T28	2.0TDI 84PS 5-speed manual	£20,760.00	£24,912.00	£21,680.00	£25,955.00	
		2.0TDI 102PS 5-speed manual	£21,770.00	£26,124.00	£22,690.00	£27,167.00	
		2.0TDI 150PS 6-speed manual	£23,890.00	£28,668.00	£24,810.00	£29,711.00	
	T30	2.0TDI 102PS 5-speed manual	£22,220.00	£26,664.00	£23,140.00	£27,707.00	
		2.0TDI 150PS 6-speed manual	£24,340.00	£29,208.00	£25,260.00	£30,251.00	
		2.0TDI 150PS 7-speed DSG	£26,105.00	£31,326.00	£27,025.00	£32,369.00	
	T32	2.0TDI 102PS 5-speed manual	£22,670.00	£27,204.00	£23,590.00	£28,247.00	
		2.0TDI 150PS 6-speed manual	£24,790.00	£29,748.00	£25,710.00	£30,791.00	
		2.0TDI 150PS 7-speed DSG	£26,555.00	£31,866.00	£27,475.00	£32,909.00	
		2.0TDI 150PS 4MOTION 6-speed manual	£27,285.00	£32,742.00	£28,205.00	£33,785.00	
BlueMotion	T27	2.0TDI 102PS 5-speed manual	£21,605.00	£25,926.00	£22,525.00	£26,969.00	
Trendline	T28	2.0TDI 102PS 5-speed manual	£22,865.00	£27,438.00	£23,785.00	£28,481.00	
		2.0TDI 150PS 6-speed manual	£24,985.00	£29,982.00	£25,905.00	£31,025.00	
	T30	2.0TDI 102PS 5-speed manual	£23,315.00	£27,978.00	£24,235.00	£29,021.00	
		2.0TDI 150PS 6-speed manual	£25,435.00	£30,522.00	£26,355.00	£31,565.00	
		2.0TDI 150PS 7-speed DSG	£27,200.00	£32,640.00	£28,120.00	£33,683.00	
	T32	2.0TDI 150PS 6-speed manual	£25,885.00	£31,062.00	£26,805.00	£32,105.00	
		2.0TDI 150PS 7-speed DSG	£27,650.00	£33,180.00	£28,570.00	£34,223.00	

^{*} Please click here for more details on manufacturer's on the road (OTR) package.

Working



Business

Transporter kombi

Startline











































Model prices - Panel van short wheelbase (continued).

Trimline	Model	Engine/transmission	Basic exc. VAT	Total inc. VAT	Total RRP inc. OTR* exc. VAT	Total RRP inc. OTR* inc. VAT
Highline	T28	2.0TDI 102PS 5-speed manual	£24,600.00	£29,520.00	£25,520.00	£30,563.00
		2.0TDI 150PS 6-speed manual	£26,720.00	£32,064.00	£27,640.00	£33,107.00
		2.0TDI 150PS 7-speed DSG	£28,485.00	£34,182.00	£29,405.00	£35,225.00
	T30	2.0TDI 102PS 5-speed manual	£25,050.00	£30,060.00	£25,970.00	£31,103.00
		2.0TDI 150PS 7-speed DSG	£28,935.00	£34,722.00	£29,855.00	£35,765.00
		2.0BiTDI 204PS 7-speed DSG	£31,545.00	£37,854.00	£32,465.00	£38,897.00
	T32	2.0TDI 150PS 6-speed manual	£28,000.00	£33,600.00	£28,920.00	£34,643.00
		2.0TDI 150PS 7-speed DSG	£29,765.00	£35,718.00	£30,685.00	£36,761.00
		2.0TDI 150PS 4MOTION 6-speed manual	£30,495.00	£36,594.00	£31,415.00	£37,637.00
		2.0BiTDI 204PS 7-speed DSG	£31,995.00	£38,394.00	£32,915.00	£39,437.00
		2.0BiTDI 204PS 4MOTION 7-speed DSG	£34,490.00	£41,388.00	£35,410.00	£42,431.00
Edition	T30	2.0TDI 150PS 6-speed manual	£30,215.00	£36,258.00	£31,135.00	£37,301.00
		2.0TDI 150PS 7-speed DSG	£31,980.00	£38,376.00	£32,900.00	£39,419.00
		2.0BiTDI 204PS 7-speed DSG	£34,590.00	£41,508.00	£35,510.00	£42,551.00
Sportline	T32	2.0BiTDI 204PS 7-speed DSG	£39,105.00	£46,926.00	£40,025.00	£47,969.00

^{*} Please click here for more details on manufacturer's on the road (OTR) package.

Business

Startline









Chassis cabs

























Model prices - Panel van long wheelbase.

Trimline	Model	Engine/transmission	Basic exc. VAT	Total inc. VAT	Total RRP inc. OTR* exc. VAT	Total RRP inc. OTR* inc. VAT
Startline	T28	2.0TDI 102PS 5-speed manual	£22,550.00	£27,060.00	£23,470.00	£28,103.00
	T30	2.0TDI 84PS 5-speed manual	£21,990.00	£26,388.00	£22,910.00	£27,431.00
		2.0TDI 102PS 5-speed manual	£23,000.00	£27,600.00	£23,920.00	£28,643.00
		2.0TDI 150PS 6-speed manual	£25,120.00	£30,144.00	£26,040.00	£31,187.00
	T32	2.0TDI 102PS 5-speed manual	£23,450.00	£28,140.00	£24,370.00	£29,183.00
		2.0TDI 150PS 6-speed manual	£25,570.00	£30,684.00	£26,490.00	£31,727.00
		2.0TDI 150PS 7-speed DSG	£27,335.00	£32,802.00	£28,255.00	£33,845.00
		2.0TDI 150PS 4MOTION 6-speed manual	£28,065.00	£33,678.00	£28,985.00	£34,721.00
Trendline	T28	2.0TDI 102PS 5-speed manual	£23,645.00	£28,374.00	£24,565.00	£29,417.00
		2.0TDI 150PS 6-speed manual	£25,765.00	£30,918.00	£26,685.00	£31,961.00
	T30	2.0TDI 102PS 5-speed manual	£24,095.00	£28,914.00	£25,015.00	£29,957.00
		2.0TDI 150PS 6-speed manual	£26,215.00	£31,458.00	£27,135.00	£32,501.00
	T32	2.0TDI 150PS 6-speed manual	£26,665.00	£31,998.00	£27,585.00	£33,041.00

^{*} Please click here for more details on manufacturer's on the road (OTR) package.









Trendline













Technical information























Model prices - Panel van long wheelbase (continued).

Trimline	Model	Engine/transmission	Basic exc. VAT	Total inc. VAT	Total RRP inc. OTR* exc. VAT	Total RRP inc. OTR* inc. VAT	
Highline	T28	2.0TDI 150PS 6-speed manual	£27,500.00	£33,000.00	£28,420.00	£34,043.00	
		2.0TDI 150PS 7-speed DSG	£29,265.00	£35,118.00	£30,185.00	£36,161.00	
	T30	2.0TDI 102PS 5-speed manual	£25,830.00	£30,996.00	£26,750.00	£32,039.00	
		2.0TDI 150PS 6-speed manual	£27,950.00	£33,540.00	£28,870.00	£34,583.00	
		2.0TDI 150PS 7-speed DSG	£29,715.00	£35,658.00	£30,635.00	£36,701.00	
		2.0BiTDI 204PS 7-speed DSG	£32,325.00	£38,790.00	£33,245.00	£39,833.00	
	T32 2.0TDI 150PS 6-speed manual		£28,780.00	£34,536.00	£29,700.00	£35,579.00	
		2.0TDI 150PS 7-speed DSG	£30,545.00	£36,654.00	£31,465.00	£37,697.00	
		2.0TDI 150PS 4MOTION 6-speed manual	£31,275.00	£37,530.00	£32,195.00	£38,573.00	
		2.0BiTDI 204PS 7-speed DSG	£32,775.00	£39,330.00	£33,695.00	£40,373.00	
		2.0BiTDI 204PS 4MOTION 7-speed DSG	£35,270.00	£42,324.00	£36,190.00	£43,367.00	
Sportline	T32	2.0BiTDI 204PS 7-speed DSG	£39,885.00	£47,862.00	£40,805.00	£48,905.00	

^{*} Please click here for more details on manufacturer's on the road (OTR) package.

















Chassis cabs

Paint, trim & upholstery

Audio &



• • • • •





















Model prices - Kombi short wheelbase.

Trimline Model		Engine/transmission	Basic exc. VAT	Total inc. VAT	Total RRP inc. OTR* exc. VAT	Total RRP inc. OTR* inc. VAT	
Startline	T30	2.0TDI 102PS 5-speed manual	£23,525.00	£28,230.00	£24,445.00	£29,273.00	
		2.0TDI 150PS 6-speed manual	£25,645.00	£30,774.00	£26,565.00	£31,817.00	
	T32	2.0TDI 150PS 6-speed manual	£26,095.00	£31,314.00	£27,015.00	£32,357.00	
Trendline	T30	2.0TDI 102PS 5-speed manual	£24,910.00	£29,892.00	£25,830.00	£30,935.00	
		2.0TDI 150PS 6-speed manual	£27,030.00	£32,436.00	£27,950.00	£33,479.00	
	T32	2.0TDI 150PS 6-speed manual	£27,480.00	£32,976.00	£28,400.00	£34,019.00	
Highline	T30	2.0TDI 102PS 5-speed manual	£26,765.00	£32,118.00	£27,685.00	£33,161.00	
riigiiiiie	130	2.0TDI 150PS 6-speed manual	£28,885.00	£34,662.00	£29,805.00	£35,705.00	
		2.0TDI 150PS 7-speed DSG	£30,650.00	£36,780.00	£31,570.00	£37,823.00	
		2.0BiTDI 204PS 7-speed DSG	£33,155.00	£39,786.00	£34,075.00	£40,829.00	
		2.0BiTDI 204PS 4MOTION 7-speed DSG	£35,650.00	£42,780.00	£36,570.00	£43,823.00	
	T32	2.0TDI 102PS 5-speed manual	£27,490.00	£32,988.00	£28,410.00	£34,031.00	
		2.0TDI 150PS 6-speed manual	£29,610.00	£35,532.00	£30,530.00	£36,575.00	
		2.0TDI 150PS 7-speed DSG	£31,375.00	£37,650.00	£32,295.00	£38,693.00	
		2.0TDI 150PS 4MOTION 6-speed manual	£32,105.00	£38,526.00	£33,025.00	£39,569.00	
		2.0BiTDI 204PS 7-speed DSG	£33,605.00	£40,326.00	£34,525.00	£41,369.00	
		2.0BiTDI 204PS 4MOTION 7-speed DSG	£36,100.00	£43,320.00	£37,020.00	£44,363.00	
Edition	T30	2.0TDI 150PS 6-speed manual	£31,930.00	£38,316.00	£32,850.00	£39,359.00	
		2.0TDI 150PS 7-speed DSG	£33,695.00	£40,434.00	£34,615.00	£41,477.00	
Sportline	T32	2.0BiTDI 204PS 7-speed DSG	£42,735.00	£51,282.00	£43,655.00	£52,325.00	

^{*} Please click here for more details on manufacturer's on the road (OTR) package.

Norking	Design	Interior	Assistance	4MOTION	Rear door &	Choose	Transporter	Business	Transporter	Startline	Trendline	Highline	Edition	Sportline	Chassis	Paint,	Wheels	Audio &	Technical	Price list	Offers &	Service &
with you			systems		load space	your van	panel van	Pack	kombi						cabs	trim &		comms	information	/	finance	warranties
					solutions											upholstery						





















Model prices - Kombi long wheelbase.

Trimline	Model	Engine/transmission	Basic exc. VAT	Total inc. VAT	Total RRP inc. OTR* exc. VAT	Total RRP inc. OTR* inc. VAT
Startline	T32	2.0TDI 102PS 5-speed manual	£24,755.00	£29,706.00	£25,675.00	£30,749.00
		2.0TDI 150PS 6-speed manual	£26,875.00	£32,250.00	£27,795.00	£33,293.00
 Trendline	T32	2.0TDI 102PS 5-speed manual	£26,140.00	£31,368.00	£27,060.00	£32,411.00
		2.0TDI 150PS 6-speed manual	£28,260.00	£33,912.00	£29,180.00	£34,955.00
Highline	T32	2.0TDI 150PS 6-speed manual	£30,390.00	£36,468.00	£31,310.00	£37,511.00
		2.0TDI 150PS 7-speed DSG	£32,155.00	£38,586.00	£33,075.00	£39,629.00
		2.0TDI 150PS 4MOTION 6-speed manual	£32,885.00	£39,462.00	£33,805.00	£40,505.00
		2.0BiTDI 204PS 7-speed DSG	£34,385.00	£41,262.00	£35,305.00	£42,305.00
		2.0BiTDI 204PS 4MOTION 7-speed DSG	£36,880.00	£44,256.00	£37,800.00	£45,299.00
Sportline	T32	2.0BiTDI 204PS 7-speed DSG	£43,515.00	£52,218.00	£44,435.00	£53,261.00

^{*} Please click here for more details on manufacturer's on the road (OTR) package.

Business

Startline





Edition







Paint, trim & upholstery





















Model prices - Chassis cab short wheelbase.

Trimline	Model	Engine/transmission	Basic exc. VAT	Total inc. VAT	Total RRP inc. OTR* exc. VAT	Total RRP inc. OTR* inc. VAT
Single cab	T30	2.0TDI 150PS 7-speed DSG	£24,415.00	£29,298.00	£25,335.00	£30,341.00

^{*} Please click here for more details on manufacturer's on the road (OTR) package.

Model prices - Chassis cab long wheelbase.

Trimline	Model	Engine/transmission	Basic exc. VAT	Total inc. VAT	Total RRP inc. OTR* exc. VAT	Total RRP inc. OTR* inc. VAT
Single cab	T30	2.0TDI 102PS 5-speed manual	£21,025.00	£25,230.00	£21,945.00	£26,273.00
		2.0TDI 150PS 6-speed manual	£23,150.00	£27,780.00	£24,070.00	£28,823.00
		2.0TDI 150PS 7-speed DSG	£24,920.00	£29,904.00	£25,840.00	£30,947.00
	T32	2.0TDI 150PS 6-speed manual	£23,600.00	£28,320.00	£24,520.00	£29,363.00
		2.0TDI 150PS 7-speed DSG	£25,370.00	£30,444.00	£26,290.00	£31,487.00
Double cab	T30	2.0TDI 150PS 6-speed manual	£25,385.00	£30,462.00	£26,305.00	£31,505.00
		2.0TDI 150PS 7-speed DSG	£27,155.00	£32,586.00	£28,075.00	£33,629.00
	T32	2.0TDI 150PS 6-speed manual	£25,835.00	£31,002.00	£26,755.00	£32,045.00
		2.0TDI 150PS 7-speed DSG	£27,605.00	£33,126.00	£28,525.00	£34,169.00

^{*} Please click here for more details on manufacturer's on the road (OTR) package.























Audio &

Technical information



.

warranties





















Options - Panel van and kombi.

			Startline.		Trendline.		Highline.		Sportline.
Paint.		Basic exc. VAT	Total RRP inc. VAT	Basic exc. VAT	Total RRP inc. VAT	Basic exc. VAT		Basic exc. VAT	
Solid. Bright Orange (E3E3) ¹ , Candy White (B4B4), Cherry Red (4B4B), Deep Ocean ¹ (0P0P), Pure Grey ¹ (J2J2), Summer Blue ¹ (E2E2).	PV/K	0	0	0	0	0	0	-	-
Solid. Grape Yellow (1C1C).	PV/K	£210.00	£252.00	-	-	-	-	-	-
Metallic. Acapulco Blue (2W2W), Bamboo Garden Green (3T3T), Chestnut Brown (H4H4), Indium Grey (X3X3), Mojave Beige (1B1B), Reflex Silver ² (8E8E), Starlight Blue (3S3S).	PV/K	£580.00	£696.00	£580.00	£696.00	£580.00	£696.00	£580.00	£696.00
Pearl effect. Deep Black ² (2T2T).	PV/K	£580.00	£696.00	£580.00	£696.00	£580.00	£696.00	£580.00	£696.00
Mother-of-Pearl. Oryx White (OROR).	PV/K	£980.00	£1,176.00	£980.00	£1,176.00	£980.00	£1,176.00	-	-
Special paint. Candy White with black contrast roof ² .	PV/K	_	_	_	-	_	_	£1,070.00	£1,284.00
Upholstery. Seat trim covers in Austin fabric									
Seat trim covers in Austin fabric. Seats: Moonrock Grey – Titanium Black/Dashboard upper: Titanium Black/Lower: Moonrock Grey/Flooring: Black. Seats: Titanium Black/Dashboard upper: Titanium Black/Lower: Moonrock Grey/Flooring: Black.	PV/K	•	•	_	_	+	_	-	-
Seat trim covers in Leatherette. Seats: Titanium Black/Dashboard upper: Titanium Black/Lower: Moonrock Grey/Flooring: Black.	PV/K	£55.00	£66.00	£55.00	£66.00	£55.00	£66.00	-	-
Seat trim covers in Marathon Robust fabric in cab, Leatherette for passenger compartment. Seats: Moonrock Grey – Titanium Black/Dashboard upper: Titanium Black/Lower: Moonrock Grey/Flooring: Black.	PV/K	£115.00	£138.00	£115.00	£138.00	£115.00	£138.00	-	-
Seat trim covers in Simora fabric. Seats: Titanium Black/Dashboard upper: Titanium Black/Lower: Moonrock Grey/Flooring: Black.	PV/K	-	-	•	•	•	•	_	_
Sportline leather. Seats: Embossed black and red leather. Dashboard upper: Titanium Black/Lower: Moonrock Grey/Flooring: Black.	PV/K	_	-	-	-	_	_	•	•

- Standard Not available O At no extra cost Where additional equipment is required by chosen options, additional equipment will be charged at the prices shown.
- 1 Bright Orange, Deep Ocean, Pure Grey and Summer Blue are only available on Startline.
- 2 Reflex Silver metallic, Deep Black pearl effect and Candy White with black contrast roof special paints are available on Sportline models.

Working with you	Design	Interior	Assistance systems		Transporter panel van		Startline	Trendline	Highline	Edition	Sportline	Chassis cabs	Paint, trim & upholstery	Wheels	Technical information		Service & warranties





















			Startline.		Trendline.		Highline.		Sportline.
Seating.		Basic exc. VAT	Total RRP inc. VAT	Basic exc. VAT	Total RRP inc. VAT	Basic exc. VAT	Total RRP inc. VAT	Basic exc. VAT	Total RRP inc. VAT
2-seater bench on the driver side and individual seat with easy-entry feature on the passenger side in 2nd row of seats.	К	£120.00	£144.00	£120.00	£144.00	£120.00	£144.00	•	•
Armrest for driver seat.	PV	£80.00	£96.00	•	•	•	•	•	•
Dual passenger seat in cab.	PV	•	•	•	•	•	•	•	•
	K	£185.00	£222.00	£165.00	£198.00	£165.00	£198.00	-	-
Dual passenger seat in cab with integrated storage compartment.	PV	£100.00	£120.00	£100.00	£120.00	£100.00	£120.00	£100.00	£120.00
	K	£270.00	£324.00	£255.00	£306.00	£255.00	£306.00	-	-
Heated driver and front passenger seats. Separately controllable. Only in combination with either Climatic cab A/C, Climatic cab A/C with manual passenger heating, Climatic cab and passenger A/C (semi-automatic) with manual passenger compartment heating system at additional cost.	PV/K	£270.00	£324.00	£270.00	£324.00	£270.00	£324.00	£270.00	£324.00
Height-adjustment (manual) and lumbar support (manual) for	PV	£95.00	£114.00	£95.00	£114.00	£95.00	£114.00	-	-
driver and single front passenger seats. Only in combination with single front passenger seat.	К	£95.00	£114.00	•	•	•	•	•	•
Single front passenger seat.	PV	0	0	0	0	0	0	0	0
	K	•	•	•	•	•	•	•	•
Swivel seat. Driver and front passenger seat with armrest for driver and passenger, not height-adjustable. On Trendline and Highline panel van models this option will also remove the standard bulkhead.	PV K	£100.00	£120.00	£100.00	£120.00	£100.00	£120.00	-	-
Stanuaru bulkneau.	K	£390.00	£408.00	£245.00	£294.00	£245.00	£294.00	-	=

[•] Standard - Not available O At no extra cost Where additional equipment is required by chosen options, additional equipment will be charged at the prices shown.

Working	Design	Interior	Assistance	4MOTION	Rear door &	Choose	Transporter	Business	Transporter	Startline	Trendline	Highline	Edition	Sportline	Chassis	Paint,	Wheels	Audio &	Technical	Price list	Offers &	Service &
with you			systems		load space	your van	panel van	Pack	kombi						cabs	trim &		comms	information		finance	warranties
					solutions											upholstery				• • • • • •		



















			Startline.		Trendline.		Highline.		Sportline.
Wheels and tyres.		Basic exc. VAT	Total RRP inc. VAT	Basic exc. VAT	Total RRP inc. VAT	Basic exc. VAT	Total RRP inc. VAT	Basic exc. VAT	Total RRP inc. VAT
16" Clayton alloy wheels. 6.5J x 16. 4 alloys. Not available on T32 Gross vehicle weight vehicles or 204PS.	PV/K	£675.00	£810.00	£575.00	£690.00	•	•	_	-
17" Devonport alloy wheels. 7J x 17. 4 alloys. Not available on Startline or Trendline T32 Gross vehicle weight vehicles. Tyre size: 235/55 R17 103H. Optimised rolling resistance.	Highline 204PS and/or T32	-	-	-	_	•	•	-	_
18" Sportline alloy wheels. Choice of Black, Silver or Anthracite.	PV/K	-	-	_	_	-	-	•	•
All-weather tyres. Please contact your local Van Centre for availability on specific models.	PV/K	From £120.00	From £144.00	From £120.00	From £144.00	From £120.00	From £144.00	-	-
Winter tyres. Not available on T32 Gross vehicle weight vehicles, 204PS Highline engines.	PV/K	From £120.00	From £144.00	From £120.00	From £144.00	From £120.00	From £144.00	-	-
Wheel and tyre accessories.									
Tyre mobility kit in lieu of spare wheel. Includes 12V compressor and tyre sealant.	PV/K	0	0	0	0	0	0	•	•
Audio and communications.									
App-Connect. Only in combination with Composition Media DAB+ radio, or Discover Media navigation system at an additional cost.	PV/K	£140.00	£168.00	£140.00	£168.00	£140.00	£168.00	_	-
Bluetooth® hands-free set.	PV/K	•	•	•	•	•	•	•	•
Composition Colour DAB+ radio with 5" touch-screen.	PV/K	•	•	•	•	•	•	-	_
Composition Media DAB+ radio with 6.33" touch-screen.	PV/K	£370.00	£444.00	£370.00	£444.00	£370.00	£444.00	-	_
Discover Media navigation system.	PV/K	£945.00	£1,134.00	£945.00	£1,134.00	£945.00	£1,134.00	•	•
Voice control. Only in combination with Composition Media radio or Discover Media Navigation system at an additional cost.	PV/K	£160.00	£192.00	£160.00	£192.00	£160.00	£192.00	£160.00	£192.00
Volkswagen Media Control and App-Connect. Only in combination with Discover Media Navigation system at an additional cost.	PV/K	£185.00	£222.00	£185.00	£222.00	£185.00	£222.00	•	•

• Standard - Not available O At no extra cost Where additional equipment is required by chosen options, additional equipment will be charged at the prices shown.

Working with you	Design	Interior	Assistance systems	Rear door & load space			Startline	Trendline	Highline	Edition	Sportline	Chassis cabs	Paint, trim &	Wheels	Technical information		Service & warranties
j				solutions									upholstery				





















			Startline.		Trendline.		Highline.		Sportline.
Comfort and convenience.		Basic exc. VAT	Total RRP inc. VAT	Basic exc. VAT	Total RRP inc. VAT	Basic exc. VAT	Total RRP inc. VAT	Basic exc. VAT	Total RRP inc. VAT
Dashboard console with 1-DIN slot and positions for additional switches. Replaces standard tray.	PV	£55.00	£66.00	£55.00	£66.00	£55.00	£66.00	£55.00	£66.00
Headlight washer system and heated washer nozzles (windscreen) with washer fluid level indicator.	PV/K	£220.00	£264.00	£220.00	£264.00	£220.00	£264.00	•	•
Driver assistance.									
Adaptive Cruise Control (ACC) including Front Assist with City Emergency Braking System (Max speed 99mph where law permits). Only in combination with leather multi-function steering wheel.	PV/K	£465.00	£558.00	£335.00	£402.00	£335.00	£402.00	£335.00	£402.00
Cruise control.	PV/K	£125.00	£150.00	•	•	•	•	•	•
High Beam Assist.	PV/K	£330.00	£396.00	£120.00	£144.00	£120.00	£144.00	£120.00	£144.00
Leather multi-function steering wheel and gearknob with radio and telephone controls.	PV/K	£315.00	£378.00	£315.00	£378.00	•	•	•	•
Parking sensors, rear. Acoustic warning signal for obstacles in the rear. See Business Pack offer.	PV/K	£240.00	£288.00	•	•	•	•	_	-
Parking sensors, front and rear.	PV/K	£415.00	£498.00	£290.00	£348.00	£290.00	£348.00	-	-
Parking sensors, front and rear with rear-view camera. On Panel van only in combination with a tailgate.	PV/K	£585.00	£702.00	£455.00	£546.00	£455.00	£546.00	•	•
Side Scan with cruise control. Only in combination with Lights & Vision pack, folding wing mirrors and tailgate (standard on kombi), at an additional cost. SWB only.	PV/K	£495.00	£594.00	£390.00	£468.00	£390.00	£468.00	-	_

• Standard - Not available O At no extra cost Where additional equipment is required by chosen options, additional equipment will be charged at the prices shown.

PV Panel van K Kombi

Upgrade with the Business Pack.

Your Volkswagen Transporter can now feature rear parking sensors, air-conditioning and an alarm for as little as £850 +VAT. This pack provides you and your business with savings on some of our most popular and valuable features, so your business can stay ahead of the curve without breaking the bank. Available on Startline panel van models.



Business



Chassis

Paint, trim & upholstery

Audio &

nical nation	Pr	ice	e li	is
lation	0	0	0	0





















			Startline.		Trendline.		Highline.		Sportline.
Packages.		Basic exc. VAT	Total RRP inc. VAT	Basic exc. VAT		Basic exc. VAT		Basic exc. VAT	Total RRP inc. VAT
Business Pack. Air conditioning component. Anti-theft alarm system with interior monitoring in cab, back-up horn and tow-away protection. Climatic cab air conditioning system (semi-automatic). Parking sensors, rear.	PV	£850.00	£1,020.00	-	-	-	-	-	_
Comfort dash with wide centre console and bottle compartment. Only in combination with a single front passenger seat, carpet floor in cab, decorative insert in anthracite or decorative insert in outside body colour and removal of front socket at additional cost.	К	-	_	_	-	£420.00	£504.00	•	•
Front fog lights with cornering lights.	PV/K	£320.00	£384.00	£320.00	£384.00	•	•	•	•
LED headlights with LED daytime running lights. Only in combination with headlight washer system, heated washer nozzles and washer fluid level indicator.	PV/K	-	_	£1,200.00	£1,440.00	£1,200.00	£1,440.00	_	-
LED headlights with LED daytime running lights and LED tail lights. Only in combination with a tailgate.	PV/K	-	_	£1,485.00	£1,782.00	£1,485.00	£1,782.00	•	•
Non-smoker's pack. 12V socket and cup holder in dashboard.	PV/K	•	•	•	•	•	•	•	•
Wing mirrors, folding. Heated, electrically adjustable and folding wing mirrors. Body-coloured for Trendline and Highline.	PV/K	£200.00	£240.00	£200.00	£240.00	£200.00	£240.00	•	•

[•] Standard - Not available O At no extra cost Where additional equipment is required by chosen options, additional equipment will be charged at the prices shown.

PV Panel van K Kombi

Upgrade with the Business Pack.

Your Volkswagen Transporter can now feature rear parking sensors, air-conditioning and an alarm for as little as £850 +VAT. This pack provides you and your business with savings on some of our most popular and valuable features, so your business can stay ahead of the curve without breaking the bank. Available on Startline panel van models.























heels

Audio & Teo

Technical information

Price list Offers & finance

.





















			Startline.		Trendline.		Highline.		Sportline.
Body and chassis.		Basic exc. VAT	Total RRP inc. VAT	Basic exc. VAT		Basic exc. VAT	Total RRP inc. VAT	Basic exc. VAT	Total RRP inc. VAT
Differential lock. 4MOTION only.	PV/K	£535.00	£642.00	£535.00	£642.00	£535.00	£642.00	-	-
Electric sliding doors, driver and passenger side. Only in combination with either Climatic cab air conditioning system (semi-automatic), or Climatic cab A/C (semi-automatic) with manually controlled passenger compartment heating system, or Climatic cab and passenger compartment A/C (semi-automatic) with second heating system in passenger compartment and four remote control folding keys at an additional cost.	K	£770.00	£924.00	£770.00	£924.00	£770.00	£924.00	£770.00	£924.00
Roof, high, body-coloured painted plastic with high rear wing doors without windows. LWB only.	PV/K	£1,260.00	£1,512.00	£1,260.00	£1,512.00	£1,260.00	£1,512.00	-	_
Roof, high, Candy White plastic with high rear wing doors without windows. LWB only.	PV/K	£1,105.00	£1,326.00	£1,105.00	£1,326.00	£1,105.00	£1,326.00	-	_
Manual side sliding door, driver side.	PV	£505.00	£606.00	£505.00	£606.00	£505.00	£606.00	£505.00	£606.00
	K	£505.00	£606.00	£505.00	£606.00	£505.00	£606.00	•	•
Manual side sliding door, passenger side.	PV/K	•	•	•	•	•	•	•	•
Mudflaps.	PV/K	£125.00	£150.00	£125.00	£150.00	£125.00	£150.00	£125.00	£150.00
Power latching for driver side sliding door. Only in combination with manual side sliding door, driver side, at an additional cost.	PV/K	£115.00	£138.00	£115.00	£138.00	£115.00	£138.00	•	•
Power latching for passenger side sliding door.	PV/K	£115.00	£138.00	£115.00	£138.00	£115.00	£138.00	•	•
Power latching for tailgate. On a panel van, only in combination with a tailgate and load floor covering.	PV/K	£110.00	£132.00	£110.00	£132.00	£110.00	£132.00	£110.00	£132.00
Rear wing doors with 250° hinges. LWB only.	PV/K	£300.00	£360.00	£300.00	£360.00	-	-	-	-
Rear wing doors with heated windows.	K	£175.00	£210.00	£175.00	£210.00	£175.00	£210.00	-	_

• Standard - Not available O At no extra cost Where additional equipment is required by chosen options, additional equipment will be charged at the prices shown.

Working	Design	Interior	Assistance	4MOTION	Rear door &	Choose	Transporter	Business	Transporter	Startline	Trendline	Highline	Edition	Sportline	Chassis	Paint,	Wheels	Audio &	Technical	Price list	Offers &	Service &
with you			systems		load space	your van	panel van	Pack	kombi						cabs	trim &		comms	information		finance	warranties
					solutions											upholstery						





















			Startline.		Trendline.		Highline.		Sportline.
Body and chassis (continued).		Basic exc. VAT	Total RRP inc. VAT	Basic exc. VAT	Total RRP inc. VAT	Basic exc. VAT	Total RRP inc. VAT	Basic exc. VAT	Total RRP inc. VAT
Rear wing doors without windows.									
	PV	•	•	•	•	•	•	-	_
Tailgate with heated rear window.	PV	0	0	0	0	0	0	-	-
	K	•	•	•	•	•	•	•	•
Tailgate without rear window.	PV	0	0	0	0	0	0	•	•
	K	0	0	0	0	0	0	0	0
Tailgate, electric with rear window and power latching.	PV	£510.00	£612.00	£510.00	£612.00	£510.00	£612.00	£510.00	£612.00
Towbar, fixed. Includes trailer stabilisation.	PV/K	£440.00	£528.00	£440.00	£528.00	£440.00	£528.00	£440.00	£528.00
Towbar preparation. Includes trailer stabilisation.	PV/K	£200.00	£240.00	£200.00	£240.00	£200.00	£240.00	•	•
Towbar, removable/lockable. Includes trailer stabilisation.	PV/K	£550.00	£660.00	£550.00	£660.00	£550.00	£660.00	£550.00	£660.00
Without model designation badge.	PV/K	0	0	0	0	0	0	-	-
Cargo area.									
Bulkhead, full with fixed window, including eight load-lashing rings.	PV	£110.00	£132.00	£110.00	£132.00	£110.00	£132.00	£110.00	£132.00
Bulkhead, full without window, including eight load-lashing rings.	PV	•	•	•	•	•	•	•	•
Carpet flooring in cab.	PV	£85.00	£102.00	£85.00	£102.00	£85.00	£102.00	£85.00	£102.00
	K	£85.00	£102.00	£85.00	£102.00	£85.00	£102.00	•	•
Load side lining, half-height.	PV	•	•	•	•	•	•	•	•
Rubber floor covering in cab.	PV	•	•	•	•	•	•	•	•
	K	•	•	•	•	•	•	-	-

[•] Standard - Not available O At no extra cost Where additional equipment is required by chosen options, additional equipment will be charged at the prices shown.

Working with you	Design	Interior	Assistance systems	Rear door & load space					Startline	Trendline	Highline	Edition	Sportline	Chassis cabs	Paint, trim &	Wheels		Technical information		Service & warranties
With you			Systems	solutions	your van	paner van	1 ack	ROIIIDI						cabs	upholstery		COIIIIII	miormation	 illiance	warrances
				Solutions											upiloistery					





















			Startline.		Trendline.		Highline.		Sportline.
Electrical.		Basic exc. VAT	Total RRP inc. VAT						
Digital tachograph. Only in combination with Composition Media DAB+ radio or Discover Media navigation system at an additional cost.	PV/K	£520.00	£624.00	£520.00	£624.00	£520.00	£624.00	£520.00	£624.00
Electrical interface for external use. Terminal block in driver seat.	PV/K	£55.00	£66.00	£55.00	£66.00	£55.00	£66.00	£55.00	£66.00
Second maintenance-free battery with cut-off relay.	PV/K	£220.00	£264.00	£220.00	£264.00	£220.00	£264.00	£220.00	£264.00
Heating and ventilation.									
Climatic cab air conditioning system (semi-automatic). See Business Pack offer.	PV/K	£900.00	£1,080.00	£900.00	£1,080.00	•	•	•	•
Climatic cab air conditioning system (semi-automatic) with manually controlled passenger/load compartment heating system.	PV/K	£1,075.00	£1,290.00	£1,075.00	£1,290.00	£550.00	£660.00	£550.00	£660.00
Manually controlled cab heating system.	PV/K	•	•	•	•	-	-	-	-
Programmable parking heater (air) with radio remote control, auxiliary heater (coolant-based) and second battery. Provides an auxiliary heater combined with a supplementary air heater. The two heaters heat the vehicle when parked and support the engine to heat the vehicle when cold. The supplementary heater is controlled via the remote control or the operating unit in the roof which has settings for the switch-on time, day and temperature - includes second battery.	PV/K	£2,260.00	£2,712.00	£2,260.00	£2,712.00	£2,260.00	£2,712.00	£2,260.00	£2,712.00

• Standard - Not available O At no extra cost Where additional equipment is required by chosen options, additional equipment will be charged at the prices shown.

PV Panel van K Kombi

Upgrade with the Business Pack.

Your Volkswagen Transporter can now feature rear parking sensors, air-conditioning and an alarm for as little as £850 +VAT. This pack provides you and your business with savings on some of our most popular and valuable features, so your business can stay ahead of the curve without breaking the bank. Available on Startline panel van models.























Audio &

Technical information

Offers & finance





















			Startline.		Trendline.		Highline.		Sportline.
Safety and security.		Basic exc. VAT	Total RRP inc. VAT	Basic exc. VAT	Total RRP inc. VAT	Basic exc. VAT	Total RRP inc. VAT	Basic exc. VAT	Total RRP inc. VAT
Airbags, driver and front passenger with seatbelt tensioners and passenger airbag deactivation.	PV/K	•	•	•	•	•	•	•	•
Airbags, front passenger, deleted.	PV/K	0	0	0	0	0	0	0	0
Anti-theft alarm system with interior monitoring in cab, back-up horn and tow-away protection. See Business Pack offer.	PV/K	£190.00	£228.00	£190.00	£228.00	•	•	•	•
Electronic engine immobiliser.	PV/K	•	•	•	•	-	-	-	-
First aid kit with warning triangle and safety vest.	PV/K	£45.00	£54.00	£45.00	£54.00	£45.00	£54.00	£45.00	£54.00
Four remote control folding keys. Two additional remote folding keys.	PV/K	£90.00	£108.00	£90.00	£108.00	£90.00	£108.00	£90.00	£108.00
Two remote control folding keys.	PV/K	•	•	•	•	•	•	•	•
Windows.									
Heat insulating glass (Green) in cab.	PV	•	•	•	•	•	•	•	•
Heat insulating glass (Green) in cab and passenger/ load compartment.	K	•	•	-	-	-	-	-	-
Privacy glass in passenger compartment with heat insulating glass (Green) in cab.	К	-	-	•	•	•	•	•	•
Rear window, heated with wash-wipe.	PV	£125.00	£150.00	£125.00	£150.00	£125.00	£150.00	£125.00	£150.00
	K	•	•	•	•	•	•	•	•

• Standard - Not available O At no extra cost Where additional equipment is required by chosen options, additional equipment will be charged at the prices shown.

Working	Design	Interior	Assistance	4MOTION	Rear door &	Choose	Transporter	Business	Transporter	Startline	Trendline	Highline	Edition	Sportline	Chassis	Paint,	Wheels	Audio &	Technical	Price list	Offers &	Service &
with you			systems		load space	your van	panel van	Pack	kombi						cabs	trim &		comms	information		finance	warranties
					solutions											upholstery						



















0

0



Options - Chassis cab.

Titanium Black/Titanium Black-Anthracite/Black.

Paint.	Basic exc. VAT	Total RRP inc. VAT
Solid. Bright Orange (E3E3), Candy White (B4B4), Cherry Red (4B4B), Deep Ocean (0P0P), Pure Grey (J2J2), Summer Blue (E2E2).	0	0
Solid. Grape Yellow (1C1C).	£210.00	£252.00
Metallic. Acapulco Blue (2W2W), Bamboo Garden Green (3T3T), Chestnut Brown (H4H4), Indium Grey (X3X3), Mojave Beige (1B1B), Reflex Silver (8E8E), Starlight Blue (3S3S).	£580.00	£696.00
Pearl effect. Deep Black (2T2T).	£580.00	£696.00
Upholstery.		
Seat trim covers in Austin fabric. Seats: Moonrock Grey – Titanium Black/Dashboard upper: Titanium Black/Lower: Moonrock Grey/Flooring: Black. Seats: Titanium Black/Dashboard upper: Titanium Black/Lower: Moonrock Grey/Flooring: Black.	•	•
Seat trim covers in Leatherette. Seats: Titanium Black/Dashboard upper: Titanium Black/Lower: Moonrock Grey/Flooring: Black.	£55.00	£66.00
Seat trim covers in Robust Marathon fabric in cab – Leatherette for passenger compartment. Seats: Moonrock Grey – Titanium Black/ Dashboard upper: Titanium Black/Lower: Moonrock Grey/Flooring: Black.	£115.00	£138.00
Seat trim covers in Simora fabric. Seats: Titanium Black/Dashboard upper: Titanium Black/Lower: Moonrock Grey/Flooring: Black.	£75.00	£90.00
Interior trim colours.		
Moon Rock Grey-Titanium Black/Titanium Black-Moon Rock Grey/Black.	•	•

• Standard - Not available O At no extra cost Where additional equipment is required by chosen options, additional equipment will be charged at the prices shown.

Working	Design	Interior	Assistance	4MOTION	Rear door &	Choose	Transporter	Business	Transporter	Startline	Trendline	Highline	Edition	Sportline	Chassis	Paint,	Wheels	Audio &	Technical	Price list	Offers &	Service &
with you			systems		load space	your van	panel van	Pack	kombi						cabs	trim &		comms	information		finance	warranties
					solutions											upholstery						
																				00000		





















Options - Chassis cab (continued).

Seating.	Basi exc. VA	
Armrest for driver seat.	£80.00	£96.00
Armrest for driver and single front passenger seats.	£125.00	£150.00
Dual passenger seat in cab with integrated storage compartment.	£100.00	£120.00
Heated driver and front passenger seats.	£255.00	£306.00
Height adjustment for driver and single passenger seats (manual).	£95.00	£114.00
Height adjustment for driver seat in (manual).	£45.00	£54.00
Lumbar support for driver and single passenger seats (manual).	£95.00	£114.00
Lumbar support for driver seat (manual).	£45.00	£54.00
Single front passenger seat.	0	0
Swivel seat for driver (not height-adjustable).	£255.00	£306.00
Swivel seat for passenger (not height-adjustable).	£345.00	£414.00
Without passenger seat in 1st row of seats.	0	0
Wheels and tyres.		
16" Clayton alloy wheels. 6.5J x 16. 4 alloys. T30 Gross vehicle weight only.	£675.00	£810.00
17" Devonport alloy wheels. 7J x 17. 4 alloys. T30 Gross vehicle weight only.	£1,195.00	£1,434.00
17" steel wheels. 7J x 17. 4 alloys.	£650.00	£780.00
All-weather and winter tyres. Please contact your local Van Centre for availability.	From £120.00	From £144.00
Branded tyres. Please contact your local Van Centre for availability.	From £30.00	From £36.00

• Standard - Not available O At no extra cost Where additional equipment is required by chosen options, additional equipment will be charged at the prices shown.

Working	Design	Interior	Assistance	4MOTION	Rear door &	Choose	Transporter	Business	Transporter	Startline	Trendline	Highline	Edition	Sportline	Chassis	Paint,	Wheels	Audio &	Technical	Price list	Offers &	Service &
with you			systems		load space	your van	panel van	Pack	kombi						cabs	trim &		comms	information		finance	warranties
					solutions											upholstery						





















Options - Chassis cab (continued).

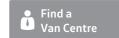
Wheel accessories.	Basio exc. VAT	
Steel spare wheel with original equipment tyre.	•	•
Tool kit.	0	0
Tool kit and pantograph jack.	•	•
Wheel centre trim. For 16" steel wheels.	£115.00	£138.00
Audio and communications.		
App-Connect. Only in combination with Composition Media DAB+ radio system or Discover Media navigation system at an additional cost.	£140.00	£168.00
Bluetooth® hands-free set.	•	•
Composition Colour DAB+ radio with 5" touch-screen.	•	•
Composition Media DAB+ radio with 6.33" touch-screen.	£370.00	£444.00
Discover Media navigation system.	£945.00	£1,134.00
USB interface.	•	•
USB interface (for iPod/iPhone) and AUX-IN jack. Only in combination with Composition Media DAB+ radio system or Discover Media navigation system at an additional cost.	£60.00	£72.00
Volkswagen Media Control and App-Connect. Only in combination with Discover Media Navigation system at an additional cost.	£185.00	£222.00
Comfort and convenience.		
Dashboard console with 1-DIN slot and positions for additional switches. Replaces standard tray.	£55.00	£66.00
Headlight washer system and heated washer nozzles (windscreen) with washer fluid level indicator.	£220.00	£264.00

PV Panel van K Kombi

Working	Design	Interior	Assistance	4MOTION	Rear door &	Choose	Transporter	Business	Transporter	Startline	Trendline	Highline	Edition	Sportline	Chassis	Paint,	Wheels	Audio &	Technical	Price list	Offers &	Service &
with you			systems		load space	your van	panel van	Pack	kombi						cabs	trim &		comms	information		finance	warranties
					solutions											upholstery						

• Standard - Not available O At no extra cost Where additional equipment is required by chosen options, additional equipment will be charged at the prices shown.





















Options - Chassis cab (continued).

Driver assistance.	Basic exc. VAT	Total RRP inc. VAT
Cruise control.	£195.00	£234.00
Adaptive Cruise Control (ACC) including Front Assist with City Emergency Braking System (Max speed 99mph where law permits). Only in combination with leather multi-function steering wheel.	£465.00	£558.00
Leather multi-function steering wheel and gearshift knob with radio and telephone controls.	£315.00	£378.00
Servotronic speed-sensitive power steering (steering column adjustable in height and reach).	£385.00	£462.00
Packages.		
Comfort pack. Includes additional 12V socket, additional anti-drum measures in cab, dimmable dashboard illumination, folding grab handles, grab handle as entry aid on A-pillar on driver and front passenger side, special interior noise suppression, sun visors with mirror (airbag label on front passenger sun visor) and a two-tone horn.	£220.00	£264.00
Exterior pack.	£555.00	£666.00
Front fog lights with cornering function.	£320.00	£384.00
Lights & Vision pack. Includes auto headlight activation with separate daytime running lights, Leaving Home and Coming Home function and auto-dimming rear-view mirror.	£225.00	£270.00
Non-smoker's pack. 12V socket and cup holder in dashboard.	•	•
Smoker's pack. 12V socket with cigarette lighter, ashtray and two cup holders in dashboard.	£45.00	£54.00
Wing mirrors, body-coloured and folding. Heated, electrically adjustable and folding wing mirrors.	£490.00	£588.00

• Standard - Not available O At no extra cost Where additional equipment is required by chosen options, additional equipment will be charged at the prices shown.

Working	Design	Interior	Assistance	4MOTION	Rear door &	Choose	Transporter	Business	Transporter	Startline	Trendline	Highline	Edition	Sportline	Chassis	Paint,	Wheels	Audio &	Technical	Price list	Offers &	Service &
with you			systems		load space	your van	panel van	Pack	kombi						cabs	trim &		comms	information		finance	warranties
					solutions											upholstery				• • • • • •		





















Options - Chassis cab (continued).

Body and chassis.	Basic exc. VAT	Total RRP inc. VAT
80 litre fuel tank.	£65.00	£78.00
Body-coloured bumpers with unpainted radiator grille.	£320.00	£384.00
Heavy-duty shock absorbers and anti-roll bars (front and rear). Vehicle height increases 20mm. T30 only.	£305.00	£366.00
Heavy duty shock absorption. T30 only.	£50.00	£60.00
Mudflaps front.	£65.00	£78.00
Mudflaps front and rear.	£125.00	£150.00
Rough road suspension and shock absorbers. Vehicle height increases 20mm for T30 only.	£325.00	£390.00
Towbar, fixed. Includes trailer stabilisation.	£440.00	£528.00
Towbar preparation. Includes trailer stabilisation.	£200.00	£240.00
Cargo area.		
Rubber floor covering in cab.	•	•
Two additional lashing rings for load restraint system.	0	0
Electrical.		
Additional 12V socket.	£50.00	£60.00
Alternator - uprated 180A.	£75.00	£90.00
Digital tachograph.	£520.00	£624.00
Electrical interface and multi-function control module for external use.	£320.00	£384.00
Electrical interface for external use (terminal block in driver seat).	£55.00	£66.00
Second maintenance-free battery with cut-off relay.	£220.00	£264.00

• Standard - Not available O At no extra cost Where additional equipment is required by chosen options, additional equipment will be charged at the prices shown.

Working	Design	Interior	Assistance	4MOTION	Rear door &	Choose	Transporter	Business	Transporter	Startline	Trendline	Highline	Edition	Sportline	Chassis	Paint,	Wheels	Audio &	Technical	Price list	Offers &	Service &
with you			systems		load space	your van	panel van	Pack	kombi						cabs	trim &		comms	information		finance	warranties
					solutions											upholstery						



















0



Options - Chassis cab (continued).

Dust and pollen filter. Fresh air intake system with activated charcoal canister. Manually controlled cab heating system.		£126.00
Dust and pollen filter. Fresh air intake system with activated charcoal canister. Manually controlled cab heating system.		2120.00
Fresh air intake system with activated charcoal canister. Manually controlled cab heating system.	U i	£1,080.00
Manually controlled cab heating system.	•	•
	0	£30.00
	•	•
Programmable parking heater (air) with radio remote control, auxiliary heater (coolant-based) and second battery. Provides an auxiliary heater combined with a supplementary air heater. The two heaters heat the vehicle when parked and support the engine to heat the vehicle when cold. The supplementary heater is controlled via the remote control or the operating unit in the roof which has settings for the switch-on time, day and temperature – includes second battery. £2,260	00 :	£2,712.00

Airbags, front passenger, deleted.

Airbags, side and curtain, for driver and front passenger.

Anti-theft alarm system with interior monitoring in cab, back-up horn and tow-away protection.

£190.00
£228.00

First aid kit with warning triangle and safety vest. £45.00

Two remote control folding keys.

• Standard - Not available O At no extra cost Where additional equipment is required by chosen options, additional equipment will be charged at the prices shown.

Working	Design	Interior	Assistance	4MOTION	Rear door &	Choose	Transporter	Business	Transporter	Startline	Trendline	Highline	Edition	Sportline	Chassis	Paint,	Wheels	Audio &	Technical	Price list	Offers &	Service &
with you			systems		load space	your van	panel van	Pack	kombi						cabs	trim &		comms	information		finance	warranties
					solutions											upholstery				• • • • • •		





















Options - Chassis cab (continued).

Windows.	Basio exc. VA	
Heat-insulating glass (Green) in cab and load/passenger compartment.	•	•
Heated front windscreen.	£365.00	£438.00
Heated rear window.	£25.00	£30.00
Rear window.	•	•
Drive-under protection.		
Side drive-under protection.	£115.00	£138.00
Exterior mirrors.		
Convex exterior mirrors with large brace, left and right. For maximum bodywork width of 2,200mm.	£35.00	£42.00
Pickup bodywork/cargo area.		
Dropside body. T30 only.	£850.00	£1,020.00
Low loader dropside body. T30 single cab only.	£970.00	£1,164.00
Retaining cables for tail and side gates.		
Retaining cables for tailgate.	£50.00	£60.00
Sound combination for rotating emergency light.		
Preparation for rotating emergency light.	£90.00	£108.00
Yellow rotating beacon.	£490.00	£588.00

• Standard - Not available O At no extra cost Where additional equipment is required by chosen options, additional equipment will be charged at the prices shown.

Working	Design	Interior	Assistance	4MOTION	Rear door &	Choose	Transporter	Business	Transporter	Startline	Trendline	Highline	Edition	Sportline	Chassis	Paint,	Wheels	Audio &	Technical	Price list	Offers &	Service &
with you			systems		load space	your van	panel van	Pack	kombi						cabs	trim &		comms	information		finance	warranties
					solutions											upholstery				• • • • • •		





















Finance made simple.

As dedicated to finance as we are to your new Transporter.

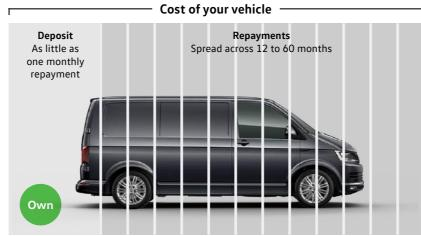
Learn more about our range of finance products to find a finance package that suits your budget.

Alternatively, 'Click on' the Offers & Finance button above to find out more about our latest offers to help your business thrive.



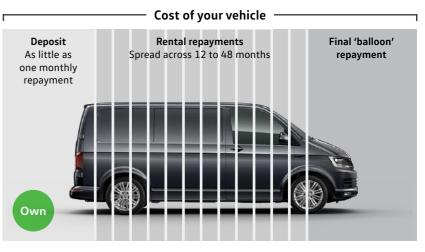
Solutions Personal Contract Plan

Not sure if you want to own or hire? Make the decision later. Pay monthly payments for the length of your agreement. At the end you can decide to keep (once all payments have been made), upgrade or return the vehicle.



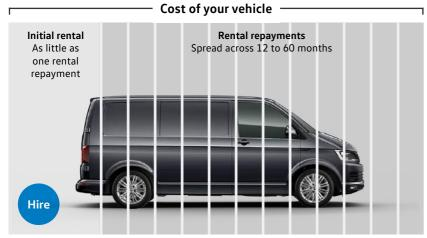
Hire Purchase

Make all the regular monthly payments. At the end the vehicles is yours.



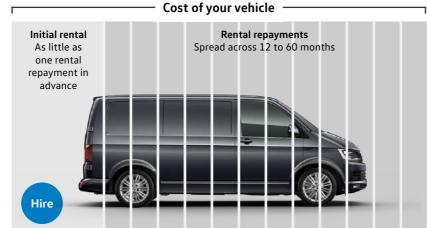
Lease Purchase

Make lower monthly payments by deferring an amount until the end. Once paid the vehicle is yours.



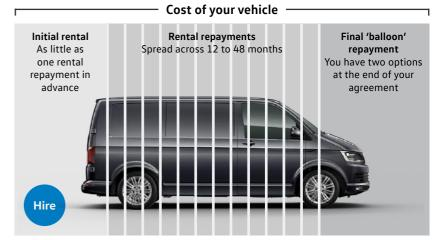
Contract Hire

Pay fixed monthly rentals to hire the vehicle. Look after it so at the end you can return it hassle free.



Finance Lease (full pay out)

Pay monthly rentals to hire the vehicle. At the end you have two options. Sell the vehicle and receive a percentage of the sale proceeds. Or retain the use of your vehicle by paying a reduced annual rental.



Finance Lease (balloon repayment)

Pay monthly rentals to hire the vehicle. At the end you have two options. Sell the vehicle to settle the outstanding amount and receive any excess sale proceeds. Or pay the 'balloon' payment and retain the use of your vehicle by paying a reduced annual rental.

Finance subject to status. Available to 18s and over in the UK only. Terms and Conditions apply. Volkswagen Commercial Vehicle Financial Services.

 ъ.	1	 (14071011	D 1 0	C.I.	 ъ.	Tuesday	C	- 111

Working	
with you	

Paint

trim &





















Service & warranties.

Finance and insurance.1

When it comes to paying for your van, we've got options including Contract Hire and Finance Lease, or Hire Purchase. We can also offer you competitive insurance.

A choice of packages.2

Whether you prefer to lease your vehicles, with none of the concerns of ownership and the freedom to change models easily, or purchase outright to own the vehicle that's perfect for your business, we're here to help you consider your options.

You can go flexible, by choosing a payment plan that suits your finances, with options to reduce your monthly costs and your repayment period. Or choose a fixed monthly price that allows you to budget confidently for the longer term.

You can even include your road tax and servicing costs to arrive at one simple, all-inclusive payment. For more information, pick up a finance brochure, or ask at your Van Centre.

Volkswagen insurance.

Volkswagen Commercial Vehicles Insurance¹ provides cost-effective and comprehensive motor insurance³, as well as gap insurance⁴, which helps replace your vehicle and protect you from any financial shortfall if it's written off.

Insurance benefits include:

- Complimentary 5-day drive away insurance cover.
- All repairs performed by approved repairers.
- Volkswagen Genuine Parts® used on all repairs.
- Courtesy vehicle provided during repair following an accident (subject to availability).
- Cover for breakage and damage to glass.
- In-vehicle personal belongings cover (up to £250).
- Vehicle recovery.
- 90-day European Union cover.

For more information about our motor insurance call: 0345 877 6355 (lines open 9am-6pm Monday-Friday) or visit: insurewithvwcv.co.uk

Servicing and support.

We're here to keep your business moving, with our range of three award-winning⁵ servicing and maintenance options, as well as free Roadside Assistance. Some exclusions apply. For more detail, please visit www.volkswagen-vans.co.uk/aftersales.

Pay monthly.

This option is available for vehicles that are less than 12 months old and have covered less than 10,000 miles. It makes budgeting easier by splitting the cost of servicing into fixed monthly payments - whether you want Service only; Service and Maintenance; or Service, Maintenance and Tyres.

Pay upfront.6

If you can pay for more than one service upfront, we'll help by reducing your costs. Buy two upfront and you'll receive one interim and one full service at a discounted rate. Buy four and you'll receive two interim and two full services, with your next MOT also included.

Pay on demand.

If you're looking for freedom and flexibility with your servicing, it's good to know we're ready when you are. So with our third option, you can choose to pay for your services as and when you need them, with our National Service Pricing. Ask your Van Centre for an up-to-date pricing guide.

Roadside Assistance.

We understand the need to keep you mobile. That's why all new vans come with three-year, unlimited mileage roadside cover. Should the unexpected happen, one call gets you straight through to a team trained to help you through any breakdown or accident. Supporting you every day will be a team of vehicle technicians, fully-trained by Volkswagen and carrying the latest diagnostic equipment, specialist tools and parts.

Assistance benefits include:

- Assistance at home, by the roadside or place of work.
- Recovery to your preferred location.
- Onward travel, for you and your cargo.
- Cover 24 hours a day, 365 days a year.
- Free cover for three years (on new vehicles).
- Unlimited mileage.
- European cover.
- Option to extend cover beyond three years.



Working







4MOTION Assistance

Rear door & load space solutions

Choose

Transporter panel van

Rusiness

Pack

Transporter kombi

Startline

Trendline

Highline

Edition

Sportline

Chassis cabs

Paint. trim & upholstery Wheels

Audio &

Technical information

Price list

Offers & finance





















Warranties.

You can count on us long after you purchase your Transporter, thanks to its comprehensive three-year, 100,000 mile warranty. You choose Volkswagen because your business depends on it, year in, year out. While your Transporter is under warranty, we'll fix any defect in manufacture or workmanship free of charge, even if you purchase and service the vehicle at different Van Centres. Some exclusions apply and the vehicle must be cared for using the guidance in your owner's manual. For more detail, please visit www.volkswagen-vans.co.uk/aftersales.

Extended warranty.

You can also extend your warranty beyond the three-year, 100,000 mile period, choosing either Comprehensive or Major Component cover, as a one-off or monthly payment. For more detail of cover levels, along with terms and conditions, please visit volkswagencvwarranty.co.uk where you'll also be able to obtain a quote and purchase an extended warranty.

Paint and body warranty.

Your Transporter's exterior paintwork is covered against manufacturing defects for a period of three years, while its body sections and panels are covered against rusting through from the inside for 12 years. Some exclusions apply and the vehicle must be cared for using the guidance in your owner's manual.



Add extra style, protection and practicality to your van, while still keeping it 100% Volkswagen.

Add more with Add Ons...

Accessories allow you to go beyond options and truly customise your van. You might want extra capacity with roof attachments or a tow bar, add cab technology or even convert a work van into a weekend leisure vehicle.

Keep it 100% Volkswagen.

There are big advantages to purchasing approved accessories from us. Add Ons have all been designed with your Volkswagen in mind, so they're a perfect match for fit and style. They're built to be rugged, reliable and long-lasting.

Keep your Add Ons covered.

Most Add Ons include a two-year warranty, but the great news is that if you order and fit them when you purchase a new van, we may be able to extend that to three years to match your vehicle's warranty. Ask your Van Centre for more detail.

- 1 Volkswagen Commercial Vehicles Insurance and Volkswagen Commercial Vehicle Financial Services are trading names of Volkswagen Financial Services (UK) Limited, Brunswick Court, Yeomans Drive, Blakelands, Milton Keynes MK14 5LR, which is authorised and regulated by the Financial Conduct Authority (FCA). Registered in England and Wales No. 2835230. Volkswagen Financial Services (UK) Limited financial services register number is 311988
- 2 An offer of finance depends on certain conditions. Finance subject to status. Available to 18s and over. Terms and conditions apply. Volkswagen Commercial Vehicle Financial Services.
- 3 Volkswagen Commercial Vehicle Insurance is arranged by U K Insurance Business Solutions Limited and is underwritten by U K Insurance Limited. U K Insurance Business Solutions Limited is authorised and regulated by the Financial Conduct Authority and U K Insurance Limited is authorised by the Prudential Regulation Authority and regulated by the Financial Conduct Authority and the Prudential Regulation Authority. U K Insurance Business Solutions Limited. Registered office: Churchill Court, Westmoreland Road, Bromley, Kent BR1 1DP. Registered in England and Wales No. 05196274. Calls may be recorded.
- 4 Volkswagen Commercial Vehicle Insurance gap insurance is underwritten by MAPFRE Asistencia Compañia Internacional de Seguros y Reaseguros Sociedad Anonima authorised by Dirección General de Seguros y Fondos de Pensiones and subject to limited regulation by the Financial Conduct Authority and Prudential Regulation Authority, number 203041. Details about the extent of their regulation by the Financial Conduct Authority and Prudential Regulation Authority are available on request. MAPFRE Asistencia Compañia Internacional de Seguros y Reaseguros Sociedad Anonima is incorporated and registered in the Kingdom of Spain and registered as a foreign company in the United Kingdom with company number FC021974, acting through its UK branch with branch number BR008042 and whose principal office is at Alpha House, 5th Floor, 24A Lime Street, London EC3M 7HS. Volkswagen Commercial Vehicle Insurance gap insurance is administered by Abraxas Insurance Administration Services Limited, who is authorised and regulated by the Financial Conduct Authority with FCA number 308702 and who acts on behalf of the Insurer. Abraxas Insurance Administration Services Limited is registered in England and Wales with company number: 02928787 and whose registered office is at One Glass Wharf, Bristol BS2 OSX. Volkswagen Financial Services (UK) Limited is authorised and regulated by the Financial Conduct Authority (FCA). Authorisation details can be checked on the Financial Services register at www.fca.org.uk/firms/systems-reporting/register or call 0800 111 6768. Volkswagen Financial Services (UK) Limited is not part of the same corporate group as MAPFRE Asistencia Compañia International de Seguros y Reaseguros Sociedad Anonima and Abraxas Insurance Administration Service Limited.
- 5 Business Vans Awards 2014 and 2015: Best Service Package for Van Owners.
- 6 Class 4 MOT only. This option is available to all new and used vehicles up to four years old or with less than 80,000 miles on the clock. Services must be used consecutively prior to vehicle reaching eight years old.

vvorking	De
with you	





















& oibuA

Price list Technical information

Offers & finance























The Transporter

VWMY18TRANS

This brochure supersedes all previous publications. Issue: 1 November 2018 www.volkswagen-vans.co.uk

Please note: Screen technology does not allow exact reproduction of the paint and upholstery colours. Some of the vehicles shown are European specification and may be fitted with optional equipment or accessories that are available at extra cost, or do not reflect current specification. All data and specifications are in accordance with information available at the time of publication and are subject to change without notice. Vehicles not currently in UK stock and customer order vehicles may take a number of weeks for delivery. Certain combinations of vehicle specifications and factory-fitted options are not compatible and therefore all orders received are subject to confirmation. Models, factory fitted-options and paint and upholstery options are subject to availability. Please check details and availability with an authorised Volkswagen Van Centre at the time of ordering.