

INTELLIGENT MOTION

# L200 THE PRINCE OF PICK-UPS

G

L200



# **THE INTELLIGENT MOTION GENE**

Mitsubishi has long been known as the clever car company: a pioneer who is quietly responsible for numerous important automotive innovations, ranging from the fourwheel drive technology which effectively sired the SUV, now one of the world's favourite classes, to the world's first, and best selling, SUV plug-in hybrid electric vehicle.

With the L200, Mitsubishi is almost single-handedly responsible for the growth of the pick-up market in Europe, collecting every major accolade over the years, many of them multiple times. And now, from the genes of generations of leaders, emerges one which may well be the greatest of them all.

"A dynasty of go-anywhere, utterly versatile pickups has developed into a fifth generation that has the opposition reeling." Daily Record



# 1982-1986

1986-1996

L200 SE





1996-2006

2006-2015

"The well thought out, classy L200 has once more raised the bar in the pick-up sector and is a worthy winner of our LCV of the year for 2016." What Van?

"The L200 is a jack of all trades, but it's mastered one: being a brilliant pick-up." Auto Express

'93 UC



# WHO NEEDS A PICK UP?

Eleven years ago the Mitsubishi L200 launched a bloodless revolution in European motoring.

Higher specification models of its predecessor had introduced a rather American concept, that of combining work and play in what had traditionally been a pure work vehicle, but the 2006 L200 brought to market a true, crossover breed, sport utility truck. A truck which really did combine performance, manoeuvrability, safety, off-

road performance and cabin space with genuine packhorse load-lugging capacity. And it opened up a whole new world of possibilities.

Now, you can run your pick-up to the building site, the beach, or the bar. And the pick-up most at home wherever you go is the Mitsubishi L200.

"Now with tough looks to match its admirable on and off-road performance, the L200 looks set to maintain its place at the head of the 4x4 truck table for a good many years yet." Commercial Fleet

793 UCM



# **EVOLUTION, NOT REVOLUTION**

At first glance, this fifth generation L200 appears more evolution than revolution but, whilst its DNA is undeniable, in reality it is all new.

It's sleek and muscular enough to reap plenty of street cred, yet it is smoother, quieter, roomier, more sophisticated, more comfortable and even more aerodynamic than its predecessors. It has a new engine, new suspension, new steering and new transmission, both manual and automatic, and that's just the start.

Of course, the sleek shape of the new L200 isn't designed simply to be easy on the eye, it's actually designed to make it one of the most aerodynamically efficient pick-ups you can buy. Some day all trucks will be built like this.

# **330 CHANGES** SERIES 4 TO SERIES 5 L200

"The ride is noticeably more composed than we've been used to in UK market pick-ups. There's still a loud growl under throttle but it suits the L200's character, you wouldn't really want your pick-up truck whispering away like a luxury saloon." Auto Express

120

793 UC

"That's the mythical official test figure, but we got close to that on our test." Daily Mirror.



# A TRUCK TO TAME TARMAC

In the latest L200 aerodynamic excellence combines with a new, all-aluminium 2.4 litre diesel MIVEC\* engine to return both exceptional performance and outstanding fuel economy. On 4Life models, Auto Stop & Go further aids both fuel consumption and emissions, whilst the highly responsive compact turbocharger endows Titan, Warrior and Barbarian models with an impressive 181 PS output. This enables you to power up to 62mph in just 10.4 seconds, maintain that speed at barely 2000rpm, and still have plenty of torque to call on when you need it.

Quiet, smooth, refined and incredibly responsive, the engine's exceptional torque characteristics are matched by a new six-speed

manual transmission with a light and fluid shift action. Warrior and Barbarian derivatives offer the option of a five-speed automatic with Sports Mode manual facility and paddle shift.

Add to the mix a revised suspension set up which ensures that the L200 rides more like an SUV than an LCV, feeling composed and settled around bends and over potholes. This is a highlight which is matched by the steering: light at low speeds, and with considerably reduced lock-to-lock revolutions, it emphasises the L200's extreme manoeuvrability, and with a turning circle of just 11.8m no pick-up can beat it; indeed, it's better even than some small cars.

\*Variable valve timing (not 4Life)

# A MASTERCLASS IN OFF-ROAD EFFECTIVENESS

Off-road, it's simply no contest. With its smooth torque delivery (an impressive 317 lb.ft. at just 2500rpm\*) that quiet, economical engine, notable on-road, is equally suited to tougher work. It powers through mud, slush, snow and sand as effectively as it attacks the asphalt, whilst the new suspension set up skilfully irons out deeper bumps.

Traction is never in question. The Easy Select system in operation on 4Life models features a heavy duty rear differential lock to provide extra traction for when the going goes beyond tough, whilst, even after all these years, the L200 Titan, Warrior and Barbarian models remain unusual in enabling on-road driving in the dry with either two- or four-wheels engaged. This renowned Super Select system, borrowed from the iconic Shogun, provides the option of extra grip whenever you need it: when towing, for example. In fact, the L200 is something of a towing supremo. With a braked capacity of 3100kg and a total load capacity (the maximum total weight which can be carried in the load bed whilst towing) of 4090kg\*\*, the Double Cab model is the brawniest packhorse in the bunch.

\*280 lb.ft at 1500-2500rpm on 4Life.

\*\*For all pick-up vehicles the total load capacity will be reduced when taking into account a tow bar and additional equipment



The L200 is spider-like over the steepest terrain, climbing seemingly impossible angles with ease. Despite boasting one of the best approach angles in its class, the pick-up has an extended front overhang which prevents water from splashing up and impairing visibility, even when traversing water at relatively high speeds..

"Last, but not least, the L200 is also extremely capable off-road, with four-wheel drive engaged simply by turning a rotary control between the front seats." Auto Trader



"More than plush enough for a vehicle that is likely to lead a hard life." Daily Mirror

# **PICK OF THE PICK-UPS INSIDE**

You might choose this pick-up for its ride alone; but then again, you might pick it for its class.

A perfect balance between practical, durable materials and 'car-like' refinement, its list of standard kit reads more like that of a top-end saloon: central locking with keyless entry, tactile leather on the height and reach adjustable steering wheel and gearshift knob which complements the leather seats in Warrior and Barbarian models, electric windows to both front and rear, electric heated door mirrors for optimum vision under all conditions, and air conditioning of course – climate control with dual zone facilities providing separate settings for driver and front passenger. It even includes privacy glass, cruise control, luxury details like rain and dusk sensors, a Bluetooth® hands free 'phone connection, and good sound systems with steering wheel remote control as standard, as well as a touch screen satellite navigation system on the Warrior and Barbarian\*.



"The cabin offers plenty of head and shoulder room and is tastefully finished with the Warrior and Barbarian versions getting leather trimmings and seats." What Van?

# **NOW YOU'RE SITTING COMFORTABLY**

Maximising space has always been a Mitsubishi strong point and, despite its relatively compact size, the last L200's cabin provided better legroom than any other cab in the class; well, this one is even bigger.

The seats are even better too; much, much better. Drivers will find their position very car-like, sitting down snuggly in the seats instead of the traditional pick-up perch. Double Cab rear seat passengers are cosseted with a 25° reclined seat-back and good headroom, making this their pick of the pick-ups too, and everyone benefits from the excellent sound insulation: combined with the naturally quiet engine, this latest L200 cruises more than 2dB more quietly than its peers.



"If you're looking for a pick-up to use as a working vehicle then the L200 is a great candidate. It's good value, practical, easy to drive, comparatively comfortable and better than its rivals in many areas. It's also a considerable improvement over its predecessor." Autocar




# **A WINNING FORMULA**

The L200 is a winner all round, and it will keep you safe at all times too.

The very first pick-up to feature a traction control system, this active safety feature works alongside technical innovations like ABS with EBD (which adjusts the level of braking power applied between the front and rear wheels, depending upon the load), Brake Assist (power assistance for the pedal under emergency braking), an Emergency Stop signal System which automatically alerts other drivers to a hazardous situation, and Trailer Stability Assist for safer towing.

Features like the Lane Departure Warning system, Hill Start Assist and the Bi-Xenon headlamps which turn night into day, also make the L200 both safer and easier to drive. But, should the worst happen and you come closer than is desirable to another solid object, you'll find the L200's ultra-tough body and multiple airbags a safe place to be\*.

\*Specifications vary by model – please refer to pages 28-30 for full details



"With all the on-paper advantages, such as the excellent economy and emissions, and great-value package of equipment, any current pick-up owner will find it a nobrainer to pick this as their next vehicle." Auto Trader



# **me му** міт я и ві я ні

When you buy a new Mitsubishi, you not only get a safe and reliable vehicle that is a real pleasure to drive, you also become part of the Mitsubishi family. And as our nearest and dearest, we want you to feel protected should you ever encounter a problem – that's why we have **me&my**.

All new L200s are provided with a comprehensive **five-year**, **62,500-mile warranty** and **12-year anti-corrosion**, **perforation warranty**. Please ask your Authorised Mitsubishi Dealer for full details.

With the **Mitsubishi Assistance Package (MAP)** we go the extra mile. For the first three years following registration our assistance programme is there to help should you breakdown at the roadside or at home. It provides vehicle recovery following a breakdown or accident and help if your vehicle is stolen or vandalised and, if you should accidentally fill up with the wrong fuel, don't worry – we'll be there for you then too. What's more, you're covered 24/7 in over 30 countries throughout Europe. So whether you're on the daily school run or cruising through the Alps on your holidays, it's comforting to know that if the unexpected does happen, help is always at hand.


And should you be unlucky enough to have an accident we have **Mitsubishi First** – our customer support service for all Mitsubishi drivers following an accident. No matter which insurer you use, Mitsubishi First smooths your progress through an insurance claim, handling everything on your behalf – no hassle, no claim forms, no running about, and absolutely no cost to you.

#### And once you're part of the family... it's service with a smile.

A **Mitsubishi Service Plan**, purchased at the same time as your L200, covers the first three scheduled services for a modest sum. It can be included in your vehicle's finance and transferred to a new owner if you sell.

Mitsubishi Motors also offer superior **insurance cover** at a competitive price which is specifically designed for Mitsubishi vehicles and uses only genuine parts and approved repair centres.





"The tools of my trade are a laptop, pen and a notebook. And a brain jammed full of statistics, like the time the last Triumph Spitfire rolled off the line (August 1980) and whether a limited-slip differential is an option on a Porsche Cayman or not (it is).

A roofing contractor, on the other hand, has all sorts of gear including a great big pot to melt tar in. He needs a pick-up truck. I don't.

But last week I had one – a new Mitsubishi L200 Barbarian. And now it's gone, I miss it badly." Colin Goodwin, Daily Mirror

# ACCESSORIES

A wide range of accessories is available to help fine-tune the L200 into the exact load-lugger you need, all of which enjoy a 3-year 62,500-mile warranty if fitted at the time of purchase. A small selection is illustrated here, for details of the complete range and availability by model visit **www.mitsubishi-cars.co.uk/L200** or ask your dealer for the L200 accessories brochure.



- 1. Bonnet guard
- 2. Side window deflectors (set of 4)
- 3. 17" alloy wheel (for Titan, Warrior and Barbarian)
- 4. Door entry guards, front and rear

The vehicle exterior colour shown for items 4 and 7 is not available in the UK.

- 5. Textile mats (set of 4, choice of 2 grades)
- 6. Rubber mats (set of 4)
- 7. Tonneau cover, hard type







- 8. Parking sensors, front
  9. Parking sensors, rear
  10. Fullbox

12

ľ

- Front styling element
  Roof carrier
  Load Liner, under-rail
  Load Liner, over-rail

The vehicle exterior colour shown for items 10 and 12-14 is not available in the UK.













15. GST Plus Hard Top (shown with optional roof rails) 16. Adventurer III Hard Top 17. Sports styling bar

### L200 SINGLE CAB 4LIFE



#### **KEY FEATURES:**

- Easy Select 4WD system with rear differential lock
- Mitsubishi Active Stability and Traction Control
- Manual transmission
- ABS with EBD
- Hill Start Assist
- Trailer Stability Assist
- Auto Stop & Go
- Heavy duty rear suspension
- Daytime running lights

- Dual SRS airbags
- Central door locking with remote keyless entry
- Electric windows
- Air conditioning
- Bluetooth<sup>®</sup> hands-free telephone connection with music streaming
- Stereo radio/CD/MP3 player
- Steering wheel remote audio control
- USB connection
- Ladder rack and outer lashing hooks







## L200 CLUB CAB 4LIFE



#### **KEY FEATURES:**

- Easy Select 4WD system with rear differential lock
- Mitsubishi Active Stability and Traction Control
- Manual transmission
- Rear hinged rear doors
- ABS with EBD
- Hill Start Assist
- Trailer Stability Assist
- Auto Stop & Go
- Heavy duty rear suspension
- Daytime running lights

- 16" alloy wheels
- Dual SRS airbags
- Central door locking with remote keyless entry
- Leather steering wheel and gearshift knob
- Electric front windows
- Air conditioning
- Side steps
- Bluetooth<sup>®</sup> hands-free telephone connection with music streaming
- Steering wheel remote audio control
- Stereo radio/CD/MP3 player
- USB connection







## L200 DOUBLE CAB 4LIFE



#### **KEY FEATURES**

- Easy Select 4WD system with rear differential lock
- 6-speed manual transmission
- Front, side, curtain and driver's knee SRS airbags
- Mitsubishi Active Stability and Traction Control
- ABS with EBD
- Hill Start Assist
- Trailer Stability Assist
- Auto Stop & Go
- Heavy duty rear suspension
- Daytime running lights
- 16" alloy wheels
- Side steps
- Central door locking with remote keyless entry

- Black front grille, door mirrors and handles
- Leather steering wheel and gearshift knob
- Electric door mirrors
- Electric windows
- Air conditioning
- Cruise control with adjustable speed limiter
- Exterior temperature display
- Stereo radio/CD player with 4 speakers
- Steering wheel remote audio control
- Bluetooth<sup>®</sup> hands-free telephone connection with music streaming
- USB connection

# **L200 DOUBLE CAB TITAN**



#### **KEY FEATURES**

#### SPECIFICATION AS 4LIFE PLUS:

- Super Select 4WD system
- Lane Departure Warning
- 17" alloy wheels
- Colour-keyed wheelarch extensions
- Chrome front grille, door mirrors and handles
- Privacy glass
- Front fog lamps
- Electric folding heated door mirrors

- Rain and dusk sensors
- Keyless operation system with engine start/stop button
- Telescopic steering wheel adjustment
- Dual zone climate control air conditioning
- Display audio DAB radio/CD player with 6 speakers

#### LESS:

- Auto Stop & Go
- Heavy duty rear suspension













### **L200 DOUBLE CAB WARRIOR**



#### **KEY FEATURES**

#### SPECIFICATION AS TITAN PLUS:

- Reversing camera
- LED daytime running lights
- Rear bumper step
- HID Bi-Xenon headlamps with washers
- Auto-dimming rear view mirror
- Leather seat trim with heated front seats and power driver's seat
- Electric folding heated door mirrors with side indicators
- Satellite navigation/DAB radio with HD 7" touch-screen
- **OPTION:** 5-speed automatic transmission with paddle shift

### **L200 DOUBLE CAB BARBARIAN**



#### **KEY FEATURES**

#### SPECIFICATION AS WARRIOR PLUS:

- Soft opening tailgate
- Exterior enhancement pack (mesh front grille, door handle recesses/fuel filler/tail lamp/tailgate handle bright trim)
- Premium leather seat trim with heated front seats and power driver's seat
- Illuminated door entry guards
- Blue LED footwell lighting and puddle lamps

#### OPTION:

5-speed automatic transmission with paddle shift













### **TECHNICAL SPECIFICATIONS**

		Single Cab 4Life Manual	Club Cab 4Life Manual
ENGINE			
Engine type		In-line 4-cylinder 16-valve DOHC diesel engine, turbocharger with intercooler	
Auto Stop & Go (AS&G)		STD STD	
Fuel system      Diesel, electronic common-rail direct injection      Diesel, electronic common-rail direct		Diesel, electronic common-rail direct injection	
Emissions control system		Oxidation catalytic converter with closed flow Diesel Particulate Filter	
Displacement	сс	2442	2442
Bore/stroke	mm	86.0 x 105.1	86.0 x 105.1
Compression ratio		15.5	15.5
Maximum output	kW (PS) at rpm	113 (154) / 3500	113 (154) / 3500
Maximum torque	Nm (lb.ft) at rpm	380 (280) / 1500-2500	380 (280) / 1500-2500

PERFORMANCE/FUEL CONSUMPTION/EMISSIONS				
Maximum speed	mph (kph)	105 (169)	105 (169)	
Acceleration 0-62 mph	secs	12.2	12.2	
Fuel consumption lts/100km (mpg)	Urban mode Extra urban mode Combined	8.2 (34.4) 6.1 (46.3) 6.9 (40.9)	8.2 (34.4) 6.1 (46.3) 6.9 (40.9)	
CO <sub>2</sub> emissions	g/km	180	180	
Emissions compliance		EU-6b	EU-6b	

Front axle  Independent, double wishbone with coil springs  Independent, double wishbone with coil springs    Rear axle  Rigid, elliptic leaf springs - heavy duty  Rigid, elliptic leaf springs - heavy duty    Brakes  Anti-lock Braking System with Electronic Brakefore  Distribution (ABS with EBD)	SUSPENSION/STEERING			
Brakes Anti-lock Braking System with Electronic Brakeforce Distribution (ABS with EBD)	Front axle		Independent, double wishbone with coil springs	Independent, double wishbone with coil springs
	Rear axle		Rigid, elliptic leaf springs - heavy duty	Rigid, elliptic leaf springs - heavy duty
Rear295mm (11.6") drums295mm (11.6") drums	Brakes	Front Rear	294mm (11.6") ventilated discs 294mm (11.6") ventilated discs	
Steering Rack and pinion, power-assisted Rack and pinion, power-assisted	Steering		Rack and pinion, power-assisted	Rack and pinion, power-assisted
Min. turning circle      m (ft)      11.8 (38.7)      11.8 (38.7)	Min. turning circle	m (ft)	11.8 (38.7)	11.8 (38.7)
Tyres      205R16C 8PR 110/108R      205R16C 8PR 110/108R	Tyres		205R16C 8PR 110/108R	205R16C 8PR 110/108R
Wheels  16" X 6JJ Steel  16" x 6JJ Alloy	Wheels		16" X 6JJ Steel	16" x 6JJ Alloy

DRIVELINE/TRANSMISSION			
Туре		Easy Select 4WD with Mitsubishi Active Stability & Traction Control and Brake Assist	Easy Select 4WD with Mitsubishi Active Stability & Traction Control and Brake Assist
Rear differential lock		STD	STD
Clutch	Manual Automatic	Hydraulic -	Hydraulic -
Transmission	Manual Automatic	6-speed -	6-speed -

DIMENSIONS			
Exterior l x w x h	mm	5080 x 1785 x 1780	5195 x 1785 x 1775
Loadbed Length at top (at bottom) x width x height Width between wheelarches Cargo floor height	mm mm	2230 (2265) x 1470 x 475 1085 845	1810 (1850) x 1470 x 475 1085 845
Ground clearance (unladen)	mm	200	200
Track Front / Rear	mm	1520 / 1515	1520 / 1515
Wheelbase	mm	3000	3000
Approach angle	degrees	30	30
Departure angle	degrees	27	25
Ramp breakover	degrees	24	23

WEIGHTS/VOLUMES Seating capacity 2 4 Fuel tank capacity lts (imp.galls) 75 (16.5) 75 (16.5) Gross vehicle weight kg (lbs) 2850 (6283) 2850 (6283) 1790 (3946) Kerb weight \*1 kg (lbs) 1805 (3979) Max payload capacity  $^{\ast_2}$  (for tax purposes) kg (lbs) 1060 (2337) 1045 (2303) kg (lbs) kg (lbs) 3000 (6614) 750 (1653) 3000 (6614) 750 (1653) Towing capacity Braked Unbraked Trailer nose weight kg (lbs) 120 (265) 120 (265)

SERVICING/WARRANTY	
Service intervals	Every 12,500 miles or 12 months, whichever occurs first
Warranty	5 year/62,500 mile warranty (first 24 months unlimited mileage, thereafter 36 months or 62,500 miles from date of registration, whichever occurs first), 12 year anti-corrosion perforation warranty, 3 year pan-European roadside, home and accident assistance

Double Cab 4Life Manual	Double Cab Titan Manual	Double Cab Warrior Manual/Automatic	Double Cab Barbarian Manual/Automatic
In-line 4-cylinder 16-valve DOHC diesel engine, tu	urbocharger with intercooler	In-line 4-cylinder 16-valve DOHC diesel engine, 1	turbocharger with intercooler
STD	-	-	-
Diesel, electronic common-rail direct injection	Diesel, electronic common-rail direct injection	Diesel, electronic common-rail direct injection	Diesel, electronic common-rail direct injection
Oxidation catalytic converter with closed flow Die	esel Particulate Filter	Oxidation catalytic converter with closed flow D	iesel Particulate Filter
2442	2442	2442	2442
86.0 x 105.1	86.0 x 105.1	86.0 x 105.1	86.0 x 105.1
15.5	15.5	15.5	15.5
113 (154) / 3500	133 (181) / 3500	133 (181) / 3500	133 (181) / 3500
380 (280) / 1500-2500	430 (317) / 2500	430 (317) / 2500	430 (317) / 2500

105 (169)	111 (179)	111 (179) [110 (177)]	111 (179) [110 (177)]
12.2	10.4	10.4 [11.8]	10.4 [11.8]
8.2 (34.4) 6.1 (46.3) 6.9 (40.9)	8.8 (32.1) 6.1 (46.3) 7.1 (39.8)	8.8 (32.1) [9.1 (31.0)] 6.1 (46.3) [6.6 (42.8)] 7.1 (39.8) [7.5 (37.7)]	8.8 (32.1) [9.1 (31.0)] 6.1 (46.3) [6.6 (42.8)] 7.1 (39.8) [7.5 (37.7)]
180	186	186 [196]	186 [196]
EU-6b	EU-6b	EU-6b	EU-6b

Independent, double wishbone with coil springs	Independent, double wishbone with coil springs	Independent, double wishbone with coil springs	Independent, double wishbone with coil springs
Rigid, elliptic leaf springs - heavy duty	Rigid, elliptic leaf springs	Rigid, elliptic leaf springs	Rigid, elliptic leaf springs
Anti-lock Braking System with Electronic Brakefor 294mm (11.6") ventilated discs 295mm (11.6") drums	rce Distribution (ABS with EBD) 294mm (11.6") ventilated discs 295mm (11.6") drums	Anti-lock Braking System with Electronic Brakefo 294mm (11.6") ventilated discs 295mm (11.6") drums	rce Distribution (ABS with EBD) 294mm (11.6") ventilated discs 295mm (11.6") drums
Rack and pinion, power-assisted	Rack and pinion, power-assisted	Rack and pinion, power-assisted	Rack and pinion, power-assisted
11.8 (38.7)	11.8 (38.7)	11.8 (38.7)	11.8 (38.7)
205R16C 8PR 110/108R	245/65R17 111S	245/65R17 111S	245/65R17 111S
16" x 6JJ Alloy	17" x 7.5J Alloy	17" x 7.5J Alloy	17" x 7.5J Alloy

Easy Select 4WD with Mitsubishi Active	Super Select 4WD with Mitsubishi Active	Super Select 4WD with Mitsubishi Active	Super Select 4WD with Mitsubishi Active Stability & Traction Control and Brake Assist
Stability & Traction Control and Brake Assist	Stability & Traction Control and Brake Assist	Stability & Traction Control and Brake Assist	
STD	-	-	-
Hydraulic	Hydraulic	Hydraulic	Hydraulic
-	-	Torque converter	Torque converter
6-speed	6-speed	6-speed	6-speed
-	-	5-speed INVECS-II with Sports Mode manual shi	ft facility and paddle shift

5205 x 1785 x 1775	5205 x 1815 x 1780	5285 x 1815 x 1780	5285 x 1815 x 1780
1470 (1520) x 1470 x 475 1085 845	1470 (1520) x 1470 x 475 1085 850	1470 (1520) x 1470 x 475 1085 850	1470 (1520) x 1470 x 475 1085 850
200	205	205	205
1520 / 1515	1520 / 1515	1520 / 1515	1520 / 1515
3000	3000	3000	3000
30.0	30.0	30.0	30.0
25.0	25.0	22.0	22.0
23.0	24.0	24.0	24.0

5      5      5        75 (16.5)      75 (16.5)      75 (16.5)      75 (16.5)      75 (16.5)        2900 (6393)      2905 (6404)      2905 (6404) [2910 (6415)]      2905 (6404) [2910 (6415)]        1855 (4089)      1860 (4100)      1860 (4100)      1860 (4100)        1045 (2303)      1045 (2303) [1050 (2314)]      1045 (2303) [1050 (2314)]      1045 (2303) [1050 (2314)]        3100 (6834)      3100 (6834)      3100 (6834)      3100 (6834)      3100 (6834)				
2900 (6393)      2905 (6404)      2905 (6404) [2910 (6415)]      2905 (6404) [2910 (6415)]        1855 (4089)      1860 (4100)      1860 (4100)      1860 (4100)        1045 (2303)      1045 (2303)      1045 (2303) [1050 (2314)]      1045 (2303) [1050 (2314)]	5	5	5	5
1855 (4089)      1860 (4100)      1860 (4100)      1860 (4100)        1045 (2303)      1045 (2303)      1045 (2303) [1050 (2314)]      1045 (2303) [1050 (2314)]	75 (16.5)	75 (16.5)	75 (16.5)	75 (16.5)
1045 (2303)  1045 (2303)  1045 (2303) [1050 (2314)]  1045 (2303) [1050 (2314)]	2900 (6393)	2905 (6404)	2905 (6404) [2910 (6415)]	2905 (6404) [2910 (6415)]
	1855 (4089)	1860 (4100)	1860 (4100)	1860 (4100)
3100 (6834) 3100 (6834) 3100 (6834) 3100 (6834)	1045 (2303)	1045 (2303)	1045 (2303) [1050 (2314)]	1045 (2303) [1050 (2314)]
750 (1653) 750 (1653) 750 (1653) 750 (1653) 750 (1653)	3100 (6834) 750 (1653)	3100 (6834) 750 (1653)	3100 (6834) 750 (1653)	3100 (6834) 750 (1653)
125 (276)    125 (276)    125 (276)    125 (276)	125 (276)	125 (276)	125 (276)	125 (276)

Every 12,500 miles or 12 months, whichever occurs first

Every 12,500 miles or 12 months, whichever occurs first

5 year/62,500 mile warranty (first 24 months unlimited mileage, thereafter 36 months or 62,500 miles from date of registration, whichever occurs first), 12 year anti-corrosion perforation warranty, 3 year pan-European roadside, home and accident assistance pan-European roadside, home and accident assistance

### STANDARD AND OPTIONAL EQUIPMENT

SECURITY AND SAFETY FEATURES	Single Cab 4Life Manual	Club Cab 4Life Manual	Double Cab 4Life Manual	Double Cab Titan Manual	Double Cab Warrior Man/Auto	Double Cab Barbarian Man/Auto
SECURITY		TEITE THUHUUT	TEITE Flamaat	inter i fandat	Warner Flan, Auto	Barbarlarrian, rate
Immobiliser, engine		•		•		
Keyless entry						
Locking wheel nuts	-					
Rear floor hidden compartment	-		-	-	-	-
Visible VIN		-				•
SAFETY						
ABS with EBD		•		•		
Airbag SRS, driver's and front passenger's						
Airbag SRS, driver's knee protection	-	-		•		
Airbag SRS, front seat side and curtain	-	-				
Airbag, front passenger deactivation switch						
Child proof rear door locks	-	-				
Daytime running lights					-	-
Daytime running lights, LED type	-	-	-	-		
Emergency Stop signal System (ESS)						
High-mount stop lamp on tailgate						
Hill Start Assist (HSA)						
ISO-Fix child seat mountings	-	-				
Lane Departure Warning (LDW)	-	-	-			
Mitsubishi Active Stability & Traction Control (M-ASTC) with Brake Assist						
Rear view mirror, auto-dimming	-	-	-	-		
Reversing camera	-	-	-	-		
Seatbelts, 3-point ELR x 2 with force limiters and pretensioners, front						
Seatbelts, 3-point ELR x 2, rear	-		-	-	-	-
Seatbelts, 3-point ELR x 3, rear (outer with force limiters and pretensioners)	-	-				
Side impact door bars						
Speed-sensitive auto door locks		•				•
Trailer Stability Assist (TSA)						
EXTERIOR FEATURES						
STYLING						
16" steel wheels		-	-	-	-	-
16" alloy wheels	-			-	-	-
17" alloy wheels	-	-	-	•		
Door handle recess covers, stainless steel	-	-	-	-	-	•
Door mirrors and handles, black				-	-	-
Door mirrors and handles, chrome	-	-	-			
Door mirrors with side indicators	-	-	-	-		
Front bumper, colour-keyed						

-	-	-	-	-	
-					
			-	-	-
-	-	-			
-	-	-			
-			-		
	•				
			-	-	-
		-	-	-	-
-	-		-	-	-
-	-	-			
-	-	-	-		
	•	•		-	-
_	_	_	_		
				Image: second	Image: second

-

-

\_

-

-

\_

-

-

-

\_

-

-

-

\_

\_

Front grille, black

Front grille, dark chrome

Fuel filler cap, stainless steel

Mudguards, front and rear

Privacy glass, rear windows

Rear bumper step, silver

Metallic or pearlescent paint finish

Front grille, dark chrome with sports mesh inserts

### STANDARD AND OPTIONAL EQUIPMENT

EXTERIOR FEATURES	Single Cab 4Life Manual	Club Cab 4Life Manual	Double Cab 4Life Manual	Double Cab Titan Manual	Double Cab Warrior Man/Auto	Double Cab Barbarian Man/Auto
FUNCTIONAL CONTINUED						
Headlamps, automatic light sensor	-	-	-			
Load bed and tailgate, double-walled						
Load bed inner hooks x 6						
Load bed outer lashing hooks and ladder rack, colour-keyed		-	-	-	-	-
Rear doors, rear-hinged type	-	•	-	-	-	-
Soft-opening tailgate	-	-	-	-	-	•
Window demister with timer, rear						
Wipers, automatic rain sensor	-	-	-			•
Wipers, variable intermittent with washer, front						

#### INTERIOR FEATURES

INTERIORTERIORES						
AUDIO/NAVIGATION/COMMUNICATIONS						
Aerial, front roof mounted						
Bluetooth hands-free telephone connection with music streaming			•			
DAB digital radio	-	-	-			
Remote audio control, on steering wheel						
Satellite navigation system with HD 7" touch-screen display	-	-	-	-		
Stereo radio/CD/MP3 player and 2 speakers		-	-	-	-	-
Stereo radio/CD/MP3 player and 4 speakers	-			-	-	-
Stereo radio/CD/MP3 player and 6 speakers	-	-	-	-		
Stereo radio/CD/MP3 player with HD 6" touch-screen display and 6 speakers	-	-	-		-	-
USB connection						
STYLING						
Air outlet and transmission panel side trim, silver	-	-	-			
Dashboard centre panel and transmission panel surround, gloss black	-	-	-			
Door entry guards, stainless steel, illuminated Barbarian logo	-	-	-	-	-	
Door handles, inner, chrome	-	-	-		•	
Electric window switch panels, gloss black/silver	-	-	-		•	
Gearshift knob, leather-wrapped, black	-				•	
Seat trim, two-tone grey fabric				•	-	-
Seat trim, black leather	-	-	-	-		-
Seat trim, premium black leather with Barbarian logo	-	-	-	-	-	
Steering wheel, 4-spoke leather-wrapped, black	-			•	-	•
CONVENIENCE						
Access support grips, front						
Accessory socket, front and centre console						
Air conditioning, manual				-	-	-
Air conditioning, dual-zone climate control	-	-	-			
Cup holders, front					•	
Door pockets with bottle holder, front					•	
Door pockets with bottle holder, rear	-					
Floor console box with lid						
Front seat backrest pocket, driver's side	-					
Front seat backrest pocket, passenger's side	-				•	
Glove box, illuminated and lockable						
Illuminated ignition keyhole	-			-	-	-
Passenger's assist grip x 1			-	-	-	-
Passenger's assist grip x 4	-	-				
Sunglasses holder	-	-				
Sunvisors x 2		-	-	-	-	-
Sunvisors x 2 with driver's ticket holder and passenger's vanity mirror	-					
FUNCTIONAL						
4WD mode selector, dial type						
Auto Stop & Go (AS&G)				-	-	-
Cruise control with speed limiter, on steering wheel	-	-			-	-
Electric windows, front, with driver's side one-touch open/close and anti-trapping mechanism						
Electric windows, rear	-	-				
Exterior temperature display						
Gear shift timing indicator					Manual	Manual
Keyless operation system with engine start/stop button	-	-	-			
Multi-info display						
	-	_	_		_	

### STANDARD AND OPTIONAL EQUIPMENT

EXTERIOR FEATURES	Single Cab 4Life Manual	Club Cab 4Life Manual	Double Cab 4Life Manual	Double Cab Titan Manual	Double Cab Warrior Man/Auto	Double Cab Barbarian Man/Auto
FUNCTIONAL CONTINUED						
Shift paddles on steering column	-	-	-	-	Automatic	Automatic
Steering wheel, tilt adjustable				-	-	-
Steering wheel, tilt and telescopic adjustable	-	-	-			
LIGHTING						
Blue LED footwell lighting with puddle lamps	-	-	-	-	-	
Interior lamp	•	•	•	•	•	•
Map reading lamps, front	-	-				
SEATS						
Armrest, front centre						
Armrest, rear centre with cup holders	-	-	•	•	•	•
Head restraints, height adjustable, front x 2						
Head restraints x 2, rear	-	•	-	-	-	-
Head restraints x 3, rear	-	-				
Seats, front - driver's height adjuster	-		•			
Seats, front - driver's powered and 2 x heated seats	-	-	-	-		•
Seats, front - slide and recline adjustments	•		•			
Seats, front - seatbelt height adjustment	-		•			
Seats, rear - fold-up cushions x 2	-		-	-	-	-

### COLOUR OPTIONS AND SEAT TRIMS

EXTERIOR COLOUR	Single Cab 4Life	Club Cab 4Life	Double Cab 4Life	Double Cab Titan	Double Cab Warrior	Double Cab Barbarian		
Electric Blue (M)	-	-	-					
Amazon Green (M)								
Atlantic Grey (M)	-	-	-					
Sterling Silver (M)								
Aztec Red (S)								
Polar White (S)								
White Pearl (P)	-	-	-					
Cosmos Black (P)								
Seats		Fab	Leather (Black)					
Door Trim	R	esin (Black/0	Grey)	Resin (Black/Grey) with Fabric Inserts		ack/Grey) r-look Inserts		
Headlining	Non-woven Fabric (Grey)							
Floor Carpet	Needle Punch (Grey)							

■ : Available - : Not available M: Metallic\* P: Pearlescent\* S: Solid \*Metallic/pearlescent paint finish available at additional cost. Colours and trims reproduced on these pages may vary from the actual colours due to the limitations of the printing process used.



DARK GREY FABRIC (4LIFE)



BLACK LEATHER (WARRIOR)



DARK GREY FABRIC (TITAN)



BLACK LEATHER (BARBARIAN)



ELECTRIC BLUE (M)



AZTEC RED (S)



AMAZON GREEN (M)



POLAR WHITE (S)



ATLANTIC GREY (M)



WHITE PEARL (P)



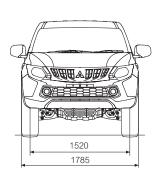
STERLING SILVER (M)

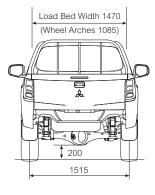


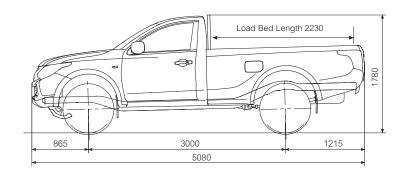
COSMOS BLACK (P)

### **DIMENSIONAL VIEWS**

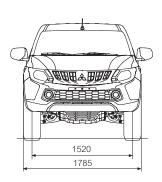
### **L200 SINGLE CAB**

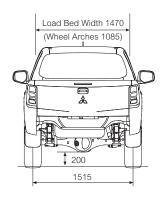


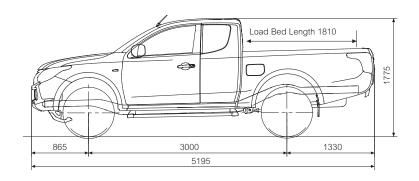




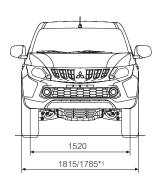
# L200 CLUB CAB

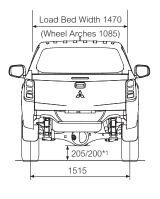




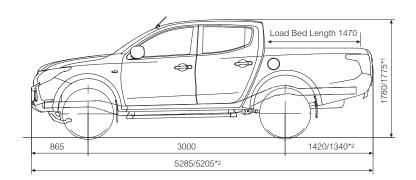


## **L200 DOUBLE CAB**





All measurements in millimetres. \*14Life / \*24Life/Titan



#### MITSUBISHI MOTORS RECYCLING

We all have a duty to protect the environment. After a long working life we will take back any Mitsubishi Motors vehicle originally sold by The Colt Car Company Ltd. and recycle it in an environmentally friendly manner in accordance with the EU Directive on End-of-Life Vehicles and any applicable national statutory provisions.

All Mitsubishi Motors vehicles sold by The Colt Car Company Ltd., irrespective of date of sale, will be taken back free of charge from the last owner, at one of the designated take-back points, provided the vehicle contains all major components and is free of waste.

For further information please visit www.cartakeback.com, email info@cartakeback.com or call the Cartakeback info-line on 0845 257 32 33.

The specification of the vehicles illustrated in this publication may not be applicable to the UK market, furthermore some vehicle illustrations may include accessory items which are not part of UK standard specification. However, every effort has been made to ensure that the written information was accurate, up-to-date and consistent with UK specification at the time of going to press. The right is reserved to change specification, features and prices without prior notice. To avoid any misunderstandings, your Mitsubishi Motors dealer will advise of any alterations made since the date of issue of this brochure. No part of this publication may be reproduced in any form or by any means, without the prior written permission of The Colt Car Company Limited.

Head Office: The Colt Car Company Ltd., Watermoor, Cirencester, Glos. GL7 1LF Website: www.mitsubishi-cars.co.uk







This brochure has been produced by an ISO14001 environmentally accredited printer where all processes are managed and materials recycled. The paper used to produce this brochure is from sustainable forests, chlorine free and from an ISO14001 accredited mill. This brochure is fully recyclable.

L2005117 04/17