# Printed en 100% Reevelable Paner / 10% Post Consumer / Process Chlorine F

63

# 240 Bath Road, Slough, Berkshire, SL1 4DX www.jeep.co.uk

This brochure is a publication of Chrysler Group LLC. All product illustrations and specifications are based upon current information at the time of publication approval. Chrysler Group LLC reserves the right to make changes from time to time, without notice or obligation, in prices, specifications, colours, materials and to change or discontinue models, which are considered necessary to the purpose of product improvement or for reasons of design and/or marketing Jeep, the Jeep, grille, Wrangler, Sentry Key and Uconnect are registered trademarks of Chrysler Group LLC. Bluetooth is a registered trademark of Bluetooth SIG. Be sure to follow all instructions in the Owner's Manual for removal of top, doors and lowering of the windscreen. Driving with doors off and windscreen down is for off-road use only.

Fuel consumption figures are strictly generated in accordance with Testing Directive 93/116/EC; they are designed to maintain strict comparability and may not be fully representative of real life driving. For further information, please visit www.vca.gov.uk.

All models and photography are for illustration purposes only.
Printed in Europe 12C6JWRQE1426 (4.750M) 12/11

JWRG03/12 Publication date November 2011 Jeep is a registered trademark of Chrysler Group LLC.







CAPABILITY WITHOUT COMPROMISE. FOR A SERIOUS EXPLORATION OF WORLDLY WILDS, THE LEGENDARY CAPABILITY OF JEEP<sub>®</sub> WRANGLER EXPANDS YOUR VIEW. ITS UPDATED CABIN ADDS REFINED TOUCHES, YET REMAINS TRUE TO ITS AUTHENTIC SOUL. ALL GUTS AND MORE GLORY TELL THE TALE OF THIS ICON – AN ENDURING STORY OF ADVENTURE FOR MORE THAN 70 YEARS.





Willys-Overland was sold to The Kaiser Company, which began an extensive research and development programme t would broaden the Jeep product range.

1953







MB. The Army, and the world, came to know

1941-1945

it as the Jeep.

# WILLYS QUAD/MA/MB In 1940, the U.S. military informed automakers that it was looking for a "light reconnaissance vehicle". Willys-Overland designed the Willys Quad and with modifications the Willys Quad became the MA in 1941, and later the



# 1953-1968 **JEEP CJ-3B**

This CJ Model was updated in 1953, becoming the CJ-3B. It had a taller front grille and hood than its military predecessor in order to accommodate the new Hurricane F-Head four-cylinder engine The CJ-3B remained in production until 1968, and a total of 155,494 were manufactured in the U.S.

# 1956-1975 **JEEP CJ-6**

A long-wheelbase model (50.8 cm / 20 in longer than the CI-5) was introduced and was known as CJ-6. Apart from a longer wheelbase, the CJ-6 was almost identical to the CJ-5 but with more cargo space.

# 1981-1985 JEEP CJ-8 **SCRAMBLER**

Introduced in 1981, the Scrambler was similar to the CJ-7, but with a longer wheelbase. Less than 30,000 Scramblers were built, though they are extremely popular among collectors today.

1987

# THE EVOLUTION OF A LEGEND

1970

# 1945-1949 JEEP CJ-2A

The first civilian Jeep vehicle, the CJ-2A, was produced in 1945. it came with a tailgate, side-mounted spare tyre, larger headlamps, an external fuel cap and many more items that its military predecessors did not include. the CJ-2A was produced for four years.

# 1949-1953 JEEP CJ-3A

Introduced in 1948, the CJ-3A was very similar to the previous model, but featured a one-piece windshield and a more robust rear axle and retained the original L-head four-cylinder engine.

# 1955-1983 JEEP CJ-5

In 1955, Kaiser introduced the CJ-5, based on the 1951 Korean War M-38A1, with its rounded front-fender design. It was slightly larger than the CJ-3B, as it featured an increased wheelbase and overall length. It featured softer styling lines, including rounded body contours. More than 600,000 CJ-5's were produced over 30 years.

# 1976-1986

JEEP CJ-7 In 1976, AMC introduced the CJ-7, the

first major change in Jeep design in 20 years. The CJ-7 had a slightly longer wheelbase than the CJ-5 in order to allow space for an automatic transmission. For the first time, the CJ-7 offered an optional moulded-plastic top and steel doors.



# 1987-1996 JEEP WRANGLER (YJ)

In 1983, the growing market for compact four-wheel-drive vehicles still sought the practical virtues of the Jeep CJ series, but consumers demanded more of the "creature comforts" found in passenger cars. The response was to introduce the Jeep Wrangler (YJ) in 1987. The YJ had square headlamps, which was a first (and last) for this type of Jeep. The YJ model exceeded 630,000 units.







*TIMELINE* 



# 1997-2006 **JEEP WRANGLER** (TJ)

The 1997 Jeep Wrangler (TJ) looked very similar to the CJ-7. Indeed its "retro" look was quite deliberate, but very different from a mechanical standpoint. Nearly 80 percent of the vehicle parts were newly designed. Enter the then-best-equipped Jeep ever – the 2003 Jeep Wrangler Rubicon. In 2004, the Jeep Wrangler Unlimited was introduced, while maintaining the unmatched open-air fun and 4x4 capability of the original Jeep Wrangler, the Unlimited model offered more refined on-road comfort as well as even more versatility.

# **2007-PRESENT** JEEP WRANGLER (JK)

Building on the successful, original Jeep formula with an all-new frame, exterior and interior design, engine and safety and convenience features, the JK delivers more capability, refinement, interior space and comfort, open-air fun, power, fuel efficiency and safety features. Today's Wrangler models are lean, rugged and simple, achieving best-in-class off-road capability while delivering a true open-air driving experience.



# ADVENTURE FROM THE TOP DOWN.

A DVANCE AND CONQUER. POWER YOUR WRANGLER WITH THE EFFICIENT 2.8 CRD DIESEL ENGINE THAT MEETS ALL EURO 5 STANDARDS. WITH WRANGLER YOU'RE ALWAYS TRAVELLING ON A RENOWNED JOURNEY TOWARDS OPEN-AIR FREEDOM.



## 2.8 CRD DIESEL ENGINE

This impressive 2.8 DOHC 16-valve 4-cylinder Common-Rail Diesel (CRD) engine pumps out 197 bhp at 3600 rpm and 460 Nm of torque at 1600 rpm (with auto transmission).



**FREEDOM TOP**, **HARDTOP**. The unique, open-air design intensifies the off-road outdoor experience. No other 4x4 comes close to offering as many top configurations as Wrangler provides, right out of the box. This standard three-piece modular hardtop allows sun-exposure control by separating into three easy-to-store pieces.






# THE ULTIMATE 4x4 FORMULA

ALL- AROUND OPEN-AIR FREEDOM. Jeep, Wrangler is a true original, taking away the boundaries between you and the great outdoors. Remove the doors, fold down the windscreen', remove the Freedom Top, and feel the rush of the wind in your hair. See the world from a point of view that others only dream of, living authentically behind the wheel of a legendary Jeep, Wrangler.

ROCK-SOLID UNDERPINNINGS. Wrangler's body-onframe design is built with a frame that's fully boxed for strength, stiffness, and durability. Stamped steel skid plates for the fuel tank and transfer case help protect Wrangler's guts when battling boulders or that extra large speed bump.









FIRST-CLASS INTERIOR. + Enjoy the sumptuous refinement of leather trimmed seats on Overland models and bold finishing details such as the Satin Silver Jeep<sub>®</sub> stamped passenger grab handle. The steering wheel places cruise control, audio and Electronic Vehicle Information Centre (EVIC) control settings at your fingertips.

**HEATED FRONT SEATS**. + Enhance your all-weather or top-down experience with available heated front seats including in-dash controls.





Properly secure all cargo.

**SOUND POSSIBILITIES.** + A radio with MP3, auxiliary input jack, and six-speaker audio system is standard. There are two tweeters and four 6.5-inch speakers (two in the overhead sound bar). A premium sound system that includes six ∞Infinity<sup>®</sup> speakers and an 8-inch subwoofer with a 368-watt amplifier.

**DETAILED PRIDE**. + Jeep<sub>®</sub> Wrangler is finely wrought with design details that are thoughtfully placed and carefully crafted. Satin Silver-trimmed heating and cooling vents allow precise placement of airflow.

## REAR CARGO MAT AND STORAGE BIN. + A

reversible cargo mat protects your carpet, while a storage bin beneath Wrangler's rear floor helps keep valuables secure with lift-out tray and convenient storage for doors and hardtop bolts.

# FOR TRUE INSPIRATION, LOOK WITHIN.







# INFORMED AND WELL-CONNECTED.

STAY IN TOUCH WITH THE PEOPLE, MUSIC, AND DEVICES THAT MATTER MOST. UCONNECT<sup>®</sup> IS AN INTUITIVE HUB FOR ALL YOUR MEDIA — NAVIGATION SYSTEM, MP3 PLAYER AND SMARTPHONE – DESIGNED TO MAKE YOUR LIFE EASIER, WHEREVER YOU ROAM.



PHONE. Talking on the phone while driving has never been easier – or more responsible. Uconnect<sup>®</sup> Phone is the in-vehicle, voice-activated communication system that allows you to talk on your Bluetooth<sup>®</sup> compatible phone hands-free. This clever system is also smart enough to synchronise with your Bluetooth<sup>®</sup> compatible phone's address book – up to 1000 entries – every time you get into your vehicle.



VOICE COMMAND. It simplifies driving by letting you keep your eyes on the road and your hands on the wheel. Vocally select radio stations. Make and receive calls. Select navigation destinations, and record voice memos. This smart system technology can also be trained to better recognise your voice and can understand commands in English, French, and Spanish.



**ENTERTAINMENT**. Wrangler benefits from state of the art in car entertainment. Turn up the volume with the ∞Infinity<sup>®</sup> premium sound system which features 6 speakers and a subwoofer (standard on Sahara). A 30 Gb hard drive and USB port are both available. All accessed through a touchscreen control. The system also allows you to watch DVDs on the screen (whilst parked).



NAVIGATION. The available turn-by-turn Satellite Navigation System featuring touchscreen and voice activated control, which can locate nearby restaurants, shopping centres, hospitals or points of local interest. The system also provides updated traffic reports, road closures and accident information.



# GUARDIAN HERO.

PEACE OF MIND TAKES YOU AND YOURS FAR. JEEP® WRANGLER IS ENGINEERED TO PERFORM HEROICALLY IN ALL DRIVING CONDITIONS. YOU'LL FEEL THE STRENGTH OF ITS REINFORCED STRUCTURE, SHELTERED WITHIN AN ENVIRONMENT THAT SERVES YOU WELL. GO BOLDLY FORTH, EMPOWERED WITH THE INSPIRED CONFIDENCE A LEGENDARY JEEP® WRANGLER OFFERS.

#### HEATED POWER EXTERIOR MIRRORS.

Melt snow and ice off your door mirrors as you warm up the interior. This feature also helps to keep your mirrors icicle-free as you drive.

#### ELECTRONIC STABILITY CONTROL (ESC)

An advanced system designed to assist drivers in maintaining control of their vehicle at all times. It utilises hydraulic Brake Assist, traction control and Electronic Roll Mitigation (ERM) to constantly monitor driver input against the vehicle's actual course. If needed, ESC automatically brakes and/or reduces engine torque. Meanwhile, ERM estimates the potential for wheel lift, reducing engine power and applying brakes if needed. ESC has three modes: Full-On, Partial-On which shuts off traction control and Full-Off which is ideal for off-road driving.

#### ADVANCED MULTISTAGE FRONT AIR

**BAGS**. These airbags provide near instantaneous occupant protection by matching air bag deployment to crash severity.

#### SENTRY KEY® THEFT DETERRENT SYSTEM.

A unique, embedded key code matched only to your vehicle helps keep your Wrangler safely where it belongs. HILL START ASSIST (HSA) AND HILL DESCENT CONTROL (HDC). HSA works to prevent Wrangler from rolling when starting on an up or downhill gradient. It holds the vehicle stationary for two seconds after the driver's foot is removed from the brake pedal, allowing time to apply the throttle. HDC works to help Wrangler navigate steep declines at a steady and consistent speed.

SPORT BAR. Uses high-strength steel and is integrated into the B-pillar that runs into the floor, helping to improve side-impact performance and vehicle stiffness.

MID-MOUNTED FUEL TANK. The widespaced frame rails cradle the fuel tank between the wheels for added protection. The fuel tank features a robust 2.5-mm skid plate for safer off-road driving.

#### ENERGY-ABSORBING FRONT RAIL

**EXTENSIONS**. Wrangler has collapsible, hydroformed front rail tips offering low-speed protection and can be serviced after impact events of up to 7 mph.

## HALOGEN HEADLAMPS AND FOG LAMPS.

These bright sources of light improve down-road visibility at night or during inclement weather.





**STRIKING APPEARANCE**. + Body colour wheel arches and black front and rear fascias give Sahara a profile that's hard to ignore.

TAKE MORE GEAR. + Lock your valuables in the larger centre console storage bin. Also storage nets in all doors keep important items within reach.

**CONVENIENT AND COMFORTABLE**. + Standard chrome interior accents, handy grab handles and a Media Centre entertainment system. Available heated front seats are popular with passengers and drivers and turn on with the flip of a switch.



Properly secure all cargo U.S specification shown









THE R

HETHER TWO-DOOR OR FOUR-DOOR, SAHARA OFFERS THE RIGHT MIX OF CAPABILITY AND COMFORT, LOOKING THE PART WITH TUBULAR SIDE-STEPS AND BODY-COLOUR WHEEL ARCHES. LIKE ALL WRANGLERS, SAHARA CAN BE GIVEN THE FULL OPEN-AIR TREATMENT BY REMOVING THE DOORS, THE TOP AND EVEN FOLDING DOWN THE WINDSCREEN\*. ENERGY CONSERVING AUTOMATIC HEADLAMPS AND ATTENTION-GRABBING 17-INCH ALLOY WHEELS COME AS STANDARD.

\_\_\_\_

SAHARA

\*During off-road use only





GO ANYWHERE, DO ANYTHING WITH ULTIMATE WRANGLER CAPABILITY AND NOW WITH THE ULTIMATE IN LUXURY.

AVAILABLE IN TWO DOOR OR FOUR DOOR, OVERLAND OFFERS AN IMPRESSIVE BLEND OF LUXURIOUS LEATHER TRIMMED INTERIOR AND STRIKING COSMETIC ENHANCEMENTS INCLUDING A BODY COLOUR FREEDOM TOP<sub>®</sub>. OVERLAND COMPLETES THE PACKAGE WITH 18" ALLOY WHEELS AND DEEP TINT SUNSCREEN GLASS.











**INTERIOR REFINEMENT.** + The interior luxury of Overland is defined by the Jeep<sub>\*</sub> embossed Leather trimmed seats with silver contrast stitching. The Front Seats are heated and the rear seats fold down – giving the optimum in practicality and passenger comfort.

**STUNNING LOOKS.** + With the 18 x 7.5 inch Alloy wheels painted in Satin Silver, Deep Tint Suncreen Glass and Body Colour Freedom Top<sup>®</sup>, all as standard, the iconic form of Wrangler is wonderfully accentuated by Overland's own exclusive styling.

16











# WRANGLER SPECIAL ORDER PROGRAMME

FOR THE ULTIMATE EXTREME JEEP<sub>®</sub> EXPERIENCE, WE HAVE INTRODUCED A SPECIAL ORDER PROGRAMME FOR THE MOST ARDENT WRANGLER ENTHUSIAST.

YOUR JEEP<sub>®</sub> WRANGLER CAN NOW BE FACTORY-BUILT TO YOUR SPECIFICATION WITH A CHOICE OF 2.8 CRD AUTOMATIC OR 3.6 V6 PETROL ENGINES AND A RANGE OF EXCLUSIVE BODY COLOURS.

THROUGH SPECIAL ORDER, THE FAMOUS RUBICON IS NOW AVAILABLE IN THE UK WITH A 3.6 V6 PETROL ENGINE FEATURING TRU-LOK® ELECTRONICALLY LOCKING DIFFERENTIALS, MUD TERRAIN TYRES, ROCK-TRAC® TRANSFER CASE, 4:1 LOW RANGE RATIO AND ROCK RAILS.





SPECIAL ORDER

\_\_\_\_

TRU-LOK<sup>®</sup> DIFFERENTIALS. + Tru-Lok<sup>®</sup> front and rear electronic-locking differentials balance speed between left and right wheels, maintaining forward momentum for the ultimate in traction. An instrument panel-mounted rocker switch can lock either the rear or both axles. (Standard only on Rubicon.)

HEAVY-DUTY SUSPENSION. + Solid axles with locating arms, coil springs, track/stabiliser bars, front steering damper and tunable monotube shock absorbers are firm at low speeds and more relaxed at higher speeds (Standard on Sahara; a performance suspension is standard on Rubicon.)

DANA<sup>®</sup> 44 HEAVY-DUTY AXLE + Durability and articulation come from heavy shafts, a stiff housing, large pinion bearings and above-centre pinion mountings. The above-centre mounting helps reduce driveshaft joint angles for smooth and quiet operation and also adds ground clearance. (Rear Dana<sup>®</sup> 44 standard on all models. Front Dana<sup>®</sup> 44 standard only on Rubicon.)

HOOKS AND PLATES + Every Wrangler is fortified with underbody armour that protects critical components with stamped steel skid plates for the fuel tank, transfer case and automatic transmission oil pan. Front and rear tow eyes help when duty calls.

FRONT SWAY BAR DISCONNECT. + This system allows you to flip a switch to disengage the sway bar when driving under 18 mph in 4WD low (4LO) mode, permitting the front suspension to travel up to 25 percent farther. (Standard only on Rubicon.)











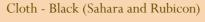
AVAILABLE COLOURS

Description	Exterior Colour	Sahara	Overland	Rubicon
Dozer clear coat		О	О	0
Flame red clear coat		О	0	0
Bright silver metallic clear coat		О	О	0
Black clear coat		О	О	0
Bright white clear coat		О	О	0
Winter chill clear coat		О	О	-
Crush clear coat		-	-	0
Black forest green pearl coat		О	О	0
Gecko clear coat		-	-	0
Deep cherry red crystal pearl coat		0	О	-

- = Not available O = Available = Paint available as part of special order programme



TRIM





Black leather trimmed seats (Overland)

ALLOY WHEELS



17" Alloy wheel painted in sparkle silver - standard on Sahara



18" Alloy wheel painted in satin silver - standard on Overland



17" Alloy wheel painted in satin carbon - standard on Rubicon

	Wrangler Sahara	Wrangler Overland	Wrang Rubic Speci orde
AUDIO AND NAVIGATION			
Uconnect* phone with voice command Media centre including radio, Uconnect, USB connectivity	•	•	•
& 6.5" colour touchscreen satellite navigation	0	0	0
∞Infinity® premium audio system with subwoofer			•
Steering wheel mounted audio controls	•	•	:
AM/FM radio with rds/eon and single disc CD player EXTERIOR			
Metallic paint	0	0	0
Clearcoat paint	0	0	0
Pealescent paint	•	0	0
Front windscreen wipers - variable + intermittent TRIM			•
Front bumper - black			
Rear bumper - black	•	•	•
Grille - body colour	•	•	•
Wheel arch flares - accent colour		-	•
Wheel arch flares - body colour Full metal doors with roll-up windows	•		
Rock rails		-	•
Outside tyre carrier	•	1.00	•
Tubular side steps	Rissien and Barris		-
MIRRORS			
Power heated mirrors GLAZING	•		•
Front door tinted glass			
Tinted windscreen glass	•	•	•
Deep-tint sunscreen glass			0
LIGHTING			
Automatic headlamps Front fog lamps			
ROOFS			
Body coloured dual top (Sunrider Soft Top, and		0	-
Freedom Top <sub>n</sub> )	0		0
Black colour dual top (Sunrider Soft Top <sub>s</sub> and Freedom Top <sub>s</sub> )	0		0
Body-coloured Freedom Top <sub>8</sub> 3-piece modular hard top		•	-
Black Freedom Top <sub>®</sub> 3-piece modular hard top INTERIOR	• • •		
FUNCTIONALITY			
Air conditioning with automatic temperature control			
Smokers pack	n ( ) •	•	•
Removable ash tray		•	•
Cigar lighter	•	•	•
Coat hooks		•	•
Storage tray		14 1 1 1	•
Power windows, front one-touch down	•		•
Rear view day/night mirror		40.0	•
Cargo tie down loops	•		•
Trip computer	and the second		•
LIGHTING			
Front dome lamp Rear dome lamp (4 door only)			
TRIM			
Leather wrapped steering wheel			
Chrome and leather wrapped shift knob			
Full length floor console	•	•	•
Bright interior accents	•	•	•
Front floor mats (2 door only)	•	•	-
Rubicon mats	-	-	•
Front and rear floor mats (4 door only)	•	•	•
Cargo compartment floor mat	•	•	•
	•	•	•
Sliding sunvisors with mirrors			
DRIVING			•
DRIVING Tip start		KO OKE OVER	
DRIVING Tīp start STEERING			
DRIVING Tip start			

# THE WRANGLER EQUIPMENT

4X4 CAPABILITY	Wrangler Sahara	Wrangler Overland	Wrangler Rubicon Special order
Command-Trac® shift-on-the-fly 4wd	•	•	-
Rock-Trac <sup>®</sup> 4wd system	•		•
Hill descent control Hill start assist	•	•	
Front tank skid plate shield	•	•	
Transfer case skid plate shield	•	•	•
AXLES			
Next generation Dana® 30 solid front axle	•	•	
Conventional differential front axle Next generation Dana <sup>*</sup> 44 hd front axle			
Next generation Dana <sup>®</sup> 44 hd rear axle		•	
3.21 rear axle ratio	•	P * • P • • • •	
3.73 rear axle ratio		0	
4.1 rear axle ratio	•	•	•
Conventional differential rear axle Tru-lok <sup>®</sup> differentials			
SUSPENSION			
Front stabiliser bar			
Front sway bar- disconnectable			1
Rear stabiliser bar	•	•	
Heavy duty suspension with gas shock absorbers TOWING	•	•	
SAFETY AND SECURITY			
		1 1 1 1 1 1	1.000
SAFETY			
Cruise control Anti-lock 4-wheel disc hd brakes	•		
Electronic roll mitigation		•	
Dual note electric horns			
Traction control	•		
Electronic Stability Control (ESC)	•	•	
Ivre pressure monitoring warning lamp	•	•	•
Tyre pressure monitoring warning lamp OCCUPANT SAFETY			
OCCUPANT SAFETY			
OCCUPANT SAFETY Advanced multistage front air bags			
OCCUPANT SAFETY Advanced multistage front air bags Rear head restraints outboard seating (2 door only) Three rear seat head restraints (4 door only) Sport bar with full padding			
OCCUPANT SAFETY Advanced multistage front air bags Rear head restraints outboard seating (2 door only) Three rear seat head restraints (4 door only) Sport bar with full padding SECURITY			
OCCUPANT SAFETY Advanced multistage front air bags Rear head restraints outboard seating (2 door only) Three rear seat head restraints (4 door only) Sport bar with full padding SECURITY Power locks			
OCCUPANT SAFETY Advanced multistage front air bags Rear head restraints outboard seating (2 door only) Three rear seat head restraints (4 door only) Sport bar with full padding SECURITY Power locks Locking fuel filler cap			
OCCUPANT SAFETY Advanced multistage front air bags Rear head restraints outboard seating (2 door only) Three rear seat head restraints (4 door only) Sport bar with full padding SECURITY Power locks Locking fuel filler cap Sentry key* theft deterrent system			
OCCUPANT SAFETY Advanced multistage front air bags Rear head restraints outboard seating (2 door only) Three rear seat head restraints (4 door only) Sport bar with full padding SECURITY Power locks Locking fuel filler cap Sentry key* theft deterrent system Keyless entry with immobiliser			
OCCUPANT SAFETY Advanced multistage front air bags Rear head restraints outboard seating (2 door only) Three rear seat head restraints (4 door only) Sport bar with full padding SECURITY Power locks Locking fuel filler cap Sentry key* theft deterrent system Keyless entry with immobiliser SEATING			
OCCUPANT SAFETY Advanced multistage front air bags Rear head restraints outboard seating (2 door only) Three rear seat head restraints (4 door only) Sport bar with full padding SECURITY Power locks Locking fuel filler cap Sentry key* theft deterrent system Keyless entry with immobiliser SEATING 60/40 split folding rear seat (4 door only)			
OCCUPANT SAFETY Advanced multistage front air bags Rear head restraints outboard seating (2 door only) Three rear seat head restraints (4 door only) Sport bar with full padding SECURITY Power locks Locking fuel filler cap Sentry key* theft deterrent system Keyless entry with immobiliser SEATING 60/40 split folding rear seat (4 door only) Cloth seats w/adj. head restraints			
OCCUPANT SAFETY Advanced multistage front air bags Rear head restraints outboard seating (2 door only) Three rear seat head restraints (4 door only) Sport bar with full padding SECURITY Power locks Locking fuel filler cap Sentry key* theft deterrent system Keyless entry with immobiliser SEATING 60/40 split folding rear seat (4 door only) Cloth seats w/adj. head restraints Leather trimmed seats			
OCCUPANT SAFETY Advanced multistage front air bags Rear head restraints outboard seating (2 door only) Three rear sea head restraints (4 door only) Sport bar with full padding SECURITY Power locks Locking fuel filler cap Sentry key* theft deterrent system Keyless entry with immobiliser SEATING 60/40 split folding rear seat (4 door only) Cloth seats w/adj, head restraints Leather trimmed seats Heated front seats			
OCCUPANT SAFETY           Advanced multistage front air bags           Rear head restraints outboard seating (2 door only)           Three rear seat head restraints (4 door only)           Sport bar with full padding           SECURITY           Power locks           Locking fuel filler cap           Sentry key* theft deterrent system           Keyless entry with fummobiliser           SEATING           60/40 split folding rear seat (4 door only)           Cloth seats w/adj. head restraints           Leather trimmed seats           Heated front seats           Rear folding seat (2 door only)			
OCCUPANT SAFETY Advanced multistage front air bags Rear head restraints outboard seating (2 door only) Three rear seat head restraints (4 door only) Sport bar with full padding SECURITY Power locks Locking fuel filler cap Sentry key* theft deterrent system Keyless entry with immobiliser SEATING 60/40 split folding rear seat (4 door only) Cloth seats w/adj. head restraints Leather trimmed seats Heated front seats Heated front seats Rear folding seat (2 door only) Drivers seat - height adjustment			
OCCUPANT SAFETY           Advanced multistage front air bags           Rear head restraints outboard seating (2 door only)           Three rear seat head restraints (4 door only)           Sport bar with full padding           SECURITY           Power locks           Locking fuel filler cap           Sentry key* theft deterrent system           Keyless entry with fummobiliser           SEATING           60/40 split folding rear seat (4 door only)           Cloth seats w/adj. head restraints           Leather trimmed seats           Heated front seats           Rear folding seat (2 door only)			
OCCUPANT SAFETY Advanced multistage front air bags Rear head restraints outboard seating (2 door only) Three rear seat head restraints (4 door only) Sport bar with full padding SECURITY Power locks Locking fuel filler cap Sentry key* theft deterrent system Keyless entry with immobiliser SEATING G0/40 split folding rear seat (4 door only) Cloth seats w/adj, head restraints Leather trimmed seats Heated front seats Rear folding seat (2 door only) Drivers seat - height adjustment Easy access driver seat (2 door only)			
OCCUPANT SAFETY           Advanced multistage front air bags           Rear head restraints outboard seating (2 door only)           Three rear seat head restraints (4 door only)           Sport bar with full padding           SECURITY           Power locks           Locking fuel filler cap           Sentry key* theft deterrent system           Keyless entry with immobiliser           SEATING           60/40 split folding rear seat (4 door only)           Cloth seats w/adj. head restraints           Leather trimmed seats           Heated front seats           Rear folding seat (2 door only)           Drivers seat - height adjustment           Easy access passenger seat (2 door only)           Easy access passenger seat (2 door only)			
OCCUPANT SAFETY           Advanced multistage front air bags           Rear head restraints outboard seating (2 door only)           Three rear seat head restraints (4 door only)           Sport bar with full padding           SECURITY           Power locks           Locking fuel filler cap           Sentry key* theft deterrent system           Keyless entry with immobiliser           SEATING           60/40 split folding rear seat (4 door only)           Cloth seats w/adj, head restraints           Leather trimmed seats           Heated front seats           Rear folding seat (2 door only)           Drivers seat - height adjustment           Easy access passenger seat (2 door only)           Fasy access passenger seat (2 door only)           Front seat back map pockets			
OCCUPANT SAFETY Advanced multistage front air bags Rear head restraints outboard seating (2 door only) Three rear seat head restraints (4 door only) Sport bar with full padding SECURITY Power locks Locking fuel filler cap Sentry key* theft deterrent system Keyless entry with immobiliser SEATING 60/40 split folding rear seat (4 door only) Cloth seats w/adj. head restraints Leather trimmed seats Heated front seats Rear folding seat (2 door only) Drivers seat - height adjustment Easy access driver seat (2 door only) Front seat back map pockets Reclining front seats WHEELSAND TYRES			
OCCUPANT SAFETY         Advanced multistage front air bags         Rear head restraints outboard seating (2 door only)         Sport bar with full padding         SECURITY         Power locks         Locking fuel filler cap         Sentry key* theft deterrent system         Keyless entry with immobiliser         SEATING         60/40 split folding rear seat (4 door only)         Cloth seats w/adj, head restraints         Leather trimmed seats         Heated front seats         Rear folding seat (2 door only)         Drivers seat - height adjustment         Easy access driver seat (2 door only)         Front seat back map pockets         Reclining front seats         WHEELS         WHEELS			
OCCUPANT SAFETY         Advanced multistage front air bags         Rear head restraints outboard seating (2 door only)         Three rear seat head restraints (4 door only)         Sport bar with full padding         SECURITY         Power locks         Locking fuel filler cap         Sentry key* theft deterrent system         Keyless entry with immobiliser         SEATING         60/40 split folding rear seat (4 door only)         Cloth seats w/adj, head restraints         Leather trimmed seats         Heated front seats         Rear folding seat (2 door only)         Drivers seat - height adjustment         Easy access driver seat (2 door only)         Front seat back map pockets         Reclining front seats         WHEELS AND TYRES         VHEELS         17" x 7.5" alloy wheels painted in sparkle silver			
OCCUPANT SAFETY           Advanced multistage front air bags           Rear head restraints outboard seating (2 door only)           Three rear seat head restraints (4 door only)           Sport bar with full padding           SECURITY           Power locks           Locking fuel filler cap           Sentry key* theft deterrent system           Keyless entry with immobiliser           SEATING           60/40 split folding rear seat (4 door only)           Cloth seats w/adj, head restraints           Leather trimmed seats           Heated front seats           Rear folding seat (2 door only)           Drivers seat - height adjustment           Easy access passenger seat (2 door only)           Front seat back map pockets           Reclining front seats           WHEELS AND TYRES           WHEELS           17" x 7.5" alloy wheels painted in sparkle silver           18" x 7.5" alloy wheel painted in satin silver			
OCCUPANT SAFETY           Advanced multistage front air bags           Rear head restraints outboard seating (2 door only)           Three rear seat head restraints (4 door only)           Sport bar with full padding           SECURITY           Power locks           Locking fuel filler cap           Sentry key* theft deterrent system           Keyless entry with immobiliser           SEATING           G0/40 split folding rear seat (4 door only)           Cloth seats w/adj, head restraints           Leather trimmed seats           Heated front seats           Rear folding seat (2 door only)           Drivers seat - height adjustment           Eay access passenger seat (2 door only)           Font seats back map pockets           Reeding front seats           WHEELS           17" x 7.5" alloy wheels painted in sparkle silver           18" x 7.5" alloy wheels painted in satin carbon			
OCCUPANT SAFETY           Advanced multistage front air bags           Rear head restraints outboard seating (2 door only)           Sport bar with full padding           SECURITY           Power locks           Locking fuel filler cap           Sentry key* theft deterrent system           Keyless entry with immobiliser           SEATING           60/40 split folding rear seat (4 door only)           Cloth seats w/adj, head restraints           Leather trimmed seats           Heated front seats           Rear folding seat (2 door only)           Drivers seat - height adjustment           Easy access driver seat (2 door only)           Front seats           Reclining front seats           WHEELS           VHEELS           17" x 7.5" alloy wheels painted in sparkle silver           18" x 7.5" alloy wheels painted in satin silver           17" x 7.5" alloy wheels painted in satin carbon           Spare wheel cover			
OCCUPANT SAFETY           Advanced multistage front air bags           Rear head restraints outboard seating (2 door only)           Three rear seat head restraints (4 door only)           Sport bar with full padding           SECURITY           Power locks           Locking fuel filler cap           Sentry key* theft deterrent system           Keyless entry with immobiliser           SEATING           60/40 split folding rear seat (4 door only)           Cloth seats w/adj, head restraints           Leather trimmed seats           Heated front seats           Rear folding seat (2 door only)           Drivers seat - height adjustment           Easy access assenger seat (2 door only)           Front seat back map pockets           Reclining front seats           WHEELS AND TYRES           WHEELS           VHEELS           17" x 7.5" alloy wheels painted in sparkle silver           18" x 7.5" alloy wheels painted in satin carbon           Spare wheel - foull size			
OCCUPANT SAFETY         Advanced multistage front air bags         Rear head restraints outboard seating (2 door only)         Three rear seat head restraints (4 door only)         Sport bar with full padding         SECURITY         Power locks         Locking fuel filler cap         Sentry key* theft deterrent system         Keyless entry with immobiliser         SEATING         60/40 split folding rear seat (4 door only)         Cloth seats w/adj, head restraints         Leather trimmed seats         Heated front seats         Rear folding seat (2 door only)         Drivers seat - height adjustment         Easy access passenger seat (2 door only)         Front seats back map pockets         Reclining front seats         WHEELS AND TYRES         WHEELS         17" x 7.5" alloy wheels painted in sparkle silver         17" x 7.5" alloy wheel painted in satin carbon         Spare wheel cover         Spare wheel of cover         Spare wheel of full size         TYRES			
OCCUPANT SAFETY         Advanced multistage front air bags         Rear head restraints outboard seating (2 door only)         Three rear seat head restraints (4 door only)         Sport bar with full padding         SECURITY         Power locks         Locking fuel filler cap         Sentry key* theft deterrent system         Keyless entry with immobiliser         SEATING         G0/40 split folding rear seat (4 door only)         Cloth seats w/adj, head restraints         Leather trimmed seats         Heated front seats         Rear folding seat (2 door only)         Drivers seat - height adjustment         Easy access passenger seat (2 door only)         Fort seats back map pockets         Reeding front seats         WHEELS         I7* x 7.5* alloy wheels painted in satin silver         I7* x 7.5* alloy wheels painted in satin carbon         Spare wheel cover         Spare wheel of full size         TYRES         Goodyear brand tyres			
OCCUPANT SAFETY         Advanced multistage front air bags         Rear head restraints outboard seating (2 door only)         Sport bar with full padding         SECURITY         Power locks         Locking fuel filler cap         Sentry key* theft deterrent system         Keyless entry with immobiliser         SEATING         60/40 split folding rear seat (4 door only)         Cloth seats w/adj, head restraints         Leather trimmed seats         Heated front seats         Rear folding seat (2 door only)         Drivers seat - height adjustment         Easy access passenger seat (2 door only)         Front seats back map pockets         Reclining front seats         WHEELS ND TYRES         WHEELS         17" x 7.5" alloy wheels painted in sparkle silver         17" x 7.5" alloy wheel painted in satin carbon         Spare wheel cover         Spare wheel - full size         TYRES			

= Standard
= Not available
= Available

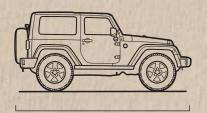
Specification is subject to change. For latest specification please visit jeep.co.uk.

# THE WRANGLER SPECIFICATION

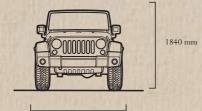
	Wrangler 2dr Sahara 2.8 CRD Auto	Wrangler 4dr Sahara 2.8 CRD Auto/ Axle+	Wrangler 2dr Overland 2.8 CRD Auto	Wrangler 4dr Overland 2.8 CRD Auto / Axle+	Wrangler 2dr 3.6 V6 Sahara Auto	Wrangler 4dr 3.6 V Sahara Auto
ENGINE						
Configuration		4 cylinde	V	6		
Cubic capacity (cc)	2776	2776	2776	2776	3604	3604
Valves	16	16	16	16	24	24
Bore x stroke (mm)	94.0 x 100.0	94.0 X 100.0	94.0 X 100.0	94.0 X 100.0	96.0 X 83.0	96.0 X 83.0
Compression ratio	16.5 :1	16.5 :1	16.5 :1	16.5 :1	10.2 : 1	10.2 : 1
Fuel type			esel			rol
Fuel system	147 (107) @ 2(00	Direct injection, con		147 (107) @ 2(00	Port Fue	
Max. power - kw (bhp) @ rpm	147 (197) @ 3600 460 @ 1600	147 (197) @ 3600 460 @ 1600	147 (197) @ 3600 460 @ 1600	147 (197) @ 3600 460 @ 1600	209 (280) @ 6350 347 @ 4300	209 (280) @ 6350 347 @ 4300
Max. torque - nm @ rpm TRANSMISSION	+60 @ 1600	+60 @ 1600	400 @ 1600	400 @ 1600	5+7 (0) +500	547 @ 4500
Gearbox			5-speed	automatic		
SUSPENSION			3-speed	automatic		
Front		Live axle, leading arn	ns, track bar, coil springs, stabili	ser bar and high pressure gas cha	arged shock absorbers	
Rear	Live axle, leading arms, track bar, coil springs, stabiliser bar and high pressure gas charged shock absorbers Live axle, leading arms, track bar, coil springs, stabiliser bar and high pressure gas charged shock absorbers					
STEERING					с.	
Гуре			Power recirculating ball with	cross-car linkage and damper		ALL BRANCE
Overall Ratio	16.7 : 1	14.7 : 1	16.7 : 1	14.7 : 1	16.7 : 1	14.7 : 1
Steering Turns (lock to lock)	3.5	3.1	3.5	3.1	3.5	3.1
Turning Circle (kerb to kerb in metres)	10.36	12.25	10.36	12.25	10.36	12.25
BRAKES						
Front	Section of the sectors		Vented discs with 66mm Si	ngle - Piston Floating Caliper	State of the second second	
Rear			Solid discs with 48mm Sin	gle - Piston Floating Caliper		The second s
DIMENSIONS						
Height - Max. (mm)	1840	1840	1840	1840	1840	1840
Length (mm)	4223	4751	4223	4751	4223	4751
Width (mm)	1873	1877	1873	1877	1873	1877
Wheelbase (mm)	2424	2947	2424	2947	2424	2947
Track front/rear (mm)	1572 / 1572	1572 / 1572	1572 / 1572	1572 / 1572	1572 / 1572	1572 / 1572
4 X 4 CAPABILITY	13727 1372	13727 1372	13727 1372	13727 1372	1372 / 1372	13727 1372
System	220 ( 222	220 ( 220		nd-Trac <sup>®</sup>	220 ( 222	220 ( 220
Running ground clearance - front / rear (mm)	230 / 223	228 / 220	230 / 223	228 / 220	230 / 223	228 / 220
Approach / departure / breakover angle (degrees)	35 / 28 / 22	35 / 28 / 18	35 / 28 / 22	35 / 28 / 18	35 / 28 / 22	35 / 28 / 18
Max wading depth (mm)	482.6 @ 8 KPH	482.6 @ 8 KPH	482.6 @ 8 KPH	482.6 @ 8 KPH	482.6 @ 8 KPH	482.6 @ 8 KPH
Low range	2.72 : 1	2.72 : 1	2.72 : 1	2.72 : 1	2.72 : 1	2.72 : 1
Axle ratio (standard axle / axle +)	3.21	3.21 / 3.73	3.21	3.21 / 3.73	3.73	3.73
WEIGHTS & CAPACITIES						
Kerb weight max. (kg)	2075	2253	2075	2253	2125	2125
Gross vehicle weight (kg)	2506	2585	2506	2585	2268	2540
Max. payload (kg)	431	332	431	332	431	332
Max towing weight - braked trailer (kg) (standard axle / axle +)	1000	1000 / 2200	1000	1000 / 2200	1000	2000
Max towing weight - unbraked trailer (kg) (standard ixle / axle +)	450	450 / 750	450	450 / 750	750 70.4	750
Fuel tank capacity (ltr) Cargo volume - seats up (ltr)	66.6 142	85 498	66.6 142	85 498	142	85 498
Cargo volume - seats down (ltr)	430	935	430	935	430	935
PERFORMANCE	150		190		1.50	
D-62 mph (secs)	10.6	10.7	10.6	10.7	8.1	8.9
Max. Speed (mph) ECONOMY	107	107	107	107	112	112
C combined mpg (l/100km) standard axle/axle +)	34.9 (8.1)	34.0 (8.3) / 32.1 (8.8)	34.9 (8.1)	34.0 (8.3) / 32.1 (8.8)	25.0 (11.3)	24.1 (11.7)
EC extra urban mpg (l/100km) standard axle/axle +)	39.8 (7.1)	38.7 (7.3) / 35.8 (7.9)	39.8 (7.1)	38.7 (7.3) / 35.8 (7.9)	32.1 (8.8)	30.7 (9.2)
EC urban mpg (l/100km) (standard axle/axle +)	29.1 (9.7)	28.2 (10.0) / 27.4 (10.3)	29.1 (9.7)	28.2 (10.0) / 27.4 (10.3)	18.1 (15.6)	17.5 (16.1)
EMISSIONS EU Emissions standard			Eu	ro 5		
CO <sub>2</sub> (G/KM) (Standard axle / axle +)	213	217 / 230	213	217 / 230	263	273
Drive By (DB)	74	74	74	74	72	72

	Wrangler 2dr 3.6V6 Overland Auto	Wrangler 4dr 3.6V6 Overland Auto	Wrangler 2dr 3.6V6 Rubicon Manual	Wrangler 2dr 3.6V6 Rubicon Auto	Wrangler 4dr 3.6 V6 Rubicon Manual	Wrangler 4dr 3.6V Rubicon Auto
ENGINE						
Configuration	STREET, MARKED STREET,		V	6	CONTRACTOR OF THE OWNER	ALCONT LINE TAXABLE
Cubic capacity (cc)	3604	3604	3604	3604	3604	3604
Valves	24	24	24	24	24	24
Bore x stroke (mm)	96.0 x 83.0	96.0 X 83.0	96.0 X 83.0	96.0 X 83.0	96.0 X 83.0	96.0 X 83.0
Compression ratio	10.2 : 1	10.2 : 1	10.2 : 1	10.2 : 1	10.2 : 1	10.2 : 1
Fuel type			Pet			
Fuel system	and a sure of the last		Port Fuel	,		
Max. power - kw (bhp) @ rpm	209 (280) @ 6350	209 (280) @ 6350	209 (280) @ 6350	209 (280) @ 6350	209 (280) @ 6350	209 (280) @ 6350
Max. torque - nm @ rpm	347 @ 4300	347 @ 4300	347 @ 4300	347 @ 4300	347 @ 4300	347 @ 4300
TRANSMISSION						
Gearbox	5-speed a	utomatic	6-speed manual	5-speed automatic	6-speed manual	5-speed automatic
SUSPENSION						
Front		~ ~ ~	ns, track bar, coil springs, stabilis		~	
Rear		Live axle, leading arn	ns, track bar, coil springs, stabilis	ser bar and high pressure gas cha	rged shock absorbers	
STEERING			Power regime lating hall the	gross car linkage and dame		
Type Overall Ratio	16.7 : 1	14.7 : 1	Power recirculating ball with 16.7:1	16.7 : 1	14.7 : 1	14.7 : 1
Steering Turns (lock to lock)	3.5	3.1	3.5	3.5	3.1	3.1
Turning Circle (kerb to kerb in metres)	10.36	12.25	10.36	10.36	12.25	12.25
BRAKES	10.30	12.20	10.30	10.30	12.20	12.25
Front			Vented discs with 66mm Sin	<u> </u>		
Rear			Solid discs with 48mm Sing	le - Piston Floating Caliper		
DIMENSIONS						
Height - Max. (mm)	1840	1840	1840	1840	1840	1840
Length (mm)	4223	4751	4223	4223	4751	4751
Width (mm)	1873	1877	1873	1873	1877	1877
Wheelbase (mm)	2424	2947	2424	2424	2947	2947
Track front/rear (mm)	1572 / 1572	1572 / 1572	1572 / 1572	1572 / 1572	1572 / 1572	1572 / 1572
4 X 4 CAPABILITY						
System	Comma	ad Trac®		Rock	Trac®	
Running ground clearance - front / rear (mm)	230 / 223	228 / 220	230 / 223	230 / 223	228 / 220	228 / 220
Approach / departure / breakover angle (degrees)	35 / 28 / 22	35 / 28 / 18	35 / 28 / 22	35 / 28 / 22	35 / 28 / 18	35 / 28 / 18
	482.6 @ 8 KPH	482.6 @ 8 KPH	482.6 @ 8 KPH	482.6 @, 8 KPH	482.6 @ 8 KPH	482.6 @ 8 KPH
Max wading depth (mm)	<u> </u>		<u> </u>		<u> </u>	<u>v</u>
Low range	2.72 : 1	2.72:1	4.0:1	4.0:1	4.0 : 1	4.0:1
Axle ratio (standard axle / axle +)	3.73	3.73	4.1	4.1	4.1	4.1
WEIGHTS & CAPACITIES						
Kerb weight max. (kg)	2125	2125	1990	1996	2118	2125
Gross vehicle weight (kg)	2268	2540	2268	2268	2540	2540
Max. payload (kg)	431	332	431	431	332	332
Max towing weight - braked trailer (kg) (standard axle / axle +)	1000	2000	1000	1000	2000	2000
axle / axle +)	750	750	750	750	750	750
axle / axle +) Fuel tank capacity (ltr)	70.4	85	70.4	70.4	85	85
axle / axle +) Fuel tank capacity (ltr) Cargo volume - seats up (ltr)	70.4 142	85 498	70.4 142	70.4 142	85 498	85 498
axle / axle +) Fuel tank capacity (ltr) Cargo volume - seats up (ltr) Cargo volume - seats down (ltr)	70.4	85	70.4	70.4	85	85
axle / axle +) Fuel tank capacity (ltr) Cargo volume - seats up (ltr) Cargo volume - seats down (ltr) PERFORMANCE	70.4 142 430	85 498 935	70.4 142 430	70.4 142 430	85 498 935	85 498 935
axle / axle + ) Fuel tank capacity (ltr) Cargo volume - seats up (ltr) Cargo volume - seats down (ltr) <b>PERFORMANCE</b> D-62 mph (secs)	70.4 142 430 8.1	85 498 935 8.9	70.4 142 430 8.1	70.4 142 430 8.1	85 498 935 8.6	85 498 935 8.9
xxle / axle +)  Fuel tank capacity (ltr) Cargo volume - seats up (ltr) Cargo volume - seats down (ltr)  PERFORMANCE  D-62 mph (secs) Max. Speed (mph)	70.4 142 430	85 498 935	70.4 142 430	70.4 142 430	85 498 935	85 498 935
xke / xke + ) Fuel tank capacity (ltr) Cargo volume - seats up (ltr) Cargo volume - seats down (ltr) PERFORMANCE 0-62 mph (secs) Max. Speed (mph) ECONOMY	70.4 142 430 8.1	85 498 935 8.9	70.4 142 430 8.1	70.4 142 430 8.1	85 498 935 8.6	85 498 935 8.9
axle / axle + )  Fuel tank capacity (ltr)  Cargo volume - seats up (ltr)  Cargo volume - seats down (ltr)  PERFORMANCE  0-62 mph (secs)  Max. Speed (mph)  ECONOMY  EC Combined mpg (l/100km)  Standard axle/axle +)	70.4 142 430 8.1	85 498 935 8.9	70.4 142 430 8.1	70.4 142 430 8.1	85 498 935 8.6	85 498 935 8.9
axle / axle +) Fuel tank capacity (ltr) Cargo volume - seats up (ltr) Cargo volume - seats down (ltr) PERFORMANCE O-62 mph (secs) Max. Speed (mph) ECONOMY EC combined mpg (l/100km) (standard axle/axle +) EC cextra urban mpg (l/100km) (standard axle/axle +)	70.4 142 430 8.1 112 25.0 (11.3) 32.1 (8.8)	85 498 935 8.9 112	70.4 142 430 8.1 112	70.4 142 430 8.1 112	85 498 935 8.6 112	85 498 935 8.9 112
Max towing weight - unbraked trailer (kg) (standard axle / axle +) Fuel tank capacity (ltr) Cargo volume - seats up (ltr) Cargo volume - seats down (ltr) PERFORMANCE 0-62 mpl (secs) Max. Speed (mph) ECONOMY EC combined mpg (l/100km) (standard axle/axle +) EC curban mpg (l/100km) (standard axle/axle +) EC urban mpg (l/100km) (standard axle/axle +) EV urban veg (l/100km)	70.4 142 430 8.1 112 25.0 (11.3)	85 498 935 8.9 112 24.1 (11.7)	70.4 142 430 8.1 112 24.8 (11.4)	70.4 142 430 8.1 112 24.4 (11.6)	85 498 935 8.6 112 23.9 (11.8)	85 498 935 8.9 112 23.7 (11.9)
xxle / axle +) Fuel tank capacity (ltr) Cargo volume - seats up (ltr) Cargo volume - seats down (ltr) PERFORMANCE O+62 mph (secs) Max. Speed (mph) EC combined mpg (l/100km) (standard axle / axle +) EC extra urban mpg (l/100km) (standard axle/axle +) EC urban mpg (l/100km) (standard axle/axle +)	70.4 142 430 8.1 112 25.0 (11.3) 32.1 (8.8)	85 498 935 8.9 112 24.1 (11.7) 30.7 (9.2)	70.4 142 430 8.1 112 24.8 (11.4) 32.1 (8.8) 17.7 (16.0)	70.4 142 430 8.1 112 24.4 (11.6) 30.7 (9.2) 17.9 (15.8)	85 498 935 8.6 112 23.9 (11.8) 31.0 (9.1)	85 498 935 8.9 112 23.7 (11.9) 29.7 (9.5)
axle / axle +) Fuel tank capacity (ltr) Cargo volume - seats up (ltr) Cargo volume - seats up (ltr) PERFORMANCE 0-62 mph (secs) Max. Speed (mph) ECONOMY ECCONDMY ECC combined mpg (l/100km) (standard axle/axle +) EC extra urban mpg (l/100km) (standard axle/axle +) EC urban mpg (l/100km)	70.4 142 430 8.1 112 25.0 (11.3) 32.1 (8.8)	85 498 935 8.9 112 24.1 (11.7) 30.7 (9.2)	70.4 142 430 8.1 112 24.8 (11.4) 32.1 (8.8)	70.4 142 430 8.1 112 24.4 (11.6) 30.7 (9.2) 17.9 (15.8)	85 498 935 8.6 112 23.9 (11.8) 31.0 (9.1)	85 498 935 8.9 112 23.7 (11.9) 29.7 (9.5)

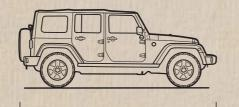
# EXTERIOR DIMENSIONS



4223 mm



2-door: 1873 mm 4-door: 1877 mm



4751 mm



#### WHAT WILL YOU DO TODAY?

- Jeep<sub>®</sub> has always been associated with the thrill of adventure and living life to the full.
- Jeep® helps people with a certain spirit, a zest for life, to get out there, grab life and have a damn good time.
- Jeep₅ is for people who work hard and play even harder. Jeep₅ is for people like you.
- That is what we call Jeep<sub>®</sub> LIFE.
- It's much more than climbing a mountain or swimming the channel. It's about experiencing the things you love.
- A weekend away with the girls. A fishing trip with the boys. Going for it at a festival. Or making the biggest snowman in the park.
- Jeep® LIFE is about making the most of your adventures. Whatever they may be.
- So what will you do today?



