



SOME AIRCRAFT
ASPIRE TO
GREATNESS.









LIMITED ONLY BY YOUR IMAGINATION

The Bonanza will take you where you want to go with the reliability, speed and handling that makes it every pilot's ultimate single-engine aircraft.

THE SIX-CYLINDER POWERHOUSE THAT PERFORMS

The Bonanza's powerful, reliable Continental™ engine and responsive handling promise pure flying pleasure on every trip.

SAFE, SOPHISTICATED FLIGHT DECK

Garmin 1000° avionics include WAAS and Synthetic Vision Technology. Flat-screen displays present comprehensive flight data for increased situational awareness.

LARGE, COMFORTABLE CABIN

Passengers relax without having to squeeze in. The reconfigurable cabin offers seating for six and the tinted windows and standard air conditioner provide a comfortable ride.

BONANZA G36



The same aspiration to fly that inspired you in the first place is reflected in the heritage of every Beechcraft Bonanza. Sure, the Bonanza has changed over the years, all the while endearing itself to generations of pilots. What hasn't changed is the way the Bonanza embodies a pilot's spirit of adventure, and the latest Bonanza G36[™] delivers more exhilarating performance than ever before. Its powerful Continental engine and refined handling make it a joy to fly, with the added safety of an advanced and intuitive glass cockpit. The Bonanza G36 tolerates tough conditions like unimproved runways, so you can fly to destinations near and far, with a cabin that carries passengers and their gear to where the adventure is. The Bonanza difference is in the details, and our commitment to make the finest light single aircraft produced is what makes the Bonanza G36 the time-tested gold standard in the world of private aviation.

LEARN WHY IT'S THE MOST CAPABLE SINGLE-ENGINE AIRCRAFT WE'VE BUILT YET.



HawkerBeechcraft.com

OTHERS ATTAIN IT... THE SINGLE-ENGINE AIRCRAFT THAT PILOTS ASPIRE TO OWN.

DESTINATIONS OTHERS ONLY DREAM OF.



From the bush country of Alaska to the canyons of Manhattan.

Thanks to one of the strongest landing gear systems in the industry, the Bonanza G36 is certified for rugged utility use. It's at home on unimproved airstrips, dirt runways and grass fields, giving it multi-mission capability to take you places that are as exciting as the times you'll spend flying it. Imagine the adventures you can experience with a maximum range of more than 1,000 statute miles. And when business calls, the Bonanza can take you there, too. It's all in a day's work for the world's most capable and best-loved single-engine aircraft.

BONANZA G36 CAN HANDLE IT.



FROM THE MIDDLE OF EVERYTHING TO THE MIDDLE OF NOWHERE.

WITH A 880-POUND (400 KG) MAXIMUM PAYLOAD, THE BONANZA G36 CAN CARRY THE RIGHT COMBINATION OF PASSENGERS AND CARGO TO SUIT ALL SORTS OF MISSIONS. ALL YOU HAVE TO DO IS DECIDE WHERE YOU WANT TO GO. IF IT'S OFF LIMITS TO A BONANZA, YOU MAY HAVE TO HIKE IN.

TRAVEL AT 200+ MPH.



The fastest, most capable Bonanza yet.

Generations of pilots have relied on the Bonanza for the best all-around performance of any light-single aircraft, and now it's better than ever before. The special-edition 300 hp Continental engine melds proven reliability and power with new airflow enhancements to deliver an impressive 202 mph (176 knots) maximum cruise speed, lifting you to an 18,500-foot (5,639 m) service ceiling. The engine's reliability minimizes downtime, while its low fuel-burn rate assures economical operation. Engineering details like connecting rods and pistons balanced to within 2 to 3 grams and a dynamically balanced Hartzell" propeller ensure smoother running and less vibration, for a flying experience that leaves other light-single aircraft behind.

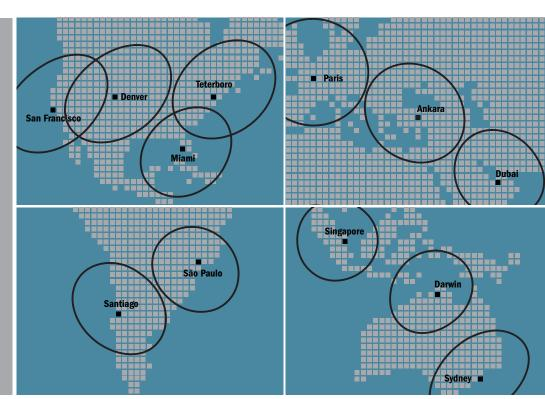
MAKE QUICKER DISCOVERIES.

202 MPH (176 KNOTS) MAXIMUM CRUISE SPEED

300 SHP CONTINENTAL IO-550-B ENGINE

MAXIMUM RANGE GREATER THAN 1,000 STATUTE MILES (928 NM)

AKES OFF IN JUST 1,913 FEET (583 M) ANI LANDS IN JUST 1,450 FEET (442 M)



4 occupants, 85 percent probability winds, VFR reserves, ISA conditions

THEY SAY THAT THE JOURNEY IS HALF THE FUN—AND THE BONANZA IS SO QUICK, IT LEAVES PLENTY OF TIME FOR THE OTHER HALF.

WHAT MAKES THE BONANZA G36 A FAST, FUN AND EXCITING WAY TO GET AROUND? ITS POWERFUL ENGINE AND NEARLY PERFECT CONTROL HARMONY RESULT IN A RESPONSIVE, EASY-TO-FLY AIRCRAFT. AND WITH A RANGE OF MORE THAN 1,000 STATUTE MILES, YOU CAN ENJOY THE FUN EVEN LONGER.

GLASS COCKPIT SAFETY.



GARMIN G1000® AVIONICS WITH SYNTHETIC VISION

GARMIN GFC™700 THREE-AXIS AUTOPILOT/ FLIGHT CONTROL SYSTEM

GARMIN GTS™820 TRAFFIC ADVISORY SYSTEM

DIGITAL AHRS AND AIR DATA

DUAL GPS WAAS WITH LPV APPROACH

TERRAIN AWARENESS WARNING SYSTEM (TAWS-B)

SIRIUS-XM™ WEATHER AND SATELLITE RADIO

GARMIN® 5-YEAR FLITELEVEL™ WARRANTY

BENEFITS THAT ARE CLEARLY VISIBLE.



An advanced flight deck and plenty of windows enhance visibility, inside and out.

By combining advanced Garmin G1000 avionics with a flight deck design proven in millions of flight hours, the Bonanza G36 provides a safe, comfortable, pilot-friendly environment. Synthetic vision allows greater situational awareness and reduces pilot fatigue. Dual LCDs display instrumentation and moving maps. The advanced glass cockpit is convenient and intuitive, with controls and switches arranged for easier operation. The solid wraparound windshield enhances visibility outside, providing a more enjoyable time in the pilot's seat.





137 CUBIC FEET (3.9 CU M) OF CABIN SPACE

10 CUBIC FEET (.28 CU M) OF STOWAGE

SPACE BEHIND THE SEATS

CONFIGURABLE CABIN WITH REMOVABLE

PASSENGER SEATS FOR EXTRA

80 POUNDS (400 KG) OF
MAXIMUM PAYLOAD

/IDE, EASY-TO-USE 45 X 35-INCH (114 X 90 CM) CABIN DOOR

CLUB SEATING WITH FOLDING TABLE

STANDARD AIR CONDITIONING

COMFORT & FLEXIBILITY FOR SIX.



Outside, it's gorgeous and rugged. Inside, it's spacious and luxurious.

The Bonanza offers room for six plus baggage, an unbeatable advantage that lets you carry people and cargo that others can't. Its interior is two feet longer than typical competitors, and features sidewalls that offer more elbowroom, thicker windows and improved noise damping for an even quieter cabin. Business-jet amenities include leather seats with headrests and lumbar supports, cup holders, reading lights and a folding table. Passengers enjoy an air-conditioned interior with separate air outlets and individual Sirius-XM satellite radio controls, creature comforts that make every flight more peaceful and comfortable.

OWNERSHIP IS PARTNERSHIP.

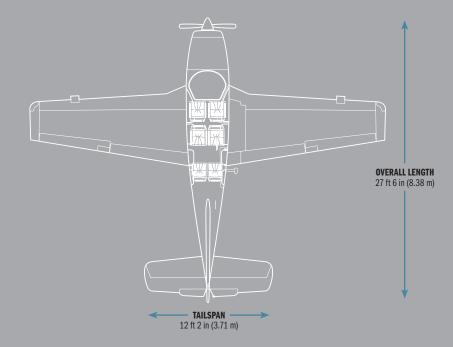


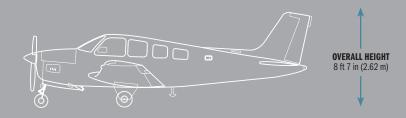
Experience counts, yours and ours. Global Customer Support sets us apart.

Our continuing investment in the Hawker Beechcraft Global Customer Support network—the largest and most accessible network of its kind—is our investment in your satisfaction as a Beechcraft owner. By utilizing the industry's most respected experts, building state-of-the-art facilities and providing mobile response teams to remote destinations, we are delivering on the promise of a rewarding ownership experience. It's about keeping your Bonanza G36—and you—flying whenever it's time to go.

SPECIFICATIONS	Standard	Metri
Seating Configuration		
(Crew + Standard Pax/Max Pax)		
AVIONICS		
Manufacturer	Garmin	
	G1000	
ENGINES		
Manufacturer	Continental	
 Type	IO-550-B	
Power Rating	300 hp	224 k\
DIMENSIONS		
EXTERNAL		
Wingspan		
Max Airplane Length		
Max Tail Height		
INTERNAL (CABIN)		
Length	12 ft 7 in	1 48.8
Width		
Baggage Capacity		
Max Baggage Weight		32 k
WEIGHTS		
Max Ramp Weight	3,663 lb	1,662 k
Max Takeoff Weight		
Max Landing Weight		
Usable Fuel Capacity	444 lb	201 k
Basic Empty Weight		
Max Payload	880 lb	400 k
		470 k
PERFORMANCE		
Max Cruise Speed		326 km/
Range: Max Payload		409 kt
Range: Full Fuel/Available Payload	908 nm	1,682 kt
Range: 4 Occupants	705 nm	1,306 kr
	928 nm	
Max Service Ceiling	18,500 ft	
Takeoff Distance (MTOW)		1 883
Landing Distance (MLW)		442 r

















WE BUILD AIRCRAFT YOU CAN BELIEVE IN.



Hawker Reechcraft

THERE IS A BEECHCRAFT FOR EVERYONE AND EVERY MISSION. EXPLORE OUR ENTIRE PRODUCT LINEUP, VISIT HawkerBeechcraft.com